unicef 🐼 | for every child

Supply Annual Report 2017

ward 210 Pr

Focus: Sustainable Access



Children draw at a temporary classroom in Anguilla after the destruction caused by Hurricane Maria in September 2017

Cover photo

A young girl attends class at the LEC Centre of Ali-Sabieh in Djibouti where more than 240 students are accommodated. The school also provides vocational training aimed at empowering young adolescents

Contents

Contents

Foreword _____ P7

Global Supply Strategies – together, accelerating results for children _____ P8



Responding to a wide variety of humanitarian crises in 2017, UNICEF's total global emergency procurement spend reached \$553.3 million

P27

SUSTAINABLE ACCESS

Empowering youth through supplies	P12
Engaging industry for accessible, quality products	P15
In Focus – Increasing access to ARV drugs in Kazakhstan	P18
In Focus – Optimizing supply chains in Afghanistan	P20
Environmentally sustainable supply	P22

A measles vaccination campaign takes place in District Mandi, Himachal

Pradesh, India

EMERGENCIES

UNICEF on the frontlines	_P27
Combating malnutrition through sustainable supply chains	_P30
In Focus – Yemen: access in a protracted emergency	_P32

Children play with a ball during a recess at a UNICEF-supported primary school at the Bukasi Internally Displaced People's Camp, in Maiduguri, Borno State, Nigeria





UNICEF's commitment to children can only be achieved through partnerships with other humanitarian and development organizations, as well as governments, academia, the private sector and civil society

WORKING TOGETHER

Creating a fit-for-future workforce	P37
Procurement in collaboration	P40
UNICEF Supply partnerships	P42

$\blacktriangleright \triangleright \blacktriangleright$

Narguez, nine years old, raises her hand with other children during an English class at an education centre run by the national NGO Apostoli, in Epirus Region, Afghanistan. Apostoli is a UNICEF partner in the education response for refugees in the country

P46

RESULTS

Procurement overview 2017	P46
UNICEF's major commodity groups	P48
Services	P50
Country of supplier / Region of use	P51
Savings overview 2017	P52

ANNEXES

UNICEF global procurement statistics _____ P54



Foreword

From a logistics platform in Djibouti to children in a health facility in Yemen, from a nutrition manufacturing facility in Madagascar to health centres in Nigeria and from the world's largest humanitarian warehouse in Denmark to a refugee camp in Bangladesh, UNICEF supplies made their way across the globe to reach children in need in 2017.

Supplies included health and hygiene products, water pumps, nutrition products, toys, school equipment and more. These helped children and youth to survive, thrive and become engaged citizens in their societies.

In 2017, UNICEF procured a total of \$3.46 billion in goods and services. Of these, \$553.3 million went to emergencies – representing the largest year on record for humanitarian responses in terms of supply.

Concurrent emergencies presented challenges to which UNICEF adapted and responded with agility. Life-saving vaccines were delivered to Yemen following a 21-day airspace blockade that prevented humanitarian aid shipments. Logistic services were rapidly installed to support an escalating number of Rohingya refugees in Cox's Bazar, Bangladesh. Water, sanitation and health supplies were delivered to simultaneous cholera outbreaks around the world.

In the Horn of Africa, where droughts exacerbated a large-scale nutrition crisis, Ready-to-Use Therapeutic Food saved hundreds of thousands of children affected by malnutrition. By strengthening local manufacturing capacity, nearly half of the supply was sourced from programme countries in the region. This achievement led to efficiencies in transportation, the reduction of carbon emissions and the support of local markets.

This year also saw a major accomplishment in securing affordable pricing for a full schedule of vaccines for children under the age of one. The price for this "basket" of seven vaccines is now under \$18 for low income countries – down from the 2013 price of \$24.46.

Securing affordable prices for other commodities further yielded savings that totalled \$2.051 billion over the past six years. This exceeded the target we set in 2012 by 153 per cent. The funds that are saved, in turn, can be used to buy more essential commodities, as we have seen in Kazakhstan. UNICEF's support in negotiating prices for antiretroviral drugs on behalf of the government contributed to savings that enabled the government to purchase more drugs and dramatically increase coverage for HIV patients.

None of our achievements are possible without collaboration and partnerships. Convening governments, industry and other partners to share knowledge and solutions, as well as engaging end-users, are foundational approaches in our work. This is critical as UNICEF seeks to encourage innovative solutions to meet the needs that are not adequately addressed. This includes products for children transitioning into adolescence – a time that brings a set of unique needs.

By 2030 – the year by which we aim to achieve the Sustainable Development Goals, children born today will be adolescents, in their second decade of life. As we work to ensure that they have the supplies to support their health and well-being, no matter where they reside, we are building a strong foundation for the leaders of tomorrow.

Etleva Kadilli Director, UNICEF Supply Division

Global Supply Strategies - together, accelerating results for children

Definition of

Global Supply Strategies – together, accelerating results for children

Following the journey of RUTF: how will UNICEF's Supply Function deliver agile, sustainable solutions for children?

In 2017. UNICEF launched a new set of supply strategies to address the needs of children amid changing contexts and rising challenges, like climate change, urbanization and modern conflicts. As the strategies launched, nutrition crises distressed countries throughout Africa and the Middle East, and life-saving supplies like Ready-to-Use Therapeutic Food (RUTF) were often the first line of response. Here is how the Global Supply Strategies drive the product to ensure survival for children and allow them to thrive.

To support humanitarian responses, in addition to sustainable programme delivery along the supply chain, UNICEF works with partners locally, regionally and globally. Synergies help improve preparedness and resilience beyond the immediate emergency intervention. This is part of the **Humanitarian** Development Continuum strategy, which envisions a world in which children's lives are not disrupted by crises. An example of preparedness would be the pre-positioning of RUTF in a country prone to nutrition crises, to better manage the sudden onset of a crisis with the least disruption to existing nutrition programmes.

The Supply Chain kicks in

UNICEF works with governments and partners to define the needs of children and identify supplies and programmes to meet those needs. Forecasting demand helps to secure supplies and deliver the right products at the right price and quality.

As part of the **Products & Markets**

strategy, UNICEF works with the nutrition industry to optimize products like RUTF as a quality, cost-effective solution for children affected by severe acute malnutrition. Engagement with industry aims at the long-term competitiveness and sustainability of the market. This means addressing current and future needs, focusing on the availability, affordability, quality and appropriateness of RUTF in global and local markets. Suppliers in local markets are incentivized to provide accessible solutions, contributing to healthy competition and innovation. (Related story on p15.)

Timely delivery of affordable products requires good budgeting and planning, in addition to the strategic use of financing tools. The Financing and

Domestic Resource Mobilization

strategy supports governments to ensure in-country supply availability while reducing supply disruptions or stock-outs. For suppliers in programme countries, facilitating access to working capital or growth financing allows manufacturers to increase their capacity and performance, so that UNICEF can source more locally. This helps to make sure that the cost of RUTF is not a barrier for some developing countries.

The strategy around the Science of Delivery ensures that services and goods are provided to children through the most efficient, sustainable, and resilient delivery modality. It supports the selection of implementing partners through informed choices considering cost, speed, quality and governance, among other factors. When it is more efficient and brings more value. RUTF is sourced and procured closer to the children in need, rather than being shipped between continents, and is delivered through NGOs and private sector partners with distribution networks close to beneficiaries.

Sustainable solutions also rely on Services. To complete the RUTF carton's



Utilisation by end user

Budgeting & planning

programmes, UNICEF uses strategic service contracting that allows outside expertise to enhance the supply chain and achieve efficient programme delivery.

Consistent **Monitoring** throughout the supply chain ensures that RUTF is available in the right quantity at the right time and delivered where children are treated. Early detection of gaps in the supply chain enables governments and partners to take corrective action and mobilize for timely access to supplies. Continued monitoring of the child's condition helps plan follow-up care and the next delivery of supplies.

The ultimate goal is sustainably owned and managed supply chains at the

national level. Through the National Supply Chain System Strengthening strategy, clearly defined needs, set standards, a sufficient pool of suppliers of goods and services and strong supply chain capacity ensure that children can rely on their government's protection and care. This means that when a nutrition crisis hits, a national ecosystem of private, public and nongovernmental partners kicks into action to meet the needs. (Related story on

UNICEF strengthens itself as a partner

page 20.)

Caring individuals and a skilled, agile Supply Community act as links along the global supply chain. UNICEF staff

iourney to the child, and to execute



Warehousing, distribution & re-order

work with others to ensure that the needs of children are met beyond the immediate challenges of a specific supply response. Knowledge-sharing, modernization and continuous improvement are part of **Optimizing UNICEF Supply**. Technology and real-time data support timely delivery and efficient resource utilization that avoids waste.

Within UNICEF, ethical management and transparent governance around the Supply Function are part of Strengthening Organizational **Excellence** to ensure that resources are targeted to the right purpose, and critical supplies can seed longlasting positive impact on the lives of children and their communities.

Dasha, 8 years old, attends class at a UNICEF supported school in Marinka, Donetsk Oblast, Ukraine

300

Sustainable access

.....



тель (для дезінфекця тук



Empowering youth through supplies

The work of UNICEF and its partners helps children to thrive in some of the most challenging situations around the world. This work supports children from early childhood and continues as they transition into their second decade of life.

Given the needs of the fast-growing population of adolescents globally, it is becoming more critical to do more for children in their second decade of life. Over 1.2 billion people are currently aged 10-19, and 60 per cent of them live in lowand lower-middle income countries, often with limited resources and opportunities. Millions of adolescents need protection from threats such as conflict, trafficking, abuse, child marriage and violence at school. More than 200 million are out of school at the secondary education level, where their peers are acquiring skills that are needed in a rapidly changing employment landscape. Girls are more likely to be left behind, as 34 per cent of female vouth are neither in education. employment nor training, compared to 10 per cent of male youth globally.

Programmes that target the needs of adolescents are a smart investment in the sustained well-being of our children and our future citizens. Secondary education, non-formal education and training, girls and empowerment, and

young people on the move and in conflict situations are the four target areas where UNICEF aims to serve youth. As of 2017, how did UNICEF provide uninterrupted access to products and services as children journeyed into adolescence? Here are some highlights of current targeted supply approaches for adolescents, as well as the future pipeline, while regular programmes continue to serve age groups inclusive of vouth transitioning from childhood.



HPV VACCINES FOR ADOLESCENT GIRLS



5.3 million doses procured

Targeted healthcare through Human Papillomavirus (HPV) vaccination protects adolescent girls from cervical cancer. In 2017, UNICEF delivered HPV vaccines to 18 countries.

MATHS & SCIENCE KITS



1,500 kits to reach 94.300 children

Educational materials for students transitioning into secondary school enable continued schooling, including in emergency settings. These two kits include electricity kits, dissecting kits, geometry sets, an abacus and other supplies to support maths and science learning.

ADOLESCENT KIT



1,000 kits to reach 51,950 children

A specially designed kit supports learning ife skills and community engagement while prioritizing psychosocial well-being for adolescents affected by conflict and other crises.

Adolescents attend a class at a school in the village of Hranitne, eastern Ukraine



WHAT IS THE **ADOLESCENT KIT?**

The Adolescent Kit for Expression and Innovation is a package of tools and supplies to engage adolescents aged 10-17 affected by conflict and other crises. It was dispatched for the first time in 2017 to Bangladesh, Iraq, Nigeria, South Sudan and Sri Lanka. The kit, which is designed for 50 adolescents and four facilitators. includes Emotion Cubes that facilitate expression of feelings, especially for physically and visually challenged adolescents. Braille is being explored on a future design as kits continue to be monitored and evaluated to better address the needs of young people.

cards in the Kit help engage adolescents in a range of activities

IN THE PIPELINE

In 2018, an improved Water, Sanitation and Hygiene (WASH) & Dignity Kit will contain a wider variety of Menstrual Hygiene Management (MHM) products, including for adolescent girls. The products (disposable

sanitary pads, reusable menstrual pads with female underwear and multipurpose cloth) will allow more flexibility of choice to girls and women. UNICEF is also scaling up oral Pre-Exposure Prophylaxis (PrEP) to prevent HIV infection among



sexually active adolescents, along with the scale-up of Point-of-Care HIV testing. Our vision is for UNICEF supplies to serve the specific health and educational needs of young people while understanding their changing contexts.

Por Preuk Primary School

children in the Chhuk District,

Kampot Province, Cambodia

Engaging industry for accessible, quality products

Engaging with governments, industry and end-users is critical to identifying needs, driving research and development, and supporting scale-up. For every child to access essential products, and for suppliers to access markets, UNICEF works with manufacturers and partners to:

- incentivize industry to develop product solutions that meet the needs of children
- achieve prices that allow equitable access to governments and partners
- drive healthy competition through fairness and transparency in markets
- ensure the availability of quality products to those in need

SUSTAINABLE ACCESS 15



A health worker fills a syringe with a dose of tetanus vaccine in the village of Buaw in Koch County, South Sudan

In 2017, UNICEF

hosted seven global consultations and forums in market sectors that serve children, including vaccines, safe injection equipment, nutrition and education kits. **Dialogues** with companies and industry associations help UNICEF share the needs of children and families worldwide, understand market trends and drive research and development.

Improving nutrition products and efficiency in the supply chain

In nutrition markets, where norms and regulations vary globally, the biennial inter-agency meeting on nutrition hosted by UNICEF in 2017 focused on improving the harmonization of food product specifications, safety and quality between UN agencies and NGOs like Médecins Sans Frontières (MSF) that lead nutrition interventions.

UNICEF also engaged with manufacturers at a nutrition supplier meeting hosted at its Supply headquarters, exchanging information on supply chains for specialized nutrition

products. This contributed to a better understanding of manufacturers' challenges, and to UNICEF's work to improve nutrition interventions that work for both the supply side and the demand side, to the benefit of children. At the same time, information from UNICEF and other buyers contributed to suppliers' ability to make better-informed decisions on production and investment, and to operate more efficiently. These efficiencies can contribute to more affordable prices and improved availability, and to further investment in developing innovative products.

Sustainable markets for vaccine **buyers and suppliers**

As one of the largest buyers of vaccines globally, for many years UNICEF has used consultations with industry, partners and governments to lead procurement approaches that ensure supply is sustainable and efficient in meeting

demand. This has helped to avoid vaccine shortages or over-supply through planning and sharing market information, as well as driving healthy competition among suppliers - making vaccines more affordable for lower-income countries.



Pentavalent vials are being washed and sterilized before being filled with vaccine. The pentavalent vaccine is a single vaccine that protects against five major childhood diseases: hepatitis B, Haemophilus influenzae type b, diphtheria, tetanus and pertussis

This year, UNICEF Supply Division led a Vaccine Industry Consultation (VIC) with a one-day overlap with its largest Vaccine Procurement Practitioners Exchange Forum (VPPEF) to date, where government procurement agencies from 22 countries converged to share best practices in immunization programme management. Participants discussed the challenges of accessing affordable and quality-assured vaccines in light of funding problems and other barriers. The overlapping events allowed government agencies at the VPPEF to interact with vaccine manufacturers attending the VICs, and participants highly appreciated the opportunity to build better understanding between manufacturers and buyers.

UNICEF is building upon these experiences to engage with suppliers and partners in other market sectors, such as education, water and sanitation.

Product innovation **Driving scale-up** for access

To reach every child with products that are fit-for-purpose, UNICEF drove product innovation projects across programme and emergency areas, including education, sanitation and medical technologies. Among others, here are three highlights from the year, at varying stages to scale.

Reaching children with improved learning environments

UNICEF is involved in furnishing schools for communities in need, particularly in Africa and Asia. To improve the quality of learning environments, as well as to facilitate the procurement of locally produced furniture from local materials. design specifications and procurement guidelines were developed - as part of a project streamlining school furniture procurement to reach more children. In late 2017, a field trial in Rwanda was initiated to validate whether local manufacturers could produce furniture of sufficient quality, and to evaluate the furniture's contribution to improving school environments for children.

Incentivizing R&D for Zika diagnostics

In 2016, a \$10 million advance purchase commitment (AMC) with support from USAID was designed to incentivize manufacturers to develop a solution that was not available on the market for diagnosing Zika at the point of care (POC). In 2017, UNICEF launched its first Request for Proposal (RFP) for a POC diagnostic tool for the Zika virus. As a result, two Long-Term-Arrangements (LTAs) were signed for procurement of qualified products



through 2019. Based on specifications for usability in low-resource clinical settings, the tool will provide accessible diagnostics to help initiate appropriate care for patients.

Recognizing a gap in access to life-saving oxygen therapy

An estimated 120.000 children die every year due to a lack of oxygen therapy. In 2017, the World Health Organization (WHO) included oxygen in its Model List of Essential Medicines, recognizing that oxygen therapy systems can help avoid fatalities from common respiratory conditions like pneumonia. Thanks to a grant from the Bill & Melinda Gates Foundation, UNICEF is working with WHO to increase access to life-saving oxygen therapy in low-resource contexts – where solutions are not reaching severely ill children because of procurement, distribution and equipment utilization challenges.

To bring oxygen therapy to scale, UNICEF is working on better

understanding local country contexts and user profiles for health facilities. This will lay the foundation for the effective adoption of appropriate oxygen products at the country level. based on updated specifications, procurement guidelines and a decision-assisting tool for planning and budgeting, and the eventual availability of products on LTAs.

Targeting sanitation needs of underserved users

Accessible latrine slabs protect the dignity of small children, the elderly, and persons with disabilities. UNICEF issued an RFP for such slabs in 2017, communicating broad product requirements to potential suppliers. Five proposals and four samples were received, of which two qualified for field trials planned for 2018. Feedback from end-users is critical in developing prototype designs with manufacturers. to ensure that defined disability needs are addressed and products are ready for scale-up.

Visit: www.unicef.org/innovation

Increasing access to ARV drugs in Kazakhstan

Bridging supply gaps through UNICEF procurement services

The HIV epidemic is rapidly gaining strength in eastern Europe and central Asia, with a 57 per cent increase in annual new HIV infections between 2010 and 2015. Approximately 1.5 million people are living with HIV in the region, of whom only 19 per cent have achieved the viral suppression necessary to prevent transmission. While antiretroviral (ARV) drugs are available, the gap between demand and supply is wide.

Middle-income countries such as Kazakhstan often face hurdles in stretching finite domestic budgets for the procurement of lifesaving supplies such as ARVs. Due to their income status, middle-income countries can end up paying high prices for pharmaceutical products, especially those that are patent-protected. The necessity for expanding government fiscal space has become increasingly urgent where the risk of supply disruption escalates with the exit of traditional development assistance.

In 2017, Kazakhstan achieved a dramatic increase in ARV coverage for HIV-affected adults and adolescents. This meant more patients could be registered to receive drugs. The increase in coverage (from 6,000 to 13,000 patients) was partly a consequence of two years of work with UNICEF to secure more affordable prices from suppliers specifically for Kazakhstan. Based on an international trade agreement that grants flexibilities to developing countries to allow access to drugs protected by intellectual property rights, UNICEF advocated for accessible prices.

In 2016, the patent-holding supplier for Kazakhstan agreed on a waiver for UNICEF to buy generic ARV drugs on behalf of the country. In 2017, this contributed to almost \$13 million in savings compared to the previously approved price ceiling. These savings allowed the government to procure more strengthen national healthcare supplies, and ARV coverage increased from 50 per cent to 90 per cent.



UNICEF provides procurement services support with the aim of improving sustainable access to essential supplies such as ARV drugs

Sustainable access through scale and transparency

The work to improve access extends beyond a transactional supply relationship. Health ministries have recognized the need to systems, particularly around HIVrelated services, and UNICEF can

be a vital partner in this context. The Government of Kazakhstan participated in public exchange forums and workshops hosted by UNICEF in recent years, and voiced challenges not only in access to high-quality, affordable pharmaceuticals, but also in supply chain management. These events provided the opportunity to share experiences and learn from other countries in the region where fragmented procurement systems are being strengthened through scale and transparency with UNICEF support, with the objective of transitioning to government self-procurement. Consequently, Kazakhstan engaged UNICEF procurement services in 2016 for the purchase of ARVs.

Government agencies and suppliers rely on the credible and transparent status of UNICEF, as well as its technical capacity and market knowledge, to balance demand and supply in markets that provide life-saving supplies. UNICEF procurement services can enable governments to scale up access to essential products in a cost-effective manner, particularly when there are challenges in achieving economies of scale or building procurement capacity. Whether this is through price negotiations with suppliers, special procurement arrangements or equipping governments with knowledge on forecasting and planning for timely procurement, the solutions vary by context.

Ultimately, the focus is on sustainability and government ownership as the means to achieve its goals. In Kazakhstan's case, UNICEF procurement services helped improve equitable access to critical ARV supplies during a public health challenge. The coming years may see an opportunity to further increase government fiscal space, address anticipated supply financing challenges and optimize national healthcare delivery.



Tajikistan. The HIV epidemic is rapidly gaining strength in eastern Europe and central Asia. Increased ARV coverage will contribute to healthy communities, allowing children to thrive

> 2015 (pre-UNICEF engagement)

Procurement

Procurement volume

Savings

Coverage for patients

spend



Figures were self-reported by the Government of Kazakhstan in Kazakhstani Tenge (KZT) and converted to US Dollars based on the exchange rate of 1USD = 327.5 KZT. Savings were calculated based on the government's previously approved price ceiling

Optimizing supply chains in Afghanistan

Data is used as evidence to inform buying decisions as UNICEF works with governments to strengthen national supply chains for health and nutrition programmes


Decades of conflict and insecurity have created a semi-permanent state of emergency in Afghanistan. This can create an environment in which governments and partners worldwide have historically focused on managing the immediate situation at hand: securing funds to procure emergency supplies, setting up temporary arrangements to store and distribute products, and then moving on to the next emergency. If there is stock today, then the situation is under control. But what happens tomorrow?

UNICEF has been working with Afghanistan's Ministry of Public Health and partners on Health Systems Strengthening (HSS), an approach that enables countries to transition from an emergency context to a longer-term development context for improving health outcomes. Part of the approach

focuses on building stronger, more resilient national procurement and supply chain management through better data collection and analysis. Data is used as evidence to inform decision-making, so that managers can proactively monitor vaccines and nutrition goods within supply chains.



A child's arm is measured to help identify malnutrition, using a Mid-Upper Arm Circumference Measuring Tape, in the Central Highlands region of Afghanistan. A strong supply chain starts with identification of needs, which helps make informed decisions and improve forecasting of demand for nutrition supplies



2017 PROCUREMENT FIGURES FOR AFGHANISTAN

(1) 130.7m doses of vaccines **119,500** cartons of RUTF

VIVA FOR VACCINE SUPPLY MANAGEMENT Afghanistan was the first country to adopt the Visibility for Vaccines (ViVa) online tool at the regional government level in late 2017, following its successful application at the national level. ViVa uses data from country stock inputs and UNICEF to track vaccine supply and forecast demand by monitoring potential stockouts or overstocking. The Government of Afghanistan trained supply managers to enable stock monitoring and decision-making at lower levels, contributing to data-based improvements in vaccine supply management closer to the communities being served.

Common challenges in supply chain management include supply leakage and waste, poor forecasting and stock-outs, leading to inefficient use of government budgets. UNICEF has been working with Afghanistan's Public Nutrition Department (PND) on initiatives to address such challenges.

Following the introduction of a tool that enabled the PND to more accurately quantify needs, the Department estimated that data-driven supply chain management contributed to \$4.8 million in savings in 2017 by avoiding oversupply of Ready-to-Use Therapeutic Food (RUTF). It was found that during 2015 and 2016,

an estimated 30 to 40 per cent of the RUTF procured was not fully traceable to end-users. To identify sources of poor reporting, leakage and wastage, the PND recognized the need for strong end-user monitoring practices and a rigorous forecasting process to identify needs. An end-user tool was implemented in 16 provinces to verify that RUTF is reaching children. The tool includes new standard operating procedures, developed jointly by the Government and UNICEF.

For the longer term, RUTF is being added to the list of commodities that are procured as part of regular community health services, ensuring

SUSTAINABLE ACCESS 21

Malika, 12 months old, receives treatment for undernutrition at a UNICEF-supported hospital. UNICEF has been working on improving nutrition supply chains with the Public Nutrition Department of Afghanistan. The country has one of the world's highest rates of stunting in children under five

that the supply is not reliant on emergency appeals for funding. RUTF will be procured through a national programme starting in 2018. This will be a key component in strengthening Afghanistan's health systems and helping to build more resilient supply chains equipping the country to not only tackle today's emergencies, but also manage tomorrow's routine health matters.

UNICEF continues to work with national governments and partners to help countries identify opportunities to strengthen supply chain systems as part of HSS, with the aim of ensuring sustainable access to products and services for children.

Environmentally sustainable supply

Our impact on the environment will have consequences for the children we serve and the planet they will inherit. UNICEF is improving the efficiency of transport for global supply operations, lowering carbon emissions and reducing harmful waste from supplies

More sustainable supply can be achieved in collaboration with suppliers and service providers. Since July 2017, new Long-Term-Arrangements (LTAs) with freight forwarders include clauses for reporting on CO2 emissions, and company policies and certifications related to environmental and sustainability issues. Consideration of the environment and sustainable supply are becoming standard practice. Here are some highlights from the year.

Reducing waste from Safe Injection Equipment

UNICEF procures safe injection equipment (SIE) for immunization programmes on behalf of 80 countries annually, amounting to approximately 50.000 cubic metres of equipment to be transported. In 2017, a new solicitation excercise for SIE also evaluated suppliers' bids based on environmental considerations. Seven suppliers were awarded LTAs based on reducing waste and transport volumes, among other criteria.

Additionally, by bundling products from the same suppliers, the number of shipments was reduced by 11 per cent in the 2013-2017 period while the quantities increased by 12 per cent. All told, UNICEF's new way of procuring SIE is expected to achieve an estimated 12 per cent reduction of contaminated waste from injection devices and a 6 per cent reduction in transport volumes compared to previous years.

PROCUREMENT ACHIEVEMENTS FOR SAFE INJECTION EQUIPMENT reduction of shipments in the 2013-2017 period projected reduction of contaminated waste 12%

projected reduction in transport volumes



Protecting the future of our planet for generations to sustainable suppl





Bio-compostable bags in health and education kits

As part of our ongoing efforts to 'green' procurement, plastic bags in UNICEF supplies are being replaced with a biocompostable option, reducing harmful waste. These bags become part of the soil or the water when discarded. without leaving plastic microparticles. While the product cost may be higher for bio-compostable bags, the overall cost of environmental damage led to the decision to use the biocompostable option.

In 2017, approximately 20 million bio-compostable bags were included in health or education kits sent to Burundi, the Democratic Republic of the Congo (DRC), Nigeria and Sierra Leone. In DRC, patients in health clinics are carrying medicines home in bags made of corn husk that are 100 per cent bio-compostable. In Burundi, children received their school materials in biocompostable bags as part of a Back to School campaign in 2017



A Rohingya child draws at a child-friendly space in Balukhali refugee camp in Cox's Bazar, Bangladesh

Emergencies



UNICEF on the frontlines

2017 saw a wide variety of humanitarian crises to which UNICEF responded. Spanning 61 countries, the emergency supply response amounted to a global procurement spend of \$553.3 million

LARGEST EMERGENCY SUPPLY CATEGORIES **BY PROCUREMENT VALUE (\$ MILLIONS)**

122.4 Nutrition



90.3 Water and sanitation

27.6 Pharmaceuticals

Clothing & footwear



UNICEF staff offload temporary school tents for children affected by Hurricane Maria at the port of Roseau, capital of Dominica



Life-saving medical, nutrition, shelter, and water and sanitation supplies served children and families in urgent need of assistance amid complex crises. Violent conflict and droughts continued to threaten lives and displace millions across borders in Africa and the Middle East. In addition to ongoing protracted emergencies, new challenges from the Rohingya refugee crisis in south Asia and a series of destructive hurricanes in the Caribbean tested UNICEF's preparedness and its ability ro respond.

UNICEF mounted an extensive nutrition emergency response globally, as malnutrition threatened survival for millions in Bangladesh, Ethiopia, Kenya, the Lake Chad region, Nigeria, the Sahel region, Somalia, South Sudan and Yemen. The crises were linked to environmental events like droughts, as well as political events that posed geographical and resource barriers due to conflict. These factors exacerbated the crises and aggravated conditions for the most vulnerable, especially children and women.

28 EMERGENCIES

UNICEF Supply Annual Report 2017

THIS MAP PROVIDES **AN OVERVIEW OF** THE HIGHEST-LEVEL **EMERGENCIES THAT CALLED FOR UNICEF-**WIDE MOBILIZATION

CARIBBEAN REGION

In September, Hurricanes Irma, Jose and Maria battered Caribbean islands including Anguilla, Antigua & Barbuda, Barbados, British Virgin Islands, Cuba, Dominica, Haiti, Turks and Caicos, and the US Virgin Islands. The scattered geography of the islands presented logistical challenges for efficient coordination of supply shipments, customs clearance, temporary warehousing and distribution to those in need. More than 1.4 million people needed emergency assistance, and over a guarter of them were children. UNICEF responded with water & sanitation, education and shelter supplies.

\$3.8 million

Total procurement

\$2.1 million local

\$1.7 million international

displace children and their families amid violence and instability. Nearly one in four Central Africans is displaced, with 600.000 displaced internally and 538,000 living as refugees in neighbouring countries. In this protracted crisis, some of the most important supplies sent by UNICEF in 2017 included vaccines, shelter and field equipment and nutrition

\$7.6 million Total procurement **\$6.1 million** international \$1.5 million local

NIGERIA & THE LAKE CHAD BASIN

Ongoing conflict in the Lake Chad basin affected more than 17 million people in Cameroon, Chad, the Niger and Nigeria, exacerbating the situation of displaced children and families. In northern Nigeria, where violence and conflict-related displacement also continued, an estimated 400,000 children were suffering from severe acute malnutrition, UNICEF responded with vaccines, nutrition supplies and medical kits.



SYRIA & SURROUNDING REGION

Seven years of conflict in the Syrian Arab Republic have driven more than 5 million people, half of whom are children, into neighbouring countries Egypt, Irag, Jordan, Lebanon and Turkey. An additional 6 million people are internally displaced. UNICEF continued to send vaccines, education supplies, and clothing and footwear, among other supplies.

> \$115 million Total procurement \$44.9 million international \$70 1 million local

CENTRAL AFRICAN REPUBLIC

Since 2012, the humanitarian crisis in the Central African Republic has continued to supplies.

THE DEMOCRATIC **REPUBLIC OF THE** CONGO

A surge of violent conflict in 2017 displaced more than 1.7 million people from their homes, disrupting access to basic sanitation, health and education. A cholera outbreak further complicated the crisis and over 2 million children suffered from severe acute malnutrition. UNICEF responded with water & sanitation, nutrition and transport supplies.

> \$3.7 million Total procurement \$1.1 million international \$2.6 million local

IRAO

Armed violence in Irag contributed to ongoing demand for humanitarian assistance, including access to safe water and sanitation facilities, and protection and schooling for displaced children, as well as psychosocial support and vaccinations for those returning to formerly besieged areas. Nearly 335,000 internally displaced school-aged children were out of school. UNICEF responded with water & sanitation, clothing and education supplies.

> \$34.7 million Total procurement \$4.9 million international \$29.8 million local

ETHIOPIA, KENYA. SOMALIA

Droughts in the Horn of Africa, in addition to conflict in Somalia, left 9.7 million people in need of humanitarian assistance. This heightened the risk of disease outbreaks, and some 700,000 children were severely malnourished. An increasingly local approach to sourcing nutrition supplies improved UNICEF's efficient and sustainable response in the region. (See full story on page 30.)

\$96.1 million

SOUTH SUDAN

Four years into the conflict, more

affected by famine, disease, forced

lack of access to schooling. Vaccines

were the biggest supply component

recruitment by armed groups and

to protect children from disease,

sanitation supplies.

in addition to nutrition and water &

\$37.3 million

Total procurement

\$25 million international

\$12.3 million local

than 4 million children were

Total procurement

\$25.7 million local

\$70.4 million international

YEMEN

Three years into the protracted conflict and humanitarian crisis, nearly the entire population of Yemen - 22 million people - was affected by famine and a crumbling health system. More than 11 million children required urgent assistance. In response to large-scale outbreaks of cholera, UNICEF sent WASH supplies including water purification tablets to improve access to safe water. (See full story on age 32.)



BANGLADESH

The large-scale displacement of Undocumented Myanmar Nationals fleeing violence in Myanmar left 720,000 children in need of humanitarian assistance. As the Rohingva refugee crisis escalated in August, UNICEF responded with essential commodities arriving by air charter, alongside other UN agencies and partners setting up camps in Cox's Bazar, Bangladesh. Vaccines, water & sanitation, nutrition and education supplies comprised the bulk of UNICEF's supply response.



\$8 million Total procurement \$6.4 million international \$1.6 million local

\$115.7 million Total procurement \$84.3 million international \$314 million local

Tasneem, 3 years old, receives a vitamin A supplement from a health worker in Helwanieh neighbourhood in the eastern part of Aleppo, Syrian Arab Republic

Combating

malnutrition

supply chains

social sustainability of its supply chains

through sustainable

An increasingly local approach to sourcing and delivering

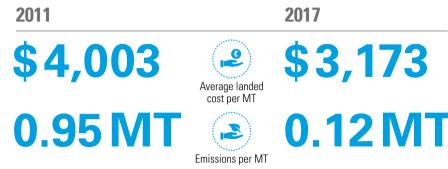
in need amid nutrition crises. By avoiding international air

Ready-to-Use Therapeutic Food facilitated access to children

charters, UNICEF improved the economic, environmental and

EMERGENCY PROCUREMENT OF RUTF – DRY SEASON IN THE HORN OF AFRICA

Sourcing RUTF from suppliers in the region contributed to economically and environmentally sustainable outcomes.



In the Horn of Africa, for example, where UNICEF delivered 23 per cent of its global RUTF supply, an efficient regional supply chain strengthened local preparedness and access in Ethiopia, Kenya and Somalia

Comparing the region's peak demand periods during the dry seasons in 2011 and 2017, when the procurement volume was similar, the sustainability improved markedly.

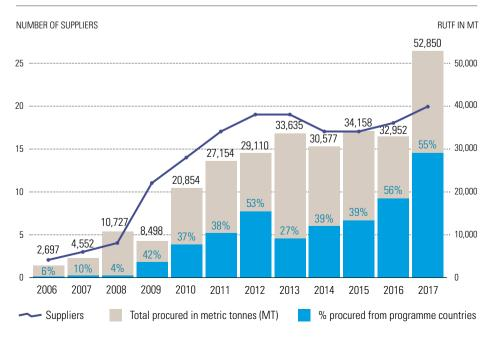
In 2011, the entire regional supply response required international freight, as there were no prequalified RUTF suppliers nearby. By contrast, in 2017, 48 per cent of the regional supply in the Horn of Africa was sourced from programme countries.

UNICEF could respond with regional and local capacity despite the scale of the crisis. Avoiding international air

Ready-to-Use Therapeutic Food (RUTF) is a life-saving product that was a critical part of UNICEF's nutrition response worldwide in 2017. Through years of work implementing a strategy to develop local RUTF markets, UNICEF's supplier base grew from a single supplier in 2000-2006 to nearly 20 manufacturers in 2017. 17 of which are located in programme countries where UNICEF is active. This expansion led to 55 per cent of UNICEF-procured RUTF in 2017 being manufactured by suppliers in programme countries, closer to the demand. The aim was to facilitate access to supply in countries using RUTF while meeting increasing demand for locally produced nutrition products. This has improved overall supply chain efficiency, through reduced delivery lead times, costs and carbon emissions from transport, while supporting local economies.

GLOBAL RUTF PROCUREMENT (2006–2017)

UNICEF is increasingly sourcing supplies locally in programme countries



Gemechu Teteche, two years old, feeds on RUTF at a weekly Outpatient Therapeutic Feeding Programme in Ethiopia. Of UNICEF's global procurement of RUTF in 2017, 23 per cent was delivered to the Horn of Africa

> 883,000 cartons of RUTF procured for HoA in 2017

One carton contains 150 sachets of the micronutrient-enhanced paste – approximately one full course of RUTF treatment for one child

charters contributed to a 78 per cent reduction in transport cost per metric tonne of RUTF, as supply lines relied more on sea and road freight. This also resulted in an 89 per cent reduction in total carbon emissions.

Local sourcing also strengthened local markets. Between two suppliers in Ethiopia and Kenya, RUTF production capacity increased by 125 per cent compared to 2011, and the number of employees increased from 276 to 487 in six years. The social and economic impact of relying on local production opens opportunities to consider a wider vision for sustainability in emergency responses. Ongoing work to grow local capacity while responding to humanitarian crises further strengthens long-term development for communities.

Bevond the need to deliver lifesaving supplies, the response in the Horn of Africa shows the additional responsibility and impact UNICEF and partners can have on communities and the environment along the supply chain. even during emergencies.



Yemen: access in a protracted emergency

Yemen: access in a protracted emergency


As the conflict in Yemen entered its third vear, the violence continued to take the lives of many children and disrupt the lives of others. Blockades of ports prevented commercial and humanitarian supplies from reaching families, and a lack of basic services further threatened lives where disease and death could have been avoided.

In 2017, there were 2,237 deaths associated with cholera, and 38 deaths associated with diphtheria. 385.000 severe acute malnutrition cases were reported out of 2.4 million children screened.

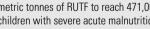
In a complex humanitarian emergency where each month seemed to add new strains on all sides. UNICEF continued to respond to cholera and diphtheria outbreaks and the threat of famine, among other needs.

A challenged health system and disruption of other services, in addition to price inflation, acted as further barriers to survival and schooling for children. The UNICEF procurement spend in Yemen was the largest among all humanitarian crises in 2017, and the organization will continue to implement a large supply plan in 2018. The unrelenting scale of the needs underscores the importance of preparedness and durable solutions.

KEY SUPPLIES FOR YEMEN 2017









UNICEF helps provide chlorinated drinking water in Sana'a, Yemen



OVERCOMING BARRIERS TO REACH THOSE IN NEED

UNICEF continued using a logistics platform in Djibouti for strategic access to Yemen as the conflict compromised supply routes, and local boats helped to shuttle supplies across the water to Yemen. Resource mobilization, prepositioning and timely collaboration with partners helped to overcome barriers to reach those in need.

Amid the cholera outbreak, access to safe water was critical to counter its rapid spread. The need for water purification tablets and jerry cans escalated, and the high demand meant that UNICEF's suppliers devoted over half of their production capacity to Yemen alone. The 960.7 million water purification tablets procured for Yemen in 2017 provided the capacity to treat 23.6 billion litres of water. 1,817 Acute Watery Diarrhoea kits, a new kit specifically targeting cholera launched in 2017, were packed and shipped from the UNICEF Supply Warehouse in Copenhagen and delivered in staggered shipments through Djibouti. These were critical supply interventions to address gaps in access to health

services, water and sanitation, and to prevent the spread of disease.

UNICEF also delivered medical and nutrition supplies for children affected by malnutrition. Robust programmes with pre-positioning allowed an efficient response from regional locations, reducing freight and environmental costs. As the supply chain in Yemen became more precarious, UNICEF gradually built up buffer stocks for life-saving commodities.

Over 30 million doses of vaccines were flown in during intermittent lifts on blockades, as UNICEF offices in the region supported time- and temperature-sensitive stock management and planning. This allowed for agile delivery of polio, rotavirus, pneumococcal and pentavalent vaccines, among others, to prevent further disease outbreaks. The World Bank's commitment to health systems strengthening in Yemen was fundamental to UNICEF's supply operation in the country, as the urgent demand for supplies accelerated.

EMERGENCIES 33

Internally displaced persons collect water from a UNICEF water tank as a sandstorm approaches in Abs Internally Displaced Persons' settlement, Hajjah Governorate, Yemen. Water is heavily rationed and is only available during one-hour windows, three times a day

EMERGENCY CASH TRANSFER PROJECT **EMPOWERS INDIVIDUALS WITH CHOICES**

UNICEF launched a \$200 million cash transfer project financed by the World Bank, with over 1.5 million eads of households identified through Yemen's Social Welfare Fund and impacting over nine million people in their households. Cash transfer projects can empower beneficiaries to make buying decisions based on their own assessment of needs. Cash transfer also saves on the transport, logistics and environmental costs of regular UNICEF supply dispatches.

In the first payment cycle, between August and November, 1.33 million households received cash transfers, impacting 8.66 million people.

A post-distribution monitoring survey indicated that the cash transfers reached children. Some 85 per cent of surveyed households included at least one child under the age of 18, and in 52 per cent of those homes, at least one child was under 5 years of age. Two out of every five homes also included pregnant or lactating women.

The cash was primarily used for food and medicine, according to the survey findings. Nine out of every 10 survey respondents bought food, while one in two bought medicines and one in four used the cash to pay debts. The survey showed that beneficiaries used the cash quickly to alleviate immediate needs.

The project also benefited the local economy, as 94 per cent of the survey respondents purchased their items in the local market. The other 6 per cent could not find the fuel, food or medicine they needed locally and had to buy them in nearby districts.

Proud father Koffi Morofie holds his youngest child, Anaste, who is 7 months old. The father and son live in the village of Teko, in central Côte d'Ivoire

Working together

Creating a fit-for-future workforce

Meeting the needs of children across the world requires a highly responsive, globally agile and connected workforce. **UNICEF's Supply Community is made** up of a diverse team of individuals with a strong sense of professional belonging and commitment

Representing 136 nationalities, the Supply Community serves children and their families across 97 countries. helping to fill gaps in supply and services, as well as responding to crisis situations.

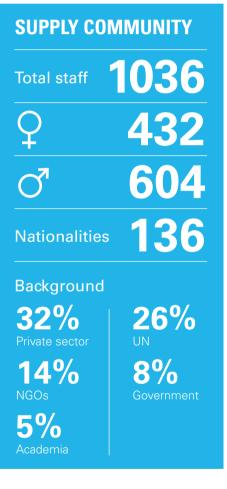
We recruit from a broad range of professions. Many colleagues join the Supply Community from the private sector, NGOs, government, academia and other parts of UNICEF and the broader UN system.

Sajad, 10 years old, holds a UNICEF school bag during a distribution of school supplies to children in five schools in the Al-Amiriyah District, Baghdad, Iraq



A Rohingya girl stands outside her family's shelter in the Balukhali makeshift settlement for Rohingya refugees in Ukhiya, a sub-district of Cox's Bazar, Banglades





UNICEF aims to create a workforce that is fit for the future by hiring the right numbers of supply professionals with the right profiles. We promote a culture of continuous learning, knowledge exchange and career development. To achieve these objectives, We maintain an agile workforce through deployments, learning and development assignments, and staff rotation.

UNICEF'S SUPPLY COMMUNITY – ACCELERATING RESULTS FOR CHILDREN

An agile Supply Community helps cover fluctuations in staffing needs in different locations around the world. UNICEF deploys staff to cover temporary requirements for emergency response, provide technical assistance and fill short-term gaps in capacity. Deployments and stretch assignments are excellent learning opportunities for staff, exposing them to different roles and contexts. Knowledge exchange is further supported while creating a sense of professional belonging as the global community builds lasting networks and collaboration between individuals and offices.



Diani Zadi SUPPLY CHAIN SPECIALIST



Ambreen Nawaz SUPPLY AND LOGISTICS OFFICER, PAKISTAN

Ambreen was deployed to Dominica in November 2017 as part of a surge in logistics personnel deployment to the devastated eastern Caribbean region

"Putting theory into practice during my time in Dominica was very rewarding. Even though it was my first deployment, I was able to work independently to support logistics and supply matters. The enriching experience gave me more confidence and helped lead to my recent promotion to National Officer at UNICEF Pakistan."

Djani was deployed to the eastern **Caribbean islands in September 2017** where he coordinated the distribution of life-saving supplies to families affected by Hurricanes Irma, Jose and Maria

"I learned first-hand of the vulnerabilities of the Caribbean region to natural disasters and the complexities of coordinating the supply response for a multicountry disaster on separate islands. This involved rapidly leveraging existing partnerships to mobilize staff and get supplies to the affected populations, ensuring children were a priority. As the UNICEF logistics coordinator for the emergency operations, I felt I had no room for failure."



Mohamed Soidik Allan Gundersen & **Godfred Williams** WAREHOUSE ASSISTANTS.

Mohamed, Allan and Godfred were deployed to Cox's Bazar, Bangladesh, to support the Rohingya refugee crisis

These were the first UNICEF colleagues to be trained on how to use the UNICEF mInventory mobile application which allows goods to be scanned directly as they are received, enabling ontime registration of goods receipt and accurate inventory value. During their deployment, the team also trained local UNICEF staff to erect tents which accommodated Rohingya school children and allowed them to continue learning despite their displacement. "It is important to know you are making a difference. Seeing a child's eyes light up as they enter the school tents aives the supplies we work with invaluable meaning," said Allan.





Papa Allassane Diabate SENIOR WAREHOUSE ASSOCIATE,

Papa was deployed to Cox's Bazar, Bangladesh, for two months to support the Rohingva refugee crisis

"Visiting refugees in the camps made me highly conscious of their situation and pushed me to work harder in my role as warehouse manager." During his deployment, Papa received a one week training on using the UNICEF mInventory mobile application from his Supply Community colleagues Mohamed, Allan and Godfred from Supply Division, Copenhagen. Upon his return to Mali, Papa successfully transferred this newly acquired knowledge to his team members and a pilot of the application was launched for their warehouse operations.



Musonda Kasonde SUPPLY CHAIN SPECIALIST,

Musonda was deployed on a threemonth stretch assignment as the Chief of Procurement and Supply for UNICEF Sierra Leone



"I had familiarized myself with construction contracting in a local emergency context, but the large scope and the time pressure of the project urged me to mobilize all my resources to make it successful." Stretch assignments contribute to creating a sense of professional belonging, strengthening both individual and team performance. The UNICEF Kyrgyzstan Country Office has a small supply function, this experience was a rewarding opportunity to share ideas and knowledge with a team of great supply professionals in the UNICEF Ukraine Country Office."

This career development stretch assignment entailed managing all supply operations including overseeing the procurement of all essential health commodities. "Performing this role helped validate my strengths and highlight possible areas for development. My career prospects have been strengthened and I now have the confidence and motivation to take on a senior role of this kind". Musonda gained direct insight into the constraints and pressures faced by Country Offices, a lesson she now applies in her role in the Supply Chain Strengthening team at Supply Division in Copenhagen, "I have a broader understanding of specific country contexts and issues before engaging with countries in global initiatives".

Safe Injection Equipment

UNICEF worked with WHO and

Gavi to achieve more transport-

waste by bundling products from

efficient solutions and reduce

the same suppliers.

Sustainable

procurement

and waste management

Procurement in collaboration

To reach every child with timely, quality supplies and services, UNICEF collaborates with partners for more efficient and cost-effective solutions. better value for money and long-term sustainability

UNICEF engages with partners to identify and communicate needs, ensuring that the right supplies are developed and procured. Working together to design processes and set specifications ensures that products are fit-for-purpose and procurement activities are undertaken in the most efficient way. Procurement in collaboration leads to efficiencies, economies of scale and sharing of technical expertise. The graphic gives some examples of collaboration in 2017.

Promoting the strategic importance of procurement and supply chain management

As a member of the UN High Level Committee on Management - Procurement Network, UNICEF contributes to efficiency and effectiveness through collaboration, simplification and professionalization. In 2017, UNICEF also participated in the revision of the UN Procurement Practitioner's Handbook, which provides guidance in best procurement practices, processes and procedures.

HIV Point-of-Care (PoC) diagnostics With UNITAID, EGPAF, CHAI and other partners. consultations with suppliers helped communicate the need for HIV PoC diagnostics and coordinate

programmatic and procurement activities. Collaborations also helped increase access to PoC diagnostics in sub-Saharan Africa.

Long-Lasting Insecticidal Nets (LLIN) An industry consultation was co-hosted with The Global Fund and the President's Malaria Initiative to update the industry on the organizations' tender plans, technical issues and product standards.

In-Vitro Diagnostics (IVD) for ZIKA UNICEF works with USAID, WHO and PAHO to develop product specifications and engage industry in the manufacturing of new rapid, low-cost and sensitive diagnostics that allow the simultaneous detection of ZIKA and related flaviviruses such as dengue, yellow fever and chikungunya.

Real-time E.coli testing UNICEF issued a Target Product Profile in collaboration with WHO to communicate the broad requirements for an ideal product, engaging industry and academia in the development of innovative E.coli detection solutions.

Vaccines

UNICEF works with WHO, Gavi, PAHO, GPEI, MRI, countries and donors, among others, to enhance routine immunization and coordinate vaccination campaigns, forecast demand and procure oral polio vaccine and measles vaccines on behalf of partners.

Antiretroviral medicines

UNICEF collaborates with The Global Fund. UNDP. PAHO, KEMSA, USAID and MSF. among others, to coordinate demand for paediatric ARVs, aggregating forecasts and sharing them with industry for improved planning and supply security.

Industry consultations



Innovation



Strategies & forecasting

Vaccines, immunization devices, IVDs and LLINs UNICEF relies on WHO's technical support to validate that the supplies it procures meet standards for quality, safety and efficacy.

Vitamin A UNICEF works with the NGO Nutrition International on the pre-qualification of manufacturers and quality product assessment.



Quality assurance

DESIGNING **PROCESSES &** SETTING SPECIFICATIONS

IDENTIFYING & COMMUNICATING NEEDS UNDERTAKING PROCUREMENT **ACTIVITIES**

SHARING SERVICES & FACILITIES

Through shared common services in Copenhagen, UNICEF and other UN agencies support one another across areas such as IT and communications services, and the maintenance of premises.

UNICEF provides warehousing services in Copenhagen for UNHCR (emergency supplies) and for other UN agencies for Tamiflu



Nutrition products

UNICEF collaborates with WFP, USAID and MSF to harmonize specifications, agree on sampling and testing protocols, and undertake ioint GMP inspections.

Pharmaceuticals

Standardization & harmonization UNICEF collaborates with WHO, UNFPA, MSF. ICRC and IFRC to harmonize processes for collecting technical information from suppliers and to optimize GMP inspection planning.





Hospital furniture

UNICEF and UNFPA issued a joint solicitation exercise for hospital furniture. This reduced transaction costs and improved value for money through joint forecasting, and improved negotiation power through the joint tender.

Insurance

A solicitation exercise led by UNPD, with technical support from UNICEF, led to renewed and improved insurance agreements for several UN agencies, with significant savings to be achieved.

Vehicles

Led by UNPD and UNDP. UNICEF provided technical expertise and contributed to the solicitation exercise forecast. leading to greater efficiency and improved coordination among UN agencies.



Piggybacking on existing LTAs

UNICEF makes Long-Term-Arrangements (LTAs) available for utilization by other UN agencies, including for computer hardware and accessories, multipurpose tents, power generation equipment, solar energy systems, vehicles and WASH supplies, among others.

UNICEF also piggybacks on various contracts from other agencies, e.g. UNPD and UNHCR for armoured vehicles, blankets and tarpaulins, reducing parallel processes and transaction costs.

UNICEF Supply partnerships

UNICEF's commitment to children in supply and logistics can only be achieved through cooperation and partnerships with other humanitarian and development organizations and governments, and with the expertise and guidance of academia, the private sector and civil society. UNICEF Supply's key partners in 2017 included:

UN family

- Food and Agriculture Organization of the UN (FAO)
- High-Level Committee on Management Procurement Network (HLCM PN)
- International Organization for Migration (IOM)
- Joint UN Programme on HIV/AIDS (UNAIDS)
- Medicines Patent Pool (MPP)
- Pan American Health Organization (PAHO)
- The World Bank (WB)
- UN Commission on Life Saving Commodities for Mothers and Children
- UN Development Programme (UNDP)
- UN Framework Convention on Climate Change (UNFCCC)
- UN Global Logistics Cluster
- UN Global Service Centre (UNGSC)
- UN Global WASH Cluster
- UN Humanitarian Response Depot (UNHRD)
- UN Office for Project Services (UNOPS)
- UN Office for the Coordination of Humanitarian Affairs (OCHA)
- UN Special Envoy for Malaria
- UN System Staff College (UNSSC)
- UN Population Fund (UNFPA)
- UN Procurement Division (UNPD)
- UN Refugee Agency (UNHCR)
- UN Relief and Works Agency for Palestine Refugees (UNRWA)
- World Food Programme (WFP)
- World Health Organization (WHO)

Academia, foundations and private sector

- Barcelona Institute for Global Health (ISGlobal)
- Bill & Melinda Gates Foundation (BMGF)
- Developing Countries Vaccine Manufacturers Network (DCVMN)
- Fritz Institute
- Georgia Institute of Technology (Georgia Tech)
- Institut Européen d'Administration des Affaires (INSEAD)
- International Federation of Pharmaceutical Manufacturers
- & Associations (IFPMA)
- Kuehne Foundation
- Ia Caixa Foundation
- London School of Hygiene & Tropical Medicine
- OpenLMIS
- The UPS Foundation
- United States Pharmacopeial Convention (USP)
- University of Copenhagen
- University of Melbourne
- University of Oxford
- Vrije Universiteit Amsterdam

Donor governments and international financial institutions

- African Development Bank (AfDB)
- Biomedical Advanced Research and Development Authority (BARDA), US
- Centers for Disease Control and Prevention (CDC), US
- Department for International Development (DFID), UK
- European Commission (EC)

Health workers from the International Committee of the Re Cross, a UNICEF implementing partner, fill syringes with vaccine during a measles and polio im in the Saint Sauveur displacement camp in Bang capital of the Central African Republic. UNICEF is p the vaccines and other immunization suppo



- European Commission's Humanitarian Aid and Civil Protection (ECHO)
- Global Affairs Canada (formerly CIDA)
- Islamic Development Bank (IDB)
- International Humanitarian City, Dubai
- Japan International Cooperation Agency (JICA)
- Kreditanstalt für Wiederaufbau (KfW), Germany
- President's Malaria Initiative (PMI), US
- United States Agency for International Development (USAID)
- United States Department of Agriculture (USDA)
- United States Office of the Global AIDS Coordinator (OGAC)

Civil society

- Action Contre la Faim (ACF)
- CARE International
- Catholic Relief Services (CRS)
- East Europe and Central Asia Union of People Living with HIV (ECUO)
- Elizabeth Glaser Pediatric AIDS Foundation (EGPAF)
- Humanitarian Innovation Fund (HIF)- Elrha
- International Committee of the Red Cross (ICRC)
- International Federation of Red Cross and Red Crescent Societies (IFRC)
- International Medical Corps (IMC)
- International Rescue Committee (IRC)
- Learn4Dev
- Médecins sans Frontières (MSF)
- Mercy Corps
- Oxfam
- Population Services International (PSI)

 Save the Children International World Vision International

Health and supply chain

- African Leaders Malaria Alliance (ALMA) African Network for Drugs and Diagnostics Innovation (ANDI) Agence de Médecine Préventive • Coalition for Epidemic Preparedness Initiative (CEPI) • Clinton Health Access Initiative (CHAI) Gavi, the Vaccine Alliance Global Diagnostics Working Group Global Drug Facility Global Polio Eradication Initiative (GPEI) Global Supply Network for Pandemic Preparedness and Response Innovation to Impact (I2I) • Interagency Supply Chain Group • John Snow, Inc. (JSI) Malaria Medicines Venture Measles & Rubella Initiative (MRI) Nutrition International • PATH • People that Deliver (PtD) Pharmaceutical Co-operation Scheme (PIC/S) Pneumonia Innovations Team Roll Back Malaria (RBM) Partnership • The Alliance for Malaria Prevention (AMP) • The Global Fund • UNITAID
- VillageReach



Results

Mansoor, 12 years old, watches the virtual reality documentary 'Clouds over Sidra' outside the UNICEF-supported Makani centre in the Za'atari camp for Syrian refugees, in Mafraq Governorate, Jordan

Procurement overview 2017

UNICEF's supply and emergency kit-packing operation has been headquartered in Copenhagen since 1963. Today, it is home to the world's largest humanitarian warehouse with state-of-the-art, automated workflows. UNICEF also has in-country operations to deliver supplies to partners. In 2017, UNICEF managed a total of \$665.6 million worth of supplies via its in-country warehouses.



GLOBAL WAREHOUSE HUBS \$107.7 million

total throughput, including

\$98.7m Copenhagen **\$6.2m** Shanghai **\$2.8m** Dubai **\$78,000** Panama



209,000

total kits packed

140,000 shipped from Copenhagen60,500 shipped from Shanghai8,500 from Dubai125 from Panama



TOTAL GOODS AND SERVICES PROCURED FOR 150 COUNTRIES AND AREAS

\$3.46 billion

on \$1.118 billion Services

Emergencies

\$553.3 million

Procurement Services

\$1.438 billion

UNICEF provided procurement services to:

- Self-financing governments (85 countries)
- Gavi (68 countries)
- UN agencies (38 countries)
- The Global Fund (21 countries)
- Civil society organizations (27 countries)
- International funding agencies (13 countries)
- The World Bank and other development banks (11 countries)



of UNICEF procurement is in collaboration with UN agencies

UNICEF's major commodity groups

\$1.317 billion

Vaccines/biologicals

2.44 billion doses of vaccine procured for 102 countries, to reach 45 per cent of the world's children under five years old

*** \$219.9 million**

Nutrition

- **52,850** tonnes of ready-to-use therapeutic food (RUTF), 55 per cent of which was sourced in programme countries
- **554 million** vitamin A treatments
- 238.6 million de-worming tablets
- 1.185 billion sachets of multiple micronutrient powder
- 1.414 billion iron folic tablets

Pharmaceuticals

- 36.7 million amoxicillin pneumonia treatments for infants
- 6.37 million packs of antiretroviral medicine (ARVs) to treat 436,000 adults with first-line therapy for one year in 34 countries
- 18.1 million artemisinin-based combination therapy malaria treatments
- 318.2 million cotrimoxazole tablets (treats a range of bacterial
- infections, including opportunistic infections in HIV)
- **99.6 million** sachets of oral rehydration salts (includes 26.1 million co-packaged ORS/zinc)
- **6.6 million** treatments for seasonal malaria chemoprevention to protect 1.7 million children
- **13.1 million** courses of sulfadoxine-pyrimethamine chemoprevention to protect 4.4 million pregnant women

() \$109.2 million

Water and sanitation

- **1.76 billion** water purification tablets and chlorination/flocculation sachets, which could clean 51.7 billion litres of water
- 3.5 million hygiene kits

108.7 million

Medical supplies and equipment

- 98,000 health kits for 56 countries
- 747.6 million immunization syringes
- 7.9 million safety boxes
- 5.15 million HIV rapid diagnostic tests and 2.8 million HIV/Syphilis
- Combo diagnostic tests • **13.9 million** malaria rapid diagnostic tests

\$80.1 million Cold chain equipment

• Incudes **\$58.2 million** in solar powered systems



\$72.4 million Education supplies

- Education kits for 64 countries:
- 52,000 standard classroom kits
- 3,000 country-specific education kits
 28,000 recreation kits
- **17,000** early childhood development kits

RESULTS 49

A family impacted by Hurricane Matthew receives a Hygiene and Dignity Kit in Roseau, capital of Dominica

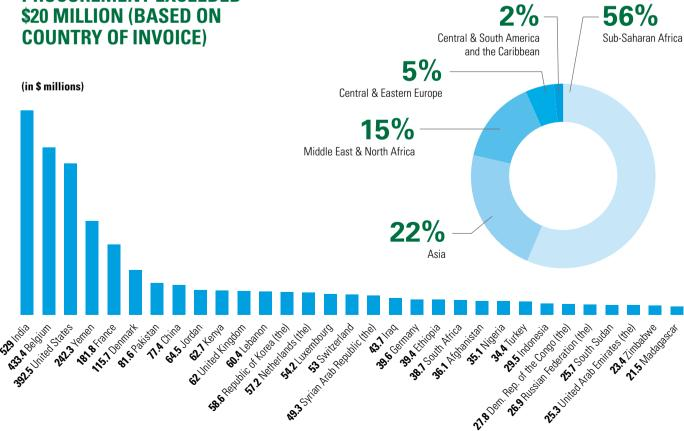


• 20.9 million long lasting insecticidal nets (LLINs) to 29 countries

Country of supplier / Region of use



COUNTRIES FROM WHICH PROCUREMENT EXCEEDED



Services

In 2017, UNICEF's procurement of services reached a value of \$1.118 billion. The six largest categories account for 69 per cent of the total value of contracting for services

MAJOR SERVICES GROUPS



Finance and insurance services

• This includes the management of the procurement of supplies directly by beneficiaries via cash transfers to them - one of the procurement modalities used by UNICEF depending on the context.

\$152.3 million

Construction services

- Designing, planning, engineering, monitoring and other services supporting construction works.
- Key programme areas supported include water and sanitation (e.g. water supply, sewage systems, latrines) and education (e.g. schools, classroom rehabilitation, children's facilities).



Local technical workforce for programme execution

• This includes human resources working in-country to share expertise within partner governments, to work in social mobilisation campaigns and as temporary labour for programmes.

(a) \$107.6 million

Research, surveys, monitoring and evaluation services

• Programmatic research and surveys, market and supply chain analysis and research, monitoring and evaluation of programme implementation

\$78.3 million

International freight services

 Globally, UNICEF managed a total freight volume of 662,560 cubic metres, of which 18 per cent was by air and 82 per cent by sea.

🕫 \$78.3 million

In-country logistics and warehousing services

• Support to programmes includes: road cargo transport, storage, local aircraft charters and customs brokerage & clearance services, as well as warehousing services.

WHERE UNICEF SUPPLIES WERE USED

Savings by commodity in 2017

Rotavirus vaccine (RV) \$3.9 million Partners: Gavi, WHO, suppliers.	Human papilloma virus vaccine (HPV) \$42.3 million Partners: Gavi, BMGF, suppliers
Oral polio vaccine (OPV) \$1.4 million Partners: WHO, GPEI, suppliers Pentavalent vaccine \$145.4 million	Inactivated Polio vaccine (IPV) \$103.4 million Partners: WHO, Gavi, GPEI, BMGF, suppliers
Partners: BMGF, Gavi, WHO, suppliers	Amoxicillin dispersible tablets \$5.7 million
Pneumococcal vaccine (PCV) \$69.4 million	Partners: WHO, UN Commission on Life Saving Commodities for Mothers and Children, suppliers
Partners: BMGF, Gavi, WHO, Advamce Market Commitment (AMC donors, suppliers	 Anti-retroviral medicines (ARVs) \$5.4 million Partners: Global Fund, WHO, UNAIDS, Medicines Patent Pool, suppliers
Procurement approaches used	
UNICEF Long-Term- Arrangements (LTAs) Strateg procure	



Savings overview 2017

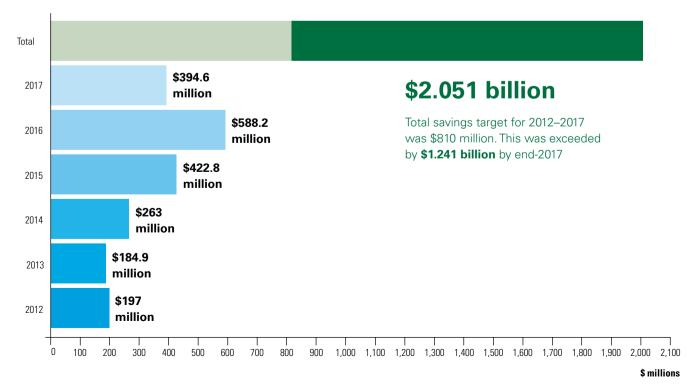
\$394.6 million saved through improved strategic procurement approaches

In 2012, UNICEF projected that \$810 million in savings could be achieved by the end of 2017 through increased competition and improved strategic procurement. In 2017, procurement savings across 14 supply

commodities plus freight services reached \$394.6 million. This brought the cumulative savings for the target period 2012-2017 to \$2.051 billion. The target had been exceeded by 153 per cent. Almost all of these savings (\$2.025 billion) were for health products, including vaccines, pharmaceuticals and medical supplies and equipment. The savings secured have mostly benefited governments and other partners, freeing more money to potentially buy more products for children. The savings could not have been achieved without the close collaboration and strategic

activities of partners. Evidencebased strategies that leveraged competition, transparency, improved forecasts, special financing, innovative contracting and partner collaboration (e.g. joint forecasting and coordinated procurement) contributed to increased availability, stronger supplier bases and more affordable prices across these key commodity groups. Suppliers were able to offer better pricing through improved planning, allowing them to scale up production. Throughout, the ultimate goal remained - affordable essential supplies available for every child.

TOTAL SUPPLY SAVINGS ACHIEVED FROM 2012 TO 2017



Fents

\$1.2 million

Partners: suppliers

Sleeping mats & hermal blankets

58,900 Partners: UNHCR, suppliers

Auto-disable (AD) syringes

52.2 million

Partners: WHO, Gavi, MRI, suppliers

Bed nets (LLINs) **52** million

artners: African Leaders Aalaria Alliance, The Global Fund, he Roll-Back Malaria Partnership. Alliance for Malaria Prevention. JNITAID, the UN Special Envoy or Malaria, UNDP, USAID, DFID, VHO, the World Bank, suppliers.

partnerships (e.g. coordinated d/or procurement, sharing ITAs)

• Cold chain equipment \$470,000

Partners: Gavi, BMGF, suppliers

Children's winter clothing

\$11.1 million

Partners: suppliers

Freight services

\$711.500

Partners: UN agencies, suppliers

Price transparency • Other (e.g. reduced material cost

VACCINE PRICING

UNICEF exceeded its 2017 target to secure pricing under \$18 for low income countries for the full schedule of vaccines recommended by WHO for children under one year of age, achieving a price of \$16.24. This represents a 34 per cent decrease from the 2013 price of \$24.46. These vaccines include: Penta (DTP-HepB-Hib), Measles, Rubella, BCG, Rota, PCV and IPV. The increased affordability and sustainability of the recommended schedule is a major milestone in the drive for the complete immunization of children in their first year of life.

A boy is among children playing outdoors during recess at the UNICEF-supported Mahmoud Tayfor School in the Al-Akramia area in Aleppo, Syrian Arab Republic

Annex 1

UNICEF procurement by country/area of invoice and US\$ value, aggregating local, country to country and international procurement

Country/area	Value (\$)	Country/area	Value (\$
Afghanistan	36,095,355	Djibouti	780,953
Albania	400,626	Dominica	16,864
Algeria	1,196,905	Dominican Republic (the)	346,358
Angola	3,632,868	Ecuador	2,012,963
Anguilla	3,136	Egypt	1,635,246
Antigua and Barbuda	39,086	El Salvador	282,773
Argentina	13,389,163	Equatorial Guinea	337,345
Armenia	255,295	Eritrea	554,796
Australia	2,005,250	Estonia	60,631
Austria	3,880,598	Ethiopia	39,371,970
Azerbaijan	111,488	Fiji	977,268
Bangladesh	13,609,626	Finland	4,102,980
Barbados	126,476	France	181,816,855
Belarus	685,062	Gabon	142,775
Belgium	433,394,477	Gambia (the)	301,293
Belize	149,835	Georgia	707,001
Benin	2,093,597	Germany	39,576,70
Bhutan	131,984	Ghana	2,948,05
Bolivia (Plurinational State of)	1,529,879	Greece	5,971,12
Bosnia and Herzegovina	604,855	Grenada	49,426
Botswana	468,833	Guatemala	874,26
Brazil	5,268,820	Guinea	4,450,933
Bulgaria	376,048	Guinea-Bissau	2,233,34
Burkina Faso	7,693,206	Guyana	180,08
Burundi	4,463,775	Haiti	5,754,44
Cambodia	978,245	Honduras	365,00
Cameroon	5,305,756	Hungary	1,253,37
Canada	13,583,875	India	529,002,602
Central African Republic (the)	3,688,572	Indonesia	29,487,580
Chad	10,781,278	Iran (Islamic Republic of)	1,273,355
Chile	2,025,124	Iraq	43,651,770
China	77,350,894	Ireland	9,401,83
Colombia	6,954,120	Israel	628,775
Comoros (the)	516,113	Italy	7,499,76
Congo (the)	566,529	Jamaica	254,04
Costa Rica	523,056	Japan	7,279,14
Côte d'Ivoire	10,410,506	Jordan	64,467,84
Croatia	881,586	Kazakhstan	2,051,64
Cuba	325,117	Кепуа	62,680,41
Cyprus	9,027,196	Kiribati	85,13
Czechia	1,567,188	Kyrgyzstan	608,07
Democratic People's Republic of Korea (the)	1,176,145	Lao People's Democratic Republic (the)	1,841,05
Democratic Republic of the Congo (the)	27,844,210	Latvia	104,84
Denmark	115,661,401	Lebanon	60,434,078

UNICEF global procurement statistics

Annex 1

UNICEF procurement by country/area of invoice and US\$ value, aggregating local, country to country and international figures

Annex 2

UNICEF procurement by country/area of invoice, supplier and category, giving separate US\$ values for local, country to country and international procurement (orders with a combined value of over US\$100.000)

Annex 3a

Destination countries/areas for UNICEF procured commodities, aggregating local, country to country and international procurement

Annex 3b

UNICEF countries/areas where services were used, aggregating local, country to country and international procurement

Annex 4

Number of companies invited to bid by Supply Division for international procurement and responses received, by country/area

Local

Goods and services procured by country offices for local delivery and subject to the principle of competitive bidding from local suppliers

Country to country

Goods and services procured on behalf of another country, or international procurement by country or regional offices, and subject to the principle of competitive bidding

International

Goods and services procured by Supply Division, or by country offices through Direct Order arrangements, or by other headquarter divisions, and subject to the principle of international competitive bidding

Page 55

Page 57

Page 98

Page 100

Page 102

You can view a list of contracts awarded (at or above the value of \$100,000) by Supply Division at: http://www.unicef.org/ supply/index_27009.html

For further information on UNICEF's work with markets that serve supplies for children, visit: https://www.unicef.org/ supply/index_102742.html

Annex 2

UNICEF procurement by country/area of invoice, supplier and category, giving separate US\$ values for local, country to country and international procurement (orders with a combined value of over US\$100,000)

Supplier	Commodities/Services	Local	Country	International
	commodifies/ del vices	Local	to country	International
AFGHANISTAN				
Afghan Al Noori IT Services	Communication Equip., IT/Office Supplies	111,236		
Afghan Winner Logistics Services	Business Admin. Services, Facility Maint./Repair Services, Local Tech. Work. for Prog. Execution, In-country Log./Warehousing Services	8,763,386		
Afghanistan Center for Excellence	Local Tech. Work. for Prog. Execution	211,202		
Afghanistan Center for Training & Dev.	Research/Surv./Mon./Eval. Services	101,195		
Afghanistan Education Production Org.	Printing	167,240		
Ahmad Printing Press	Printing	338,175		
Aina Media & Culture Center	Comms./Design/Print. Services, Printing, Research/Surv./Mon./Eval. Services	1,000,354		
ASIX Afghanistan	Info./Comms. Tech. Services	215,279		
Assess Transform Reach Consulting	Business Admin. Services, Research/Surv./Mon./Eval. Services	207,390		
Atiqullah Hussain Khil Ltd	Shelter/Field Equip.	432,476		
Aurora Consulting Services	Research/Surv./Mon./Eval. Services	164,919		
Azizi Bank	Finance/Insur. Services	234,592		
Bahadur Saheb Zada Ltd	Clothing/Footwear, Medical Supplies/Equip., Shelter/Field Equip.	2,333,271		
Bahar Waheed Construction Co	Construction Services	115,729		
Baheer Computer & Printing	IT/Office Supplies, Printing	2,202,769		
Basirat Construction Firm	Construction Services, Safety/Security Services	602,978		
Danish Printing Press	Printing	1,576,325		
Daryush Edriss Ops. & Maint. Serv. Co	Facility Maint./Repair Services	141,514		
Ernst & Young Ford Rhodes Sidat Hyder	Research/Surv./Mon./Eval. Services	318,096		
FKH Media	Comms./Design/Print. Services	496,652		
H&A Media LLC	Printing	227,950		
Ideal Business Concern Shaikh Abad Logistic	Education Supplies, Identification/Signage, IT/Office Supplies	284,244		
IDG Security (Afghanistan) Ltd	Safety/Security Services	3,851,248		
Kohistan Asli Motor	Transport Supplies	1,130,463		
Lapcom International Co Ltd	Business Admin. Services, Communication Equip., IT/Office Supplies, Printing	194,280		
Lapis Ltd	Comms./Design/Print. Services	1,888,828		
M Aryoubi Store	IT/Office Supplies, Water/Sanitation Supplies	148,892		
mHawala	Local Tech. Work. for Prog. Execution	451,911		
Mobile Mini Circus for Children	Comms./Design/Print. Services	220,380		
Mohiyadin Zada Rehabilitation	Construction Services	121,805		
National Fuel Corp Ltd	Fuel/Lubricants	671,420		
New Jabel Saraj Transport	In-country Log./Warehousing Services	518,050		
PACT Communication	Research/Surv./Mon./Eval. Services	202,350		
ROSHD Afghan Logistic Services	Medical Supplies/Equip.	126,341		
Sayara LS Research Csc	Research/Surv./Mon./Eval. Services	546,296	66,036	
Shakib Nawid Ltd	Clothing/Footwear, Education Supplies, Medical Supplies/Equip., Shelter/Field Equip., Water/Sanitation Supplies	708,182		
Shams Omar Fazli Logistics Co Ltd	In-country Log./Warehousing Services	112,811		
Shams Zaib Const., Road Const. & Const. Mat. Co Ltd	Construction Services	193,452		
Three Dabster Consultancy Co	Facility Maint./Repair Services	116,268		
Toyota Habib Gulzar Motors Ltd	Business Admin. Services, Transport Supplies	162,328		
Uranos Ltd	Shelter/Field Equip.	366,465		
Zala Education & Social Organisation	Travel/Food/Lodging Services	420,317		

Country/area	Value (\$)
Lesotho	794,921
Liberia	8,606,821
Libya	1,141,043
Lithuania	80,000
Luxembourg	54,227,244
Madagascar	21,502,717
Malawi	14,140,649
Malaysia	5,579,034
Maldives	256,176
Mali	8,653,232
Mauritania	1,973,220
Mauritius	131,907
Mexico	4,730,577
Mongolia	280,635
Montenegro	181,295
Morocco	685,231
Mozambique	7,663,119
Myanmar	10,290,006
Namibia	349,807
Nepal	9,343,281
Netherlands (the)	57,212,832
New Zealand	62,410
Nicaragua	556,538
Niger (the)	16,154,593
Nigeria	35,122,801
Norway	2,826,199
Oman	244,723
Pakistan	81,640,868
Panama	3,183,188
Papua New Guinea	870,182
Paraguay	574,123
Peru	1,777,470
Philippines (the)	6,462,271
Poland	185,645
Portugal	408,783
Republic of Korea (the)	58,589,554
Republic of Moldova (the)	349,276
Romania	3,332,790
Russian Federation (the)	26,906,605
Rwanda	2,720,210
Sao Tome and Principe	112,138
Saudi Arabia	140,042
Senegal	3,065,852
Serbia	1,280,904

Country/area	Value (\$)
Seychelles	47,440
Sierra Leone	6,605,338
Singapore	14,646,863
Slovakia	1,434,833
Slovenia	204,878
Solomon Islands	16,739
Somalia	11,430,707
South Africa	38,726,200
South Sudan	25,739,820
Spain	5,162,905
Sri Lanka	1,755,527
State of Palestine	7,420,323
Sudan (the)	18,757,859
Suriname	95,568
Swaziland	224,301
Sweden	7,174,158
Switzerland	53,020,537
Syrian Arab Republic (the)	49,323,218
Tajikistan	671,577
Thailand	5,542,232
The former Yugoslav Republic of Macedonia	276,021
Timor-Leste	1,029,694
Тодо	1,496,020
Trinidad and Tobago	32,194
Tunisia	1,340,780
Turkey	34,414,514
Turkmenistan	196,237
Uganda	8,966,663
Ukraine	12,937,900
United Arab Emirates (the)	25,268,160
United Kingdom	62,026,296
United Republic of Tanzania (the)	5,121,643
United States	392,457,280
Uruguay	1,576,219
Uzbekistan	1,213,579
Vanuatu	64,669
Venezuela (Bolivarian Republic of)	171,576
Viet Nam	224,584
Yemen	242,340,181
Zambia	4,572,911
Zimbabwe	23,415,728

58 ANNEX 2

UNICEF Supply Annual Report 2017

				Value (\$
Supplier	Commodities/Services	Local	Country to country	International
Zularistan Ltd	Construction Services	848,434		
ALBANIA				
Qendra Shqiptare Për Kërkime Ekonom Acer	Business Admin. Services	123,068		
ALGERIA				
Arabesques	Comms./Design/Print. Services	199,653		
nstitut Pasteur D'Algerie	Medical Supplies/Equip., Vaccines/Biologicals	152,909		
Papetrie Sarah	Education Supplies, In-country Log./Warehousing Services	223,745		
Rachid Cherrak	Real Estate Services	158,400		
ANGOLA				
I2N-Integrated Management Solutions Lda	In-country Log./Warehousing Services	304,791		
arisma Publicacoes Comercial Lda	Facility Maint./Repair Services	104,933		
Gestiredes Lda	Info./Comms. Tech. Services	103,112		
iusfran Lda	Facility Maint./Repair Services	527,663		
MOVIAS Urbanismo e Construção SA	Facility Maint./Repair Services	275,556		
nstituto Nacional da Crianca	Research/Surv./Mon./Eval. Services	133,333		
uehne & Nagel (Angola) Transitarios Lda	In-country Log./Warehousing Services	346,582		
Organizacoes Sanysabel	Business Admin. Services, Communication Equip., Printing, Shelter/Field Equip., Transport Supplies	104,499		
Servico de Logistica E Carga SA	In-country Log./Warehousing Services	222,551		
ARGENTINA				
at Technologies Argentina SA	PR/Fund Raising Services	564,998		
Continental Instrumed SRL	Business Admin. Services, Medical Supplies/Equip.	148,361		
asy Call SA	PR/Fund Raising Services	535,405		
ace To Face Latam SA	PR/Fund Raising Services	1,786,649		
acultad Latinoamericana De CSF	Local Tech. Work. for Prog. Execution, Research/Surv./Mon./Eval. Services	159,544	93,400	
ocus Marketing Directo SA	PR/Fund Raising Services	371,780		
ull Marketing SA	PR/Fund Raising Services	186,840		
ey Markets Srl	PR/Fund Raising Services	541,482		
aboratorio Pyam SA	Water/Sanitation Supplies			2,354,648
Aundial SA	Printing	286,852		
latandy SA	PR/Fund Raising Services	278,639		
lova Informatica SA	Business Admin. Services, Education Supplies, IT/Office Supplies	244,224		
Irganización Coordinadora	PR/Fund Raising Services	458,028		
Paula Del Castillo SRL	PR/Fund Raising Services	181,813		
roa Consulting para OSC SA	PR/Fund Raising Services	1,062,198		
Rapp Collins Worldwide SA	PR/Fund Raising Services	129,788		
GHM Fundraising Srl	PR/Fund Raising Services	420,087		
Soluciones de Contacto SA	PR/Fund Raising Services	1,274,179		
T Producciones SA	PR/Fund Raising Services	102,171		
arjeta Naranja SA	PR/Fund Raising Services	114,133		
TS Viajes SA	Business Admin. Services, Travel/Food/Lodging Services	301,300		
AUSTRALIA				
Australian Council for Educational Research	Research/Surv./Mon./Eval. Services		1,026,318	
Codan Ltd	Business Admin. Services, Communication Equip., IT/Office Supplies		218,671	98,407
Digital Ninjas Pty Ltd	Business Admin. Services			110,218
nternational Watercentre Pty Ltd	Business Admin. Services		156,646	
folino Stewart Pty Ltd	Business Admin. Services		133,651	
AUSTRIA				
mex Export Import GmbH	Medical Supplies/Equip.		47,320	410,430
Berufsförderungsinstitut Wien	Local Tech. Work. for Prog. Execution		113,243	2,.20
łydrophil GmbH	Local Tech. Work. for Prog. Execution		464,240	
losch & Partner GmbH	Water/Sanitation Services		150,321	
Sandoz GmbH	Pharmaceuticals		.00,021	2,649,056

Supplier	Commodities/Services	Local	Country	International
			to country	
AK Enterprise	Construction Services	185,198		
Asiatic Marketing Communications Ltd	Comms./Design/Print. Services	374,333		
BRAC CDM	Travel/Food/Lodging Services	137,807		
Brac University	Research/Surv./Mon./Eval. Services	165,470		
Build Asia	Construction Services	193,547		
CARE Bangladesh	Business Admin. Services	195,547		
Cleaners Associates		182,119		
Environment & Infrastructure Man. Sol. Ltd	Facility Maint./Repair Services Construction Services	52,584		114,193
Eskayef Bangladesh Ltd	Pharmaceuticals	143,114		467,476
				407,470
Evergreen Printing & Packaging	Printing	101,848		
Expressions Ltd Flora Ltd	Comms./Design/Print. Services, Travel/Food/Lodging Services	397,447	2.017	
	Communication Equip., Comms./Design/Print. Services, IT/Office Supplies, Printing, Water/Sanitation Supplies	312,071	2,917	
G4S Secure Solutions Bangladesh Pvt Ltd	Safety/Security Services	644,551		
Helvetas Swiss Intercooperation	Research/Surv./Mon./Eval. Services	482,866		
Jahan Enterprise	Clothing/Footwear, Education Supplies, IT/Office Supplies, Printing, Warehouse Supplies, Water/Sanitation Supplies	289,064	2,891	
Link3 Technologies Ltd	Facility Maint./Repair Services, Info./Comms. Tech. Services	123,729		
Maascom	Comms./Design/Print. Services	128,966		
Modern Graphics Stationery Supply	Clothing/Footwear, Education Supplies, Nutrition Supplies, Shelter/Field Equip., Water/Sanitation Supplies	1,451,623	4,074	
Nitol Motors Ltd	Transport Supplies	103,190		
Priyanka Printing & Publications	Printing	101,987	30,843	
Renata Ltd	Nutrition Supplies, Pharmaceuticals	107,685		3,049,957
Rohan Fashion	Clothing/Footwear, Identification/Signage, Printing, Shelter/Field Equip.	440,042		
Ruposhi Bangla Hotel	Real Estate Services	537,041		
Sherpa Power Engineering Ltd	Communication Equip.	245,875	6,091	
Square Pharmaceuticals Ltd	Pharmaceuticals	73,422		179,956
BELARUS				
Rt Projects	Info./Comms. Tech. Services			250,850
BELGIUM				
Alpinter SA NV	Clothing/Footwear, Shelter/Field Equip., Water/Sanitation Supplies			3,696,226
Becton Dickinson International	Medical Supplies/Equip.			5,517,718
Bluesquare	Local Tech. Work. for Prog. Execution		199,950	-,,
Bolloré Logistics Belgium NV	International Freight		,	2,647,711
GlaxoSmithKline Biologicals SA	Vaccines/Biologicals			414,812,767
Janssen Pharmaceutica NV	Pharmaceuticals			1,446,615
Michiels Fabrieken NV	Nutrition Supplies			1,536,074
MSF Supply ScrI-Cv	Nutrition Supplies, Pharmaceuticals			951,275
Purna Pharmaceuticals NV	Pharmaceuticals			1,537,652
Transtec NA	Research/Surv./Mon./Eval. Services		428,559	1,007,002
BENIN			420,000	
Agence De Médecine Préventive	Business Admin. Services	148,876		
Cosmos Consulting Sarl	Research/Surv./Mon./Eval. Services	140,070	183,455	
GIE Vaccilog	Local Tech. Work. for Prog. Execution		183,455	
Inter-Con	Research/Surv./Mon./Eval. Services, Safety/Security Services	153,144	114,373	
Konatec Group Sarl	Education Supplies	109,794		
MedA Conseils Sarl	Research/Surv./Mon./Eval. Services	112,045		
BOLIVIA (PLURINATIONAL STATE OF)	105Galtill July, 19101, 1 Eval. JCI VILCS	112,040		
	Business Admin. Services	118,898		
Agencia De Viajes Y Turismo BOSNIA AND HERZEGOVINA		110,038		
	Travel/Food/Logging Sonvisoo	100.000		
Communis Media DOO	Travel/Food/Lodging Services	188,355		
Lucid Linx DOO	Business Admin. Services	127,406		

ANNEX 2 59

				Value (\$
Supplier	Commodities/Services	Local	Country to country	International
BOTSWANA			to octanti y	
Joint Minds Consult	Research/Surv./Mon./Eval. Services		208,982	
BRAZIL				
Appco Group Brazil	PR/Fund Raising Services	290,388		
Bio Manguinhos	Vaccines/Biologicals			188,555
By Side Face To Face Servicos Admin.	PR/Fund Raising Services	673,702		
Estilo Telemarketing E Consultoria Ltda	PR/Fund Raising Services	1,968,036		
IlhaSoft Tecnologia da Informação Ltda	Business Admin. Services, Info./Comms. Tech. Services	6,996	221,658	225,727
Midia 123 Servicos De Publicidade Ltda	PR/Fund Raising Services	138,943		
Sollo Brasil Servicos de Call Center	PR/Fund Raising Services	412,531		
BURKINA FASO				
Centre Muraz	Research/Surv./Mon./Eval. Services		149,940	
Eng Entreprise Nouvelle	Construction Services	185,728		
Entreprise De Construction (G&F)	Construction Services	220,342		
Entreprise De Gardiennage	Safety/Security Services	190,293		
Entreprise Gén. de Const. et d'Entretien Sarl	Construction Services	220,658		
Entreprise Gén. de Serv. Hydrauliques	Construction Services	161,277		
ETS Sanfo Hadare et Freres	Construction Services	159,189		
General Prestation et Service	Construction Services	154,459		
GESEB SAS	Construction Services	214,243		
Hydrass Burkina	Construction Services	248,178		
Innofaso SA	Nutrition	2,421,968		
Inst. Sup. des Sci. de la Pop. Projet de Recherche	Research/Surv./Mon./Eval. Services		159,444	
Sogli Pangueba Mohamed	Real Estate Services	164,701		
Sopres Sarl	Construction Services	136,269		
Tembalk Sarl	Construction Services	171,624		
Temfor	Construction Services	205,937		
BURUNDI				
Autotech	Business Admin. Services	121,839		
Bolloré Africa Logistics	In-country Log./Warehousing Services	360,483		
Burundi Cleaning Co	Facility Maint./Repair Services	105,319		
Ecodic	Construction Services	182,216		
Hope Design	Comms./Design/Print. Services, IT/Office Supplies, Printing	263,123		
Interpetrol	Fuel/Lubricants	143,183		
Maison Electro Xerographic Mex	Comms./Design/Print. Services, In-country Log./Warehousing Services, IT/Office Supplies, Printing	294,571		
Niyizonkiza Ernest	Clothing/Footwear, Education Supplies, Medical Supplies/Equip., Shelter/Field Equip., Water/Sanitation Supplies	137,580		
Nziraguhindwa Jean Pierre	In-country Log./Warehousing Services, Travel/Food/Lodging Services	289,944		
Progimmo SA	Construction Services, Real Estate Services	587,533		
Regie des Productions Pedagogiques	Printing	144,444		
Savonor Sarl	Water/Sanitation Supplies	158,793		
Société d'Excellence en Construction	Construction Services	109,633		
Tramwex	In-country Log./Warehousing Services, Travel/Food/Lodging Services	363,975		
CAMBODIA				
Hongkong Land Premium Invest. Ltd CAMEROON	Real Estate Services	212,990		
Afronet International Sarl	Construction Services, Facility Maint./Repair Services	154,864		
Dak Services	Safety/Security Services	273,256		
Damco	In-country Log./Warehousing Services, Transport Supplies	390,441	132,391	
ETS Studio Design Graphic	Business Admin. Services, Education Supplies, Printing	217,563		
Hydro Consulting	Research/Surv./Mon./Eval. Services	230,377		
Loxea	IT/Office Supplies, Travel/Food/Lodging Services	149,082		

UNICEF Supply Annual Report 2017

Supplier	Commodities/Services	Local	Country to country	Internationa
Maison Du Plastic	IT/Office Supplies, Nutrition Supplies, Shelter/Field Equip., Water/Sanitation Supplies	115,015		
MTA	In-country Log./Warehousing Services, Transport Supplies	302,687		
Soft Manage Papers	Business Admin. Services, Education Supplies, IT/Office Supplies, Printing	172,001		
Transimex SA	In-country Log./Warehousing Services, IT/Office Supplies, Transport Supplies, Warehouse Supplies	209,100		
Ultimate Solution	Construction Services, Water/Sanitation Services	140,838		
CANADA				
Accucaps Industries Ltd	Pharmaceuticals			837,004
Consol Giving Inc	Business Admin. Services			146,16
Consortium for Int. Dev. in Education	Research/Surv./Mon./Eval. Services		188,000	
Customer Expressions Corp	Local Tech. Work. for Prog. Execution, Info./Comms. Tech. Services			171,40
Dundex	Comms./Design/Print. Services, Local Tech. Work. for Prog. Execution		1,812,817	57,37
Ellicom	Comms./Design/Print. Services, Local Tech. Work. for Prog. Execution			345,173
Goss Gilroy Inc	Research/Surv./Mon./Eval. Services		131,133	
Hootsuite Media Inc	Comms./Design/Print. Services, Local Tech. Work. for Prog. Execution			105,25
Institute for Dev. in Econ. & Admin.	Business Admin. Services, Education Supplies, Research/Surv./Mon./Eval. Services		46,929	62,754
International Centre for Disability	Business Admin. Services		160,000	
Intervax	Pharmaceuticals, Vaccines/Biologicals			5,907,29
Le Groupe-Conseil Baastel Itée	Business Admin. Services, Research/Surv./Mon./Eval. Services		83,455	465,35
Northern Lights Direct Inc	PR/Fund Raising Services			400,00
Nutricorp International	Pharmaceuticals			822,16
Open Text Corp	IT/Office Supplies			153,99
R J Burnside International Ltd	Research/Surv./Mon./Eval. Services		450,000	
The Micronutrient Project	Local Tech. Work. for Prog. Execution, Research/Surv./Mon./Eval. Services		469,924	
Universalia Management Group	Research/Surv./Mon./Eval. Services		150,203	
CENTRAL AFRICAN REPUBLIC (THE)				
Bolloré Africa Logistics Centrafrique	In-country Log./Warehousing Services	279,782		
Colalu	Shelter/Field Equip.	440,898		
Fox Securité Privée	Local Tech. Work. for Prog. Execution, Safety/Security Services	125,508		
GEBO Immobilier	Construction Services, Real Estate Services	113,751		
Groupe Sylva Sarl	Business Admin. Services, Construction Services, Identification/Signage, IT/Office Supplies	211,379		
Gsm Construction Sarl	Construction Services, Facility Maint./Repair Services	154,992		
Power's Sécurité	Facility Maint./Repair Services, Safety/Security Services	169,873		
Siad-Centrafrique SA	Construction Services, Water/Sanitation Services	377,798		
T Bangui Consulting	Local Tech. Work. for Prog. Execution	117,184		
Tradex Centrafrique SA	Fuel/Lubricants, IT/Office Supplies	133,709		
CHAD				
Afribiz Holding	Construction Services	261,285		
Al Nadjma	Construction Services, Water/Sanitation Services	324,333		
CFAO Motors	IT/Office Supplies, Transport Supplies	333,436		
China Geo-Engineering Corp Int	Construction Services, Water/Sanitation Services	140,903		
Cyclo Tchad	Education Supplies	218,066		
Emergency Crisis Response Programme	Construction Services	512,196		
Enterprise Babalkher Sarl	Construction Services	232,735		
Entreprise Ab-Derwe	Fuel/Lubricants, In-country Log./Warehousing Services	174,105		
Entreprise Al Nahda	Construction Services	240,308		
Entreprise De Construction et Entretien	Construction Services	641,141		
ESICSO Sarl	Construction Services	380,126		
Etablissement Fils Djambo Sarl	Travel/Food/Lodging Services	508,597		
Etabliocomone i no Bjannoo oan				

ANNEX 2 61

Moneray International Ltd

UNICEF Supply Annual Report 2017

454,171

Supplier	Commodities/Services	Local	Country	International
Supplier	commodities/Services	Local	Country to country	International
Garantie Sécurité Privée	Facility Maint./Repair Services	213,386		
Groupe Almabroukh	Travel/Food/Lodging Services	252,363		
Illustrator Service	Comms./Design/Print. Services, Identification/Signage, IT/Office Supplies, Printing	180,078		
Malack Sarl	Business Admin. Services, Construction Services, Facility Maint./Repair Services	269,920		
Mosaic International	In-country Log./Warehousing Services	103,550		
NECOBAG	Construction Services	503,140		
Risay International Compagnie Tchad	Comms./Design/Print. Services, Education Supplies, IT/Office Supplies, Printing	133,441		
Sanimex	Real Estate Services	118,289		
Sci Wouri Les Residences Wouri	Real Estate Services	349,692		
Sebc Sa/Ca	In-country Log./Warehousing Services	144,420		
Société Global Business Vision	Construction Services, IT/Office Supplies	244,045		
STAT	In-country Log./Warehousing Services	416,784		
CHILE				
Constructora WL Ltda	Construction Services	711,972		
Fernando Mayer SA	IT/Office Supplies	266,348		
Proa Chile Spa	PR/Fund Raising Services	489,000		
CHINA				
A Andrews & Co Ltd	Communication Equip., IT/Office Supplies, Water/Sanitation Supplies		35,218	706,328
Anhui Tiankang Medical Products Co	Medical Supplies/Equip.			4,630,082
AUCMA Co Ltd	Cold Chain Equip., Facility Maint./Repair Services			534,754
3&F International Trade	Education Supplies			658,951
Baidu.com Times	PR/Fund Raising Services	322,862		
Beijing DDB Needham Advertising Co Ltd	PR/Fund Raising Services	2,739,400		
Beijing Hongyuboda Technology	Communication Equip., IT/Office Supplies	130,454	1,130	
Beijing Jiaoyuan Construction Co Ltd	Facility Maint./Repair Services	149,493		
BJ Housing Service Corp for Diplomatic Missions	Real Estate Services	151,623		
Chengdu Institute of Biological Products	Vaccines/Biologicals			8,274,776
Child Frontiers Ltd	Business Admin. Services, Research/Surv./Mon./Eval. Services		468,834	
China Educational Instrument & Equip. Corp	Education Supplies			370,982
China-Han Technical Development Corp	Education Supplies, Printing			595,842
Dandong Huayi Economic Trade Corp	Shelter/Field Equip., Water/Sanitation Supplies		485,565	
Dandong Jili Trading Co Ltd	Clothing/Footwear, Education Supplies, IT/Office Supplies, Transport Supplies, Water/Sanitation Supplies	4,478	161,259	
Dandong Jinhui Trade Co Ltd	IT/Office Supplies, Medical Supplies/Equip., Water/Sanitation Supplies		440,490	
Dandong Zhongwei Ind. Trading Corp	Clothing/Footwear, Construction Supplies, Education Supplies, IT/Office Supplies, Medical Supplies/Equip., Other Goods, Staff Supplies, Transport Supplies, Water/Sanitation Supplies	4,659	1,108,675	
Fuya Time Electronics Co Ltd	Construction Services		1,052,435	
Gemini Global Ltd	Education Supplies, Identification/Signage			1,341,017
Guilin Pharmaceutical Co Ltd	Pharmaceuticals			5,586,124
Haier Electrical Appliances Corp Ltd	Cold Chain Equip.			303,363
Haier Medical & Laboratory Products Co Ltd	Cold Chain Equip., In-country Log./Warehousing Services			11,525,850
Hangzhou Cereals Oils & Food. Imp. & Exp.	Education Supplies, Identification/Signage, IT/Office Supplies, Medical Supplies/Equip., Water/Sanitation Supplies		1,251,314	2,596,367
ID Hudson Asia Ltd	Water/Sanitation Supplies			5,577,731
TI Co (Shanghai) Ltd	Education Supplies, Identification/Signage, Medical Supplies/Equip.	132,952		581,798
Jiaxing Topunion Import & Export	Identification/Signage		206,416	
Jinhua Fengyun Imp. & Exp. Trade Co	Communication Equip., Education Supplies, IT/Office Supplies, Medical Supplies/Equip.	4,111	214,860	
Jinhua Longtai Import & Export Trading	Education Supplies, Identification/Signage, IT/Office Supplies, Water/Sanitation Supplies		1,680,255	5,546,448
Maxleaf Stationery Ltd	Education Supplies			389,576
Manaray International Ltd	Madiaal Supplies/Equin			45 4 1 7 1

Medical Supplies/Equip.

UNICEF Supply Annual Report 2017

				Value (\$)
Supplier	Commodities/Services	Local	Country to country	International
Ningbo Binbin Stationery Co Ltd	Education Supplies		18,199	699,599
North China Pharmaceutical Co	Pharmaceuticals			1,279,307
Northern International Holding Co Ltd	Education Supplies, IT/Office Supplies	153,215		
Qingdao Narising Int. Trad. Co Ltd	Medical Supplies/Equip.			2,263,059
Reyoung Pharmaceutical Co Ltd	Pharmaceuticals			4,984,725
Rizhao Dongsheng Carpet Co Ltd	Education Supplies		107,712	
Shanghai Pentagonal Mart Co Ltd	In-country Log./Warehousing Services, Warehouse Supplies			991,753
Tianjin Wantex Import & Export	Education Supplies			617,762
Tianjin Yorkool International	Bednets/Insecticides			1,608,869
Top Sources Trading Ltd	Education Supplies, Identification/Signage			747,371
Xinjiang Int. Econ. Cooperation Corp	Communication Equip., Education Supplies, Medical Supplies/Equip., Printing, Water/Sanitation Supplies	65,049	85,793	
Zhejiang Daji Medical Instruments Co Ltd	IT/Office Supplies, Medical Supplies/Equip., Water/Sanitation Supplies	3,539	142,069	
Zhejiang Medicines & Health	Medical Supplies/Equip.	23,217	95,987	93,511
COLOMBIA				
21 Capital Management SAS	PR/Fund Raising Services	510,551		
Asia Microcomputadores Ltd	IT/Office Supplies	134,656		
Corporación Somos Más	Research/Surv./Mon./Eval. Services	116,628		
Econometria SA	Research/Surv./Mon./Eval. Services		120,000	1,189,976
Editorial Nomos SA	Comms./Design/Print. Services, Printing		123,173	
ErgoFitness Sas	PR/Fund Raising Services	189,744		
Global Fundraising SAS	PR/Fund Raising Services	229,294		
International Fundraising Colombia SAS	PR/Fund Raising Services	988,896		
Ivolucion	Business Admin. Services	33,031	116,700	
Netbangers	Business Admin. Services	178,370		
Nuevas Ediciones SA	Business Admin. Services, Comms./Design/Print. Services	262,784		
Nutricia Colombia Ltda	Nutrition Supplies			184,234
PHD Colombia SAS	PR/Fund Raising Services	216,488		
Ptesa	Business Admin. Services, PR/Fund Raising Services	189,502		
Somos Sostenibles SAS	PR/Fund Raising Services	102,110		
Ventas y Servicios SA	PR/Fund Raising Services	568,754		
Yelmo Confecciones EU	Clothing/Footwear, Water/Sanitation Supplies	117,313		
COMORES (THE)				
ECOTEC Sarl	In-country Log./Warehousing Services	111,435		
Société Comorienne De Prod. de Mat. et de Const.	Business Admin. Services, Construction Services	130,269		
COSTA RICA				
Analitica Marketing & Consulting	PR/Fund Raising Services	185,723		
CÔTE D'IVOIRE				
2TD	Construction Services	146,517		
Abeda Sarl	Construction Services, Water/Sanitation Services	367,389		
Agence Charlestown Location	In-country Log./Warehousing Services, IT/Office Supplies	157,301		
Association Nouvelle Psp Ci	In-country Log./Warehousing Services, Water/Sanitation Supplies	100,565	10.000	
Bolloré Africa Logistics Ci	In-country Log./Warehousing Services	1,831,491	13,866	
Deriksa	Construction Services	158,913		
Entreprise Kablan A Simone	Construction Services	125,856		
Ets Dream Maker	Facility Maint./Repair Services, IT/Office Supplies, Travel/Food/Lodging Services	269,755		
General Travaux Publics Cl	Construction Services, Water/Sanitation Services	117,792		
Grafica Ivoire	Agricultural Supplies, Communication Equip., Education Supplies, IT/Office Supplies, Printing	512,816		
Group 4 Securicor	Safety/Security Services	134,838		
Hooda Graphics	Comms./Design/Print. Services, Printing	213,229		
MTN Ci	Business Admin. Services, Comms./Design/Print. Services, Local Tech. Work. for Prog. Execution, Info./Comms. Tech. Services	172,439		

ANNEX 2 63

2017	UNICEE Supply Annual Report
201	UNICEF Supply Annual Report

				Value (\$)
Supplier	Commodities/Services	Local	Country to country	International
Ragasat	Info./Comms. Tech. Services	163,400		
Regroupement d'Activités Commercial	Water/Sanitation Services	573,945		
Secofic Sarl	Research/Surv./Mon./Eval. Services	208,900		
Services Air	In-country Log./Warehousing Services	1,085,543		
Société Stefa Sarl	Education Supplies, IT/Office Supplies, Medical Supplies/Equip., Shelter/Field Equip., Staff Supplies, Water/Sanitation Supplies	251,013		
Sodeico Sprl	Local Tech. Work. for Prog. Execution	1,710,637		
Sultani Hotel	Travel/Food/Lodging Services	129,000		
United States Contracting & Trading	Business Admin. Services, Communication Equip., IT/Office Supplies, Water/Sanitation Supplies	103,258		
VSI Afrique	Water/Sanitation Services	109,200		
DENMARK				
Ambu A/S	Medical Supplies/Equip.			1,315,749
Atea A/S	Cold Chain Equip., Communication Equip., IT/Office Supplies, Transport Supplies		698,682	12,564,644
Baltic Control Ltd Aarhus	QA/Lab./Insp. Services		159,528	
Canon Danmark A/S	IT/Office Supplies		51,249	267,363
Convatec Denmark Aps	Medical Supplies/Equip.			124,337
Copenhagen Global A/S	Transport Supplies			416,683
Damco International A/S	In-country Log./Warehousing Services, International Freight		2,650	10,891,019
Danimex Communication A/S	Business Admin. Services, Communication Equip., Info./Comms. Tech. Services		28,152	1,074,512
Danish Refugee Council	Research/Surv./Mon./Eval. Services		450,000	
Danoffice Aps	Communication Equip., Education Supplies, IT/Office Supplies		53,997	1,755,034
DHL Global Forwarding (Denmark) A/S	International Freight			1,918,212
Euro Health Group	Research/Surv./Mon./Eval. Services			323,895
Freeport Security Aps	Safety/Security Services			237,923
Fresenius Kabi	Pharmaceuticals			247,934
H Jessen Jürgensen A/S	Cold Chain Equip.			239,492
Jytas Projekt III Aps	Real Estate Services			835,390
Kjaer Group A/S	Transport Supplies			779,909
Kjoeller & Krogh A/S	Facility Maint./Repair Services			240,837
Kronlein Import & Export Agencies	Identification/Signage, Nutrition Supplies			750,556
	In-country Log./Warehousing Services, International Freight		1 617 016	
Kuehne & Nagel A/S	Pharmaceuticals		1,617,316	27,969,875
Lekapharm A/S				904,322
Panalpina Denmark	International Freight			2,706,117
Personale-Service Humanizer Aps	Local Tech. Work. for Prog. Execution		11 71 4	503,617
Peter Justesen Co A/S	Communication Equip., IT/Office Supplies		11,714	149,777
Scan Global Logistics A/S	In-country Log./Warehousing Services, International Freight		1,197,212	32,211,905
Scan Office A/S	IT/Office Supplies		4,255	112,557
Select Sport A/S	Education Supplies			271,879
Still Danmark A/S	In-country Log./Warehousing Services			283,225
Vestfrost A/S	Cold Chain Equip.			10,944,652
DJIBOUTI				
Entreprise Deksan	Education Supplies	253,763		
ECUADOR				
Contract Workplaces Ecuador	Construction Services	262,013		
Fradaban Corp Cia Ltda	PR/Fund Raising Services	208,395		
Global Fundraising Sac	PR/Fund Raising Services	147,400	21,178	
Newlogs New Logistics Services Cia	Travel/Food/Lodging Services	119,107		
EGYPT				
Bee Media Productions	Comms./Design/Print. Services	265,991		
EL SALVADOR				
ADEPRO SA de CV	Research/Surv./Mon./Eval. Services		188,000	
ERITREA				
Red Cross Society of Eritrea	Real Estate Services	152,551		

				Value (
Supplier	Commodities/Services	Local	Country to country	International
N-S2PO (Nouv. Soc. Pub. et Prom. par l'Objet)	Comms./Design/Print. Services, Education Supplies, Printing	479,336		
Saira International	Construction Services, Water/Sanitation Services	283,375		
SIPPI Investissement	Education Supplies	183,329		
Société Africaine de Forages Hydrauliques	Construction Services	437,490		
Société Bethel Construction	Construction Services	344,124		
Sodertour (Hotel President)	Travel/Food/Lodging Services	120,753		
CUBA				
Empretur	Travel/Food/Lodging Services	132,868		
CYPRUS				
Camp Operating Group Ltd	Construction Services, IT/Office Supplies, Travel/Food/Lodging Services		472,411	
Remedica Ltd	Pharmaceuticals			8,520,167
CZECHIA				
Papirny Brno AS	Education Supplies, Printing			310,052
SVOS spol sro	Transport			1,163,077
DEMOCRATIC PEOPLE'S REPUBLIC OF KOP	REA (THE)			
Hongkong Miaoxin Int. Trading Co Ltd	Clothing/Footwear, Communication Equip., Education Supplies, Printing, Transport Supplies, Water/Sanitation Supplies	151,627		
Korea Eurasia Trading Co	Fuel/Lubricants, In-country Log./Warehousing Services, IT/Office Supplies, Transport Supplies, Water/Sanitation Supplies	650,618		
SinBong Trading Co	Water/Sanitation Supplies	103,966		
DEMOCRATIC REPUBLIC OF THE CONGO (THE)			
Assistance Aux Communautes Demunies	Water/Sanitation Services	109,020		
Assistance Globale pour l'Ideale Sante	Water/Sanitation Services	222,017		
AT Services	In-country Log./Warehousing Services, Research/Surv./Mon./Eval. Services	348,731	17,834	
BM Office	Construction Services, Research/Surv./Mon./Eval. Services	214,300		
Bolloré Africa Logistics Pva	In-country Log./Warehousing Services	1,750,242		
CAPS Engineering Sarl	Water/Sanitation Services	444,650		
Delta Protection	IT/Office Supplies, Safety/Security Services	132,300		
Dematco Sarl	Construction Services	6,420,564		
Dev. par la Const. et l'Assainissement	Water/Sanitation Services	125,146		
EFET Sarl	Water/Sanitation Services	354,465		
Engen DRC	Fuel/Lubricants	148,291		
Entreprise de Genie Civil et de Forage	Water/Sanitation Services	493,798		
Etablissement Lofils	Local Tech. Work. for Prog. Execution, In-country Log./Warehousing Services, Travel/Food/Lodging Services	2,724,476		
Getraco	Construction Services, Water/Sanitation Services	1,388,452		
Graphic Systems	Comms./Design/Print. Services, Education Supplies, IT/Office Supplies, Medical Supplies/Equip., Printing	336,495		
Groupe Services	Facility Maint./Repair Services	195,556		
Groupe Transport Multimodal	In-country Log./Warehousing Services	395,074		
Hassons Et Freres	Medical Supplies/Equip., Water/Sanitation Supplies	159,564		
HP Gauff Ingenieure Gmbh & Co	Water/Sanitation Services	574,180		
Humanitarian Solutions for Country	Water/Sanitation Services	196,000		
Hydraulique pour Dev. Rurale	Water/Sanitation Services	369,600		
Hydro Distribution Equip de Forage	Water/Sanitation Supplies	104,857		
Immotex Congotex	Medical Supplies/Equip., Real Estate Services	1,147,865		
Instaprint	Comms./Design/Print. Services, Identification/Signage, IT/Office Supplies, Printing	144,184		
KPMG RDC	Research/Surv./Mon./Eval. Services	160,195		
M&M Consultants	Local Tech. Work. for Prog. Execution	296,574		
Maersk Congo RDC SA	In-country Log./Warehousing Services	160,600		
Maison Shambo	Business Admin. Services, In-country Log./Warehousing Services, Transport Supplies, Travel/Food/Lodging Services	109,643		
Prodimpex	Business Admin. Services, Medical Supplies/Equip., Transport Supplies	684,629		
Prog. de Rech. et d'Appui au Dev. Comm.	Water/Sanitation Services	465,100		

ANNEX 2 65

1/-		(Ψ)
va	lue	(\$)

UNICEF Supply Annual Report 2017

Supplier	Commodities/Services	Local	Country to country	International
UN Economic Commission for Africa	Comms./Design/Print. Services, Real Estate Services, Travel/Food/Lodging Services	506,724		
Variety Electro Mechanical Engineer	Water/Sanitation Services	1,252,660		
Wagtech Ethiopia	Water/Sanitation Supplies	301,555		
Yifredew Abreham Building & Water	Construction Services	175,849		
Yordanso Bahiru Manu. Off. & Hous. Furniture	Medical Supplies/Equip., Shelter/Field Equip.	184,480		
FIJI				
Fiji Development Bank	Real Estate Services	119,756		
Sofitel Fiji Resort & Spa	Travel/Food/Lodging Services	119,637		
FINLAND				
Naps Solar Systems Oy	Communication Equip.		87,922	1,877,810
Ра-Ни Оу	Medical Supplies/Equip.			868,528
Porkka Finland Oy	Cold Chain Equip., In-country Log./Warehousing Services			1,162,500
FRANCE				
Cayambe Partners	Research/Surv./Mon./Eval. Services		285,357	
Centre International	Research/Surv./Mon./Eval. Services		394,389	
Cepheid HBDC	Medical Supplies/Equip.			1,007,765
G Feron E De Clebsattel SA	Staff Supplies			1,177,935
HUMENSIS	Printing		986,279	
Hydroconseil	Business Admin. Services, Research/Surv./Mon./Eval. Services, Water/Sanitation Services		982,119	
IEC Telecom	Communication Equip., Info./Comms. Tech. Services		200,010	728,085
Labaronne-Citaf SAS	Water/Sanitation Supplies			468,781
Laboratoire Renaudin	Pharmaceuticals			1,544,883
Médécins Sans Frontières	Printing			136,364
Millipore	Water/Sanitation Supplies			518,650
Nutriset SAS	Nutrition Supplies, Pharmaceuticals			67,682,765
Prezioso Linjebygg	Facility Maint./Repair Services			152,220
Pronal SA	Water/Sanitation Supplies			146,651
Prospective Cooperation	Research/Surv./Mon./Eval. Services		125,471	
Qualé	Research/Surv./Mon./Eval. Services		139,800	
Renault Trucks	Transport Supplies		375,858	571,106
Sanofi Pasteur	Vaccines/Biologicals			96,920,950
Sanofi Winthrop Industrie	Pharmaceuticals			2,314,246
Société Civile Le Vif Du Sujet	Research/Surv./Mon./Eval. Services		226,232	
Sofip Export	Education Supplies, IT/Office Supplies		111,268	466,146
Sofreco	Research/Surv./Mon./Eval. Services		253,534	
Vergnet Hydro	Water/Sanitation Supplies			1,250,754
Zhendre SA	Cold Chain Equip., Facility Maint./Repair Services			1,182,586
GEORGIA				
The Universal Consulting	Business Admin. Services	253,818		
GERMANY				
Asantys Systems GmbH	Water/Sanitation Supplies			326,948
B Braun Melsungen AG	Pharmaceuticals			149,059
Bioanalyt	Business Admin. Services, Nutrition Supplies, Warehouse Supplies			125,026
Chempatex Medizinische Vertriebsges. mbH	Medical Supplies/Equip., Nutrition Supplies			1,773,287
DGfPI ev	Local Tech. Work. for Prog. Execution		415,644	
Farmingtons Automotive GmbH	Transport Supplies			918,786
Fleischhacker GmbH & Co KG	Medical Supplies/Equip.		296,659	2,894,158
Gwe Pumpenboese Gmbh	Water/Sanitation Supplies			102,781
Henke-Sass Wolf GmbH	Medical Supplies/Equip.			274,922
Hyserve GmbH & Co Kg	Water/Sanitation Supplies			240,285
Information Multimedia Communication	Comms./Design/Print. Services, Local Tech. Work. for Prog. Execution			254,982
KBI Kunststoffbeutel Produktions GmbH & Co	Pharmaceuticals			2,710,836

Supplier	Commodities/Services	Local	Country to country	Internationa	
Warsa Enterprises Plc	Safety/Security Services	138,486			
ETHIOPIA					
Abem Industries Plc	Water/Sanitation Supplies	365,903			
ABH Services Plc	Research/Surv./Mon./Eval. Services	820,958			
Adiamat Ethiopia Tour & Travel Agency	Travel/Food/Lodging Services	294,520			
Africa Printing Plc	Business Admin. Services, Printing	324,813			
Akakas Logistics PIc	In-country Log./Warehousing Services	187,721			
Ante Superfine Protection	Info./Comms. Tech. Services	117,783			
Argon Trading	Education Supplies, IT/Office Supplies, Medical Supplies/Equip., Nutrition Supplies	256,864			
Atlantic Freight Transport	In-country Log./Warehousing Services, Water/Sanitation Services	2,473,152			
Bags Family Construction	Shelter/Field Equip.	158,336			
Birtukan Tsegaye Yilma	Education Supplies, Medical Supplies/Equip., Printing	235,570			
loston Partners Plc / Kuriftu Resort Spa	Travel/Food/Lodging Services	109,268			
Center for Health & Development	Comms./Design/Print. Services	185,566			
Central Printing Press Plc	Education Supplies, Medical Supplies/Equip., Printing	302,116			
lab Development Research & Training Plc	Research/Surv./Mon./Eval. Services	141,316			
Dirirssa Alemayehu Building Construction	Construction Services, Facility Maint./Repair Services, In-country Log./Warehousing Services	128,791			
louble S Business Group	Shelter/Field Equip.	957,380			
idomias International Plc	Local Tech. Work. for Prog. Execution	159,491			
lixir Research & Consultancy Plc	Research/Surv./Mon./Eval. Services	141,051			
rmias Mergia General Contractor	Construction Services	643,821			
thio-Asian Industries Plc	Medical Supplies/Equip., Water/Sanitation Supplies	145,735			
edwin Transport & Construction Co		143,733			
ED Pvt Ltd Co	Travel/Food/Lodging Services				
	Printing	140,933			
Cojo Engineering	Construction Services	780,928			
laset Car Rental Agency	Travel/Food/Lodging Services	147,532			
lelena Soap Factory	Clothing/Footwear, IT/Office Supplies, Medical Supplies/Equip., Nutrition Supplies, Shelter/Field Equip., Water/Sanitation Supplies	756,843			
lilina Enriched Foods Plc	Nutrition Supplies, Other Goods, Printing	6,801,528	1,321,777		
lilton Addis Ababa	Travel/Food/Lodging Services	109,529			
lydro Construction & Engineering Co Ltd	Water/Sanitation Services	1,677,089			
onadd Consultancy Plc	Business Admin. Services, Local Tech. Work. for Prog. Execution	3,126,612			
Naky TX Trading	Education Supplies, IT/Office Supplies, Medical Supplies/Equip., Nutrition Supplies, Water/Sanitation Supplies	167,336			
Aandhana Industries Plc	Water/Sanitation Supplies	685,270			
Nekonnen Seid Pvt Freight	In-country Log./Warehousing Services	1,017,497			
Neseret Mekonnen Pvt Ent	Medical Supplies/Equip., Nutrition Supplies, Shelter/Field Equip., Staff Supplies, Water/Sanitation Supplies	137,622			
Iinistry of Communication & IT	Info./Comms. Tech. Services	120,030			
loenco	Facility Maint./Repair Services	108,783			
Nopix Film Production	Comms./Design/Print. Services	168,922			
lational Oil Ethiopia Plc	Fuel/Lubricants	196,423			
lew Generation Logistics & HR Man. Plc	Local Tech. Work. for Prog. Execution	483,469			
ligussie Fisseha Reda General Import	Real Estate Services	175,411			
lobi General Business Plc	Clothing/Footwear, In-country Log./Warehousing Services, IT/Office Supplies, Medical Supplies/Equip., Nutrition Supplies, Water/Sanitation Supplies	532,516			
Omo Car Rent & Tours	Travel/Food/Lodging Services	159,271			
Region 5 Transport & Construction	In-country Log./Warehousing Services, Travel/Food/Lodging Services	2,532,654			
Rehobot Printers Plc	Comms./Design/Print. Services, Medical Supplies/Equip., Printing	277,891			
Rift Valley Water Technology Plc	Water/Sanitation Supplies	261,601			
Roto Tanks Plc	Water/Sanitation Supplies	233,175			
AK Business & Personal Development	Local Tech. Work. for Prog. Execution	2,622,109			
rust Protection & Personnel Service Plc	Safety/Security Services	156,489			

ANNEX 2 67

UNICEF Supply Annual Report 2017

Supplier	Commodities/Services	Local	Country to country	International
Klean-X Sa	Facility Maint./Repair Services	118,395	to country	
L'Institut Haïtien de Form. en Sci. de l'Ed.	Local Tech. Work. for Prog. Execution	114,532		
Meds & Food for Kids in Haiti	Nutrition Supplies	654,311		798,700
Office Star	Communication Equip., Education Supplies, IT/Office Supplies, Printing	102,776		
PAP Securité Services	Safety/Security Services	128,700		
Petrogaz Haiti SA	Facility Maint./Repair Services	197,789		
Société Tech. d'Arch. et d'Ingenierie	Water/Sanitation Services	412,520		
Socoprosa	Travel/Food/Lodging Services	119,396		
Sodec International	Local Tech. Work. for Prog. Execution	203,812		
Sogeplast SA	Education Supplies	142,800		
Total Haiti SA	Fuel/Lubricants	106,431		
HUNGARY				
Jobsgarden-ITJobs	Local Tech. Work. for Prog. Execution			359,431
Pulilab Studio Kft	Info./Comms. Tech. Services			252,000
T Systems Hungary Ltd	Info./Comms. Tech. Services			129,592
INDIA				120,002
Advantage Services	Travel/Food/Lodging Services	248,634		
Ajanta Pharma Ltd	Pharmaceuticals	210,001		1,312,082
Ajay Industrial Corp	Water/Sanitation Supplies		17,600	1,786,085
AOV International	Cold Chain Equip.		17,000	176,657
Apex International	Cold Chain Equip., Facility Maint./Repair Services	4,961		247,867
Ashirbad Inf. Ser. & Facilities Man. Pvt Ltd	Facility Maint./Repair Services	207,462		217,007
Aurobindo Pharma Ltd	Pharmaceuticals	207,402		4,791,427
Avalon Information Systems Pvt Ltd	Business Admin. Services, Info./Comms. Tech. Services,	154,520		7,701,727
Avaion mornation bysteins i vi Eta	Research/Surv./Mon./Eval. Services	134,320		
Bharat Biotech International Ltd	Vaccines/Biologicals			24,727,248
Bharti Airtel Ltd	Info./Comms. Tech. Services	106,564		
Blow Kings	Cold Chain Equip.			789,523
Cadila Pharmaceuticals Ltd	Pharmaceuticals			204,000
Calibre Chemicals Pvt Ltd	Nutrition Supplies			462,500
Catalyst Management	Comms./Design/Print. Services, Research/Surv./Mon./Eval. Services	71,238	59,888	
Cipla Ltd	Pharmaceuticals			4,075,579
Compact India Pvt Ltd	Nutrition Supplies			2,324,623
Corporate Housekeeping Services	Facility Maint./Repair Services	177,973		
CreativeID Communication Pvt Ltd	Comms./Design/Print. Services, Research/Surv./Mon./Eval. Services	146,236		
Datamatics Global Services Ltd	Info./Comms. Tech. Services			1,700,760
Deloitte Haskins & Sells Llp	Research/Surv./Mon./Eval. Services		71,973	993,914
Dentsu Aegis Network India Pvt Ltd	Comms./Design/Print. Services	293,295		
DGM India Internet Marketing	Comms./Design/Print. Services, PR/Fund Raising Services	419,610		
Dhan Raj Mehra & Co	Education Supplies	138,349		
Dull Boy Jack Productions	Comms./Design/Print. Services	124,211		
Embee Software Pvt Ltd	Info./Comms. Tech. Services	138,057		
Emcure Pharmaceuticals Ltd	Pharmaceuticals			2,575,828
E-Zest Solutions Ltd	Info./Comms. Tech. Services			1,580,080
FDC Ltd	Pharmaceuticals			478,456
G4S Secure Solutions (India)	Safety/Security Services	708,032		
Galentic Pharma (India) Pvt Ltd	Pharmaceuticals			1,390,831
Gland Pharma Ltd	Pharmaceuticals			716,633
Green Signal Bio Pharma Pvt Ltd	Vaccines/Biologicals			2,747,772
Haffkine Bio-Pharmaceutical Corp	Vaccines/Biologicals			1,309,765
HCL Technologies Ltd	Info./Comms. Tech. Services			337,554
Hetero Labs Ltd	Pharmaceuticals			10,746,499
Hindustan Syringes & Medical	Medical Supplies/Equip.			8,989,548

	I				
Supplier	Commodities/Services	Local	Country	Value (\$	
			to country	E 000 000	
KD Medical GmbH Hospital Products	Medical Supplies/Equip.			5,229,939	
Lomapharm Rudolf Lohmann GmbH KG	Pharmaceuticals			12,073,931	
M Schilling GmbH	Medical Supplies/Equip.		440.044	109,500	
Mannheimer Zentrum fur Evaluation	Research/Surv./Mon./Eval. Services		416,944	100.151	
Maycoach & Co	Local Tech. Work. for Prog. Execution			439,151	
MP Biomedicals Germany GmbH	Medical Supplies/Equip.			140,599	
Pons Gmbh	Education Supplies			101,104	
Promens Packaging GmbH	Water/Sanitation Supplies			1,575,251	
Seca GmbH & Co KG	Nutrition Supplies			6,474,851	
Smurfit Kappa GmbH	Warehouse Supplies			483,182	
Solar23 Gmbh	Water/Sanitation Supplies			297,588	
Tintometer GmbH	Water/Sanitation Supplies			456,779	
Troge Medical GmbH	Medical Supplies/Equip.			136,206	
GHANA					
Abdullahi AS Ltd	Business Admin. Services, Transport Supplies	119,140			
Associates for Change	Business Admin. Services	127,129			
Callprint Ltd	Printing	124,186			
Falcon Engineering Ltd	Research/Surv./Mon./Eval. Services		132,000		
Inst. of Stat., Soc. & Econ. Research	Research/Surv./Mon./Eval. Services	170,668			
Law & Development Associates	Research/Surv./Mon./Eval. Services	233,635			
TNS RMS International Ghana Ltd	Research/Surv./Mon./Eval. Services	183,379			
GREECE					
Demo SA Pharmaceutical Industry	Pharmaceuticals			5,602,155	
Quality & Reliability Sa	Info./Comms. Tech. Services		122,421	-,,	
GUATEMALA			,		
EDYMA SA	Real Estate Services	256,744			
Inst. de Nutrición de Centro América y Panamá	Research/Surv./Mon./Eval. Services	81,929	51,560		
GUINEA		01,020	01,000		
Akrah Mahmoud	Facility Maint./Repair Services, Real Estate Services	237,388			
AMA Guinee	Water/Sanitation Services	105,154			
Areeba Guinee	Info./Comms. Tech. Services				
		112,719			
Comite National de la Croix Rouge Guinée	Business Admin. Services	159,482			
Compagnie De Geo-Ingenierie De Chine	Water/Sanitation Services	1,255,987			
EDF	Construction Services	435,116			
Total Guinee	Fuel/Lubricants	138,662			
UNDP Guinea	Local Tech. Work. for Prog. Execution, Travel/Food/Lodging Services	117,028			
Zatco GC Sarl	Business Admin. Services, Facility Maint./Repair Services, In-country Log./Warehousing Services	253,614			
GUINEA-BISSAU					
Ascon Lda	Construction Services	237,520			
Ercano	Construction Services, In-country Log./Warehousing Services	633,334			
Hydro-genie Sarl	Construction Services	109,572			
Stenaks Trading & Shipping Bv	Construction Services	240,668			
Vida Solar Sarl	Construction Services, Facility Maint./Repair Services	491,145			
HAITI					
Acra Petionville	Clothing/Footwear, Education Supplies, Water/Sanitation Supplies	105,528			
Best Deal Car Rental	Travel/Food/Lodging Services	123,405			
Centre d'Education et d'Int. Soc.	Research/Surv./Mon./Eval. Services	114,971			
Compagnie De Distribution	Water/Sanitation Supplies	121,968			
ESA Consultance	Research/Surv./Mon./Eval. Services	319,145			
G4 Construction	Research/Surv./Mon./Eval. Services	344,032			
Haiti International Forwarding	In-country Log./Warehousing Services, Warehouse Supplies	351,432			
Imprimerie Le Natal	Comms./Design/Print. Services, IT/Office Supplies, Printing	102,446			
	Jan Stranger Strang				

ANNEX 2 69

UNICEF Supply /	Annual Report 2017
-----------------	--------------------

Supplier	Commodities/Services	Local	Country to country	International	
Siddha Development Research	Local Tech. Work. for Prog. Execution, Info./Comms. Tech. Services, Research/Surv./Mon./Eval. Services	174,727			
Sirmaxo Chemicals Pvt Ltd	Pharmaceuticals			908,000	
Span Communications	Travel/Food/Lodging Services	171,230			
Span Pumps Pvt Ltd	Water/Sanitation Supplies			2,147,608	
SPC Management Services	Local Tech. Work. for Prog. Execution	2,771,560			
Sports Land Overseas Pvt Ltd	Education Supplies	49,571		100,992	
Stericat Gutstrings Pvt Ltd	Medical Supplies/Equip.			205,800	
Strategic Alliance Management Services Pvt Ltd	Local Tech. Work. for Prog. Execution	4,610,552			
Streamflow Polyweave Pvt Ltd	Shelter/Field Equip.			186,390	
Strides Arcolab Ltd	Pharmaceuticals			749,499	
Sun Pharmaceutical Industries Ltd	Pharmaceuticals			2,343,022	
Suru International Pvt Ltd	Medical Supplies/Equip.			314,274	
Surya Surgical Industries	Medical Supplies/Equip.			147,793	
Sutures India Pvt Ltd	Medical Supplies/Equip.			925,461	
Syrex Infoservices India	PR/Fund Raising Services	205,289			
Tagros Chemicals India Ltd	Bednets/Insecticides			298,500	
Techno Relief Overseas India Pvt Ltd	Warehouse Supplies, Water/Sanitation Supplies			171,310	
Thinktel Solutions India Pvt Ltd	PR/Fund Raising Services	1,224,060			
Toyota Kirloskar Motor Pvt Ltd	Transport Supplies	247,163			
Tulip Diagnostics Pvt Ltd	Medical Supplies/Equip.			422,178	
TÜV SÜD South Asia Pvt Ltd	Comms./Design/Print. Services, Finance/Insur. Services, QA/Lab./Insp. Services, Research/Surv./Mon./Eval. Services	154,929			
United Poly Engineering Pvt Ltd	Medical Supplies/Equip.			623,478	
VKA Polymers Pvt Ltd	Bednets/Insecticides			2,956,914	
INDONESIA					
Pt Bariz Raya Printing	Education Supplies, Identification/Signage, IT/Office Supplies, Printing	118,102			
Pt Bio Farma (Persero)	Vaccines/Biologicals			26,928,658	
Pt Jakarta Land	Real Estate Services	338,467			
Pt Kddi Indonesia	Communication Equip., Info./Comms. Tech. Services, IT/Office Supplies	169,021			
Pt Leverate Services Indonesia	PR/Fund Raising Services	242,470			
Pt Mahkota Mas Insan Persada	Research/Surv./Mon./Eval. Services	102,963			
Pt Myriad	Research/Surv./Mon./Eval. Services	131,446			
Pt Sandi Jasa Estika	Facility Maint./Repair Services, Safety/Security Services	129,749			
IRAN (ISLAMIC REPUBLIC OF)					
Ali Akbar Hosseini Landlord	Real Estate Services		262,000		
Barin Pendar Co	Facility Maint./Repair Services	123,163			
Sanaye Amouzeshi Co	Education Supplies	340,205			
Tajhizat Madares Iran Co	IT/Office Supplies	149,660			
IRAQ					
Al Adham Engineering Serv. Co Ltd	Clothing/Footwear, Education Supplies, Facility Maint./Repair Services, Identification/Signage, IT/Office Supplies, Shelter/Field Equip.	855,148			
Al Munshed Group	Finance/Insur. Services	1,092,492			
Al Raneen for General Contracts Ltd	Construction Services, Water/Sanitation Supplies	329,930			
Al Rasol Co	Construction Services	1,647,195			
Al Sami General Trade Co Ltd	Local Tech. Work. for Prog. Execution, Water/Sanitation Supplies	3,090,350			
Ali Idan Khalf Wadi Al Sawab Co	Construction Supplies	281,550			
Al-Taj Al-Murasa'A Co	In-country Log./Warehousing Services, Travel/Food/Lodging Services	1,227,241			
Anhar Sahl Al Khasib Co	Construction Services	308,732			
AVESTA Co	Construction Services	1,127,500			
Avrest Co	Communication Equip., Education Supplies, IT/Office Supplies, Medical Supplies/Equip., Nutrition Supplies, Shelter/Field Equip., Staff Supplies, Water/Sanitation Supplies	186,736			
Babylon Warwick Hotel	Comms./Design/Print. Services, Travel/Food/Lodging Services	140,070			
Bawan Co	Construction Services, Shelter/Field Equip., Water/Sanitation Supplies	757,021			

Supplier	Commodities/Services	Local	Country to country	International		
Hindustan Thompson Associates Pvt	Comms./Design/Print. Services	201,169				
ICE Integrated Conference	Travel/Food/Lodging Services	215,900				
IGI Marketcare	Business Admin. Services	101,889				
IMRB International	Research/Surv./Mon./Eval. Services	242,603				
INDEBO India Pvt Ltd	Travel/Food/Lodging Services	422,815				
Intas Pharmaceuticals Ltd	Pharmaceuticals			265,104		
Ipca Laboratories Ltd	Pharmaceuticals			1,233,202		
IPE Global Pvt Ltd	Business Admin. Services, Comms./Design/Print. Services, Local Tech. Work. for Prog. Execution, Research/Surv./Mon./Eval. Services	6,560,672	303,442			
J Mitra & Co Ltd	Medical Supplies/Equip.			1,605,695		
John Snow India Pvt Ltd	Research/Surv./Mon./Eval. Services	130,842				
Kaapro Management Solutions Pvt Ltd	Local Tech. Work. for Prog. Execution	890,028				
Kaira District Co-operative	Nutrition Supplies			1,160,192		
Kanam Latex Industries Pvt Ltd	Medical Supplies/Equip.			358,952		
KK Nag Ltd	Water/Sanitation Supplies			630,389		
Larsen & Toubro Ltd	Real Estate Services	104,804				
LG Patsons Engineering Pvt Ltd	IT/Office Supplies, Water/Sanitation Supplies		968,441			
Macleods Pharmaceuticals Ltd	Pharmaceuticals			2,810,679		
Medicare Industries	Water/Sanitation Supplies			151,400		
Medopharm	Pharmaceuticals			7,092,892		
Meera & Ceiko Pumps Pvt Ltd	Water/Sanitation Supplies			810,493		
Mepro Pharmaceuticals Pvt Ltd	Pharmaceuticals			3,152,435		
Micro Labs Ltd	Pharmaceuticals			7,656,478		
Milan Laboratories (India) Pvt Ltd	Pharmaceuticals			2,010,917		
Mylan Laboratories Ltd	Pharmaceuticals			10,671,906		
N R Management Consultants India	Research/Surv./Mon./Eval. Services	203.026		10,071,300		
Narang Medical Ltd	Medical Supplies/Equip.	200,020		799,813		
Network for Eng. & Econ. Res. & Man.	Research/Surv./Mon./Eval. Services	810,334		/ 33,013		
-	Business Admin. Services, Comms./Design/Print. Services,	339,190				
New Concept Information Systems	Local Tech. Work. for Prog. Execution					
New Dilip & Co	Identification/Signage	170,922				
Nielsen (India) Pvt Ltd	Research/Surv./Mon./Eval. Services	366,449				
Nikhil Offset	Comms./Design/Print. Services	130,905				
Nilkamal Ltd	Cold Chain Equip.			285,371		
Nuflower Foods & Nutrition Pvt Ltd	Nutrition Supplies			2,163,541		
Nutrivita Foods Pvt Ltd	Nutrition Supplies			2,848,277		
Ogilvy & Mather Pvt Ltd	Comms./Design/Print. Services	441,750				
Orchid Biomedical Systems	Medical Supplies/Equip.			356,238		
Panacea Biotec Ltd	Vaccines/Biologicals			12,236,000		
Perfect Arts	Facility Maint./Repair Services	367,236				
Piramal Enterprises Ltd	Nutrition Supplies, Pharmaceuticals			5,147,569		
Poddar Screen Printers	Identification/Signage	293,501				
Population Council India	Research/Surv./Mon./Eval. Services	1,075,540				
Pragati Development Consulting	Local Tech. Work. for Prog. Execution	4,359,098				
Pratibha Press & Multimedia Pvt Ltd	Comms./Design/Print. Services, Printing	230,178				
Premier Medical Corp Ltd	Medical Supplies/Equip.			186,533		
Primove Infrastructure	Local Tech. Work. for Prog. Execution	143,269				
Priyanka (India) Pvt Ltd	Education Supplies	111,575				
RB Lamination Industries Pvt Ltd	Comms./Design/Print. Services	362,115				
RN Laboratories Pvt Ltd	Pharmaceuticals			341,902		
Rouge Communications	Business Admin. Services, Comms./Design/Print. Services	329,216	35,746			
Sagar Electricals	Cold Chain Equip.		- 5,7 . 5	234,569		
	Other Goods, Vaccines/Biologicals			292,600,526		
Serum Institute of India Ltd						

ANNEX 2 71

Supplier	Commodities/Services	Local	Country to country	International
INTEGRA AES Srl	Construction Services		to ocurrery	612,500
Lattanzio Advisory SpA	Research/Surv./Mon./Eval. Services		160,704	
Nuova Industrie Biscotti Crich SpA	Nutrition Supplies			1,909,489
Pharmatex Italia Srl	Pharmaceuticals			469,544
Planet Srl	Info./Comms. Tech. Services, Research/Surv./Mon./Eval. Services			138,775
Sollazzini Srl	Facility Maint./Repair Services			109,837
World Food Programme UNHRD	Local Tech. Work. for Prog. Execution, In-country Log./Warehousing Services, Shelter/Field Equip., Transport Supplies, Water/Sanitation Supplies		91,235	65,740
JAMAICA				
Jamaica Property Co Ltd	Real Estate Services	154,627		
JAPAN				
J Gerber & Co (Japan) Ltd	Transport Supplies		167,445	2,336,249
Japan BCG Laboratory	Vaccines/Biologicals, Warehouse Supplies			3,517,756
K Arano & Co Ltd	Transport Supplies			583,046
Foyota Motor Corp	Transport Supplies			606,952
JORDAN				
Advanced Furniture Industry Co Ltd	IT/Office Supplies, Warehouse Supplies	183,475		
Aesop Marketing	PR/Fund Raising Services	217,514		
Al Nabe Al Safi Contracting Co	Construction Services	729,317		
Al Quds Education Training & Consultancy	Local Tech. Work. for Prog. Execution	643,788		
Alfaris Est For General Contracting	Water/Sanitation Services	910,876		
Arab Technical Group	IT/Office Supplies	155,198		
Aramex Jordan Ltd	In-country Log./Warehousing Services	298,675	1,943	
Archiarts	Comms./Design/Print. Services, Printing	1,180,963	1,010	
Business Development Center	Finance/Insur. Services	5,733,819		
Construction Experts Co	Water/Sanitation Services	710,865		
Eastern Mediterranean Pub. Health Net.	Research/Surv./Mon./Eval. Services	264,546		
Economic & Social Association	Local Tech. Work. for Prog. Execution	2,118,869		
Efrah & Emrah Educational Supplies	Education Supplies, IT/Office Supplies, Medical Supplies/Equip.	247,887		
Engineering Values Contracting	Construction Services	464,398		
Gama Engineering & Contracting	Construction Services	1,326,593		
General Computers & Electronics Co		260,813	216,815	
MDAD Co	IT/Office Supplies		210,013	
INIDAD CO Issa Jarad Tarawneh & Partner Co	Travel/Food/Lodging Services, Water/Sanitation Services Construction Services	2,347,839		
Jordan Modern Oil & Fuel Services	Business Admin. Services, Communication Equip., Fuel/Lubricants,	407,697 256,360		
	Local Tech. Work. for Prog. Execution, In-country Log./Warehousing Services Construction Services, IT/Office Supplies, Shelter/Field Equip.,			
Jordan Pioneer for Metal Industry	Water/Sanitation Supplies	895,414		
Kharabeesh For Design	Business Admin. Services	140,466	00.000	
Kuehne & Nagel Jordan	In-country Log./Warehousing Services	689,041	89,329	
Loyalty Support Services	Water/Sanitation Services	4,330,138		
Luminus for Film Making & Media	Comms./Design/Print. Services	490,403		
Maani & Partners Furniture Co	IT/Office Supplies	437,973	947	
Mid Contracting Co	Construction Services	21,502,463		
Mindset	Business Admin. Services, Research/Surv./Mon./Eval. Services	808,969		
Nahda Printing Press Co	Comms./Design/Print. Services, Education Supplies	180,788	7,133	
Naser Irshaidat & Sons Contracting	Water/Sanitation Services	496,700		
National Children's Museum Society	Business Admin. Services	137,224		
New Day For Logistics Services	Shelter/Field Equip., Water/Sanitation Services	244,011		
Nimer AI Lawzi & Partners Contracting	Construction Services	344,255		
Noor AI Hussein Foundation	Business Admin. Services	124,614		
Drange Jordan	Info./Comms. Tech. Services	1,800,847		
Dsama Mjahed Office Furniture Est.	IT/Office Supplies, Transport Supplies	297,855		
Performance for Trade Services Co	Research/Surv./Mon./Eval. Services	534,795		

				Value (\$
Supplier	Commodities/Services	Local	Country to country	International
Baz Co	Clothing/Footwear, IT/Office Supplies, Medical Supplies/Equip., Water/Sanitation Supplies	3,828,535		
Belad Al Nasser Co	Clothing/Footwear, Construction Supplies, Construction Services, Education Supplies, IT/Office Supplies, Medical Supplies/Equip., Water/Sanitation Supplies	856,850		
Beza Co	Construction Services, Water/Sanitation Supplies, Water/Sanitation Services	4,241,740		
Busriyan Co	Construction, Construction Services	804,547		
Dan Print Co	Printing	239,306		
Dubai Co for General Contracts	Construction Services, Water/Sanitation Supplies	1,003,665		
Galiawa Group	IT/Office Supplies, Shelter/Field Equip., Staff Supplies, Water/Sanitation Supplies	191,095		
Glitter Co for Advertising	Comms./Design/Print. Services	505,227		
Grdarasha Co	Construction Services	319,240		
Harvest Co Nashwan Majid Abdul	Water/Sanitation Supplies	206,495		
High Tech for Information & Technology	IT/Office Supplies	107,453		
Hoshang Co	Cold Chain Equip., Construction Supplies, Education Supplies, IT/Office Supplies, Shelter/Field Equip., Water/Sanitation Supplies	162,697		
Iraq Sport Co	Clothing/Footwear	729,720		
Iraq Wallet Co	Finance/Insur. Services	2,610,012		
Kani Water Plant	Water/Sanitation Supplies	273,142		
Khonaysser & Co Sal	IT/Office Supplies, Water/Sanitation Supplies	224,150		
Legend Lands LIs Group	Info./Comms. Tech. Services	140,000		
Loeloea Dejla Co	Construction Services	144,636		
Maziland Co for Reconst. & Housing Ltd	Real Estate Services	248,000		
ORE Plastic Ltd	Water/Sanitation Supplies	328,268		
Salar Prefab	Construction Supplies, Staff Supplies, Water/Sanitation Supplies	3,862,405		
Samman & Co Public Accountants	Research/Surv./Mon./Eval. Services	161,938		
SAS Automotive Services Co	Business Admin. Services, Transport Supplies	178,500		
Seamax Co	Construction Supplies, Shelter/Field Equip., Water/Sanitation Supplies	261,851		
Seever Co	IT/Office Supplies, Water/Sanitation Supplies	192,130		
Shad Co	In-country Log./Warehousing Services, Travel/Food/Lodging Services	697,575		
Sharany Co	Construction Services	337,489		
Shorsh Sinjawe Co	Construction Supplies, Construction Services, Staff Supplies	995,457		
Sidra Al-Muntaha for Computers	IT/Office Supplies, Printing	346,715		
Tekkon Engineering Construction	Water/Sanitation Supplies	4,249,210		
Transition International	Business Admin. Services	13,000	99,903	
West Co	Education Supplies, Water/Sanitation Supplies	1,505,000	55,505	
Zereen Co Bakr Salo	Education Supplies, IT/Office Supplies, Shelter/Field Equip., Water/Sanitation Supplies	770,753		
IRELAND				
Alere International Ltd	Medical Supplies/Equip.			6,104,216
Avenir Analytics	Research/Surv./Mon./Eval. Services		139,499	5,151,210
Medentech Ltd	Water/Sanitation Supplies		100,400	2,776,763
SRI Executive Search	Local Tech. Work. for Prog. Execution			2,770,703
Trinity Biotech	Medical Supplies/Equip.			120,403
ISRAEL	weater oupmes Lyap.			120,403
Julie Pudlowski Consulting	Comms./Design/Print. Services, Printing		444,134	
ITALY	Contines, Design, Frint, Cervices, Frinkling		444,134	
Beltapharm SpA	Pharmaceuticals			108,945
Biologici Italia Laboratories Srl	Pharmaceuticals			108,945
Coelmo Srl			4 070	
	Business Admin. Services, Water/Sanitation Supplies		4,878	303,232
Fazzini Srl	Medical Supplies/Equip., Nutrition Supplies			1,251,063
Ferrino & Co SpA	Shelter/Field Equip.			742,125
Fulton Medicinali SpA	Pharmaceuticals			511,778
Industria Farma. Galenica Senese Srl	Pharmaceuticals			180,585

UNICEF Supply Annual Report 2017

				Value (\$)
Supplier	Commodities/Services	Local	Country to country	International
Tertiary Consulting Engineers Ltd	Construction Services			228,872
The Standard Group Ltd	Comms./Design/Print. Services, Printing, PR/Fund Raising Services, Water/Sanitation Services	132,226	4,353	
Universal Corp Ltd	Pharmaceuticals			5,670,808
UNON (UN Office at Nairobi)	IT/Office Supplies, Real Estate Services	518,830	345,664	
Vestergaard Africa Ltd	Research/Surv./Mon./Eval. Services, Water/Sanitation Supplies	350,735	177,800	
World Food Programme (Somalia)	In-country Log./Warehousing Services		1,156,085	
LAO PEOPLE'S DEMOCRATIC REPUBLIC (THE)			
Kappha Lao-Swiss Co Ltd	Construction Services	195,772		
Lao Ford City Co Ltd	Transport Supplies	240,689		
Phetpaseuth Construction Co Ltd	Construction Services	176,835		
Santiphab Suzuki Lao Factory	Transport Supplies	119,402		
Somxayphatthana Construction Co Ltd	Construction Services	167,530		
Xaysombath Construction Ltd	Construction Services	123,465		
LEBANON				
Abdulwahed Chehab Consulting	Construction Services	111,950		
ABOU DIB for Engineering & Construction	Construction Services	3,101,593		
Advanced Car	Travel/Food/Lodging Services	116,491		
Agility Logistics Lebanon SAL	In-country Log./Warehousing Services, Warehouse Supplies	318,921		
Al Diyar International Co Sarl	Medical Supplies/Equip.	387,271		
Al Madar	Research/Surv./Mon./Eval. Services, Water/Sanitation Services	2,091,715		
Al Moustafa for Trading & Contracting	Water/Sanitation Services	227,380		
Al Oula International Co Sarl	Water/Sanitation Services	1,005,250		
Al Rawan for Gen. Contracting & Trading Sarl	Water/Sanitation Services	1,583,824		
All Transport Agency	In-country Log./Warehousing Services	295,000	6,112	
Antonios Projects Sal	Real Estate Services	421,344		
Arab Printing Press Sal	Education Supplies, IT/Office Supplies, Printing	138,790		515,735
Bakhos Electric	Business Admin. Services		133,775	
Berytus Construction & Development	Construction Services	2,891,577		
Bio Diagnostic	Medical Supplies/Equip.	177,927		
Boustany United Machineries Co Sal	Business Admin. Services, IT/Office Supplies, Printing, Transport Supplies	110,196		
Bureau Technique pour le Dev.	Business Admin. Services, Water/Sanitation Services	335,050		
Business Services Office Sarl	Local Tech. Work. for Prog. Execution	851,993		
Connecting Research to Development	Research/Surv./Mon./Eval. Services	197,227		
Construction Services Co Sarl	Construction Services	172,174		
Consultation & Research Institute	Research/Surv./Mon./Eval. Services	119,250		
Danash Contracting & Trading Co	Construction Services, Water/Sanitation Services	1,947,098		
Engineering & Building Co	Construction Services	2,135,350		
Fairco International Sal	Education Supplies, IT/Office Supplies	3,019,084		
Gezairi Transport Sal	In-country Log./Warehousing Services	554,308	3,025	
Gilar Sarl	Education Supplies, IT/Office Supplies, Printing	1,596,995		
H&C Leo Burnett	Comms./Design/Print. Services	379,581		
Hachem & Sons Sarl	Construction Services	705,879		
Haddad Enterprises	Clothing/Footwear	5,000		1,611,189
Hattab Bros Engineering Est	Water/Sanitation Services	3,505,310		.,,
Haykal Plast Sarl	Water/Sanitation Supplies	615,211		
HICON Sarl	Construction Services	921,007		
Infopro	Research/Surv./Mon./Eval. Services	234,013		
ISOPACK Sarl	Construction Services	2,020,316		
Lebanese German Tanks Co Sarl	Water/Sanitation Supplies	453,492		
Medco	Fuel/Lubricants, IT/Office Supplies	2,027,834	5,000	
Medilab Sarl	Medical Supplies/Equip.	162,988	3,000	
Memac Ogilvy	Comms./Design/Print. Services	642,380	49,590	
wonde ognvy	Comma./ Design/1 mit. Services	042,300	43,390	

				Value (
Supplier	Commodities/Services	Local	Country to country	International
Prefabricated Buildings Co	Construction Supplies, Construction Services, Warehouse Supplies, Water/Sanitation Supplies	1,762,357		
PricewaterhouseCoopers Jordan	Local Tech. Work. for Prog. Execution, Research/Surv./Mon./Eval. Services	350,395	257,735	
ublic Warehousing Co	In-country Log./Warehousing Services	238,613		
amama'A Office Supplier	Education Supplies, IT/Office Supplies	691,547	1,160	
atellite Car Co (Budget)	Business Admin. Services, Transport Supplies, Travel/Food/Lodging Services	300,874	15,756	
corpion for Defence & Security	Safety/Security Services	344,789		
hark for Security & Armed Protection	Safety/Security Services	253,669		
ite Group for Services & Well Drilling Co	Water/Sanitation Services	1,326,958		
Specialized Co for Trade Services	Clothing/Footwear, Education Supplies, In-country Log./Warehousing Services, Shelter/Field Equip., Warehouse Supplies, Water/Sanitation Supplies	1,203,623	137,996	1,685,886
echnical Arab Contracting Group	Construction Services	627,381		
o Excel Consulting	Business Admin. Services	179,266		
otal Jordan	Fuel/Lubricants	175,116		
(AZAKHSTAN				
Action Global Communications Ltd	Comms./Design/Print. Services	153,566		
ilaxoSmithKline Kazakhstan Llp	Pharmaceuticals			1,227,50
iva Pharm Llp	Pharmaceuticals			198,23
ENYA				
frica Educational Trust	Research/Surv./Mon./Eval. Services		429,937	
frican Population & Health Research	Research/Surv./Mon./Eval. Services	299,808		
rtemis Outsourcing Ltd	Local Tech. Work. for Prog. Execution	293,895		
wale Enterprises Ltd	In-country Log./Warehousing Services	284,373	2,174	
aker Tilly Merali's	Research/Surv./Mon./Eval. Services	71,070	471,493	
ilmark Groups Ltd	Construction Services, Water/Sanitation Supplies	330,510	3,000,886	
rooklyn Economic Consulting Ltd	Research/Surv./Mon./Eval. Services	68,700	200,000	
harles Kabuthu & Partners	Business Admin. Services, Research/Surv./Mon./Eval. Services		121,000	
olourprint Ltd	Comms./Design/Print. Services, Printing	253,974		
liamond Chemicals Ltd	Water/Sanitation Supplies	10,396	180,262	
urqan Trading & Transporation Co	Business Admin. Services, In-country Log./Warehousing Services		1,872,326	
nfinity Development Ltd	Construction Services		249,000	
nsta Products (EPZ) Ltd	Nutrition Supplies			26,561,75
ntermedia Development Consultants	Comms./Design/Print. Services		116,050	
ntersos	In-country Log./Warehousing Services		284,151	
uehne & Nagel Ltd	In-country Log./Warehousing Services	430,467	2,533,403	
onghorn Publishers Kenya	Comms./Design/Print. Services		1,535,000	
lation Media Group Ltd	Comms./Design/Print. Services, Printing, Water/Sanitation Services	96,800	4,795	
Iorwegian Refugee Council	Business Admin. Services, Comms./Design/Print. Services		185,385	
Ina Kenya Ltd	Business Admin. Services, Info./Comms. Tech. Services, Research/Surv./Mon./Eval. Services		117,495	
ricewaterhouseCoopers Ltd	Research/Surv./Mon./Eval. Services	185,630	20,613	
leliefline Kenya Ltd	Shelter/Field Equip., Water/Sanitation Supplies	198,810		
hoem Investment Ltd	Research/Surv./Mon./Eval. Services		382,205	
lift Valley Institute	Local Tech. Work. for Prog. Execution		245,201	
oyal Media Services Ltd	Comms./Design/Print. Services	179,027		
amuel Hall Consulting	Research/Surv./Mon./Eval. Services		169,780	
carlet Procures & Printers	Comms./Design/Print. Services, Printing	115,605		
omkan Trading Co Ltd	In-country Log./Warehousing Services		488,909	
partan Relief Services Ltd	Education Supplies, Medical Supplies/Equip., Water/Sanitation Supplies	141,923	603,878	
wisso Kalmo	In-country Log./Warehousing Services		410,842	
arpo Industries Ltd	Shelter/Field Equip.	182,690		
	Research/Surv./Mon./Eval. Services		297,800	
echman Global Ltd			207,000	

14		<i>ر</i> م،
Va	lue	(S)

UNICEF Supply Annual	Report 2017

				Value (\$)
Supplier	Commodities/Services	Local	Country to country	International
LUXEMBOURG				
Dometic Sarl	Cold Chain Equip., In-country Log./Warehousing Services		130,426	53,572,869
Proman SA	Business Admin. Services, Local Tech. Work. for Prog. Execution, Research/Surv./Mon./Eval. Services		120,879	398,953
MADAGASCAR				
Accord Madagasikara	Clothing/Footwear, Education Supplies, Identification/Signage, Printing	110,939		
Atelier Des Techniciens	Water/Sanitation Services	567,967		
Bolloré Africa Logistics Madagascar	In-country Log./Warehousing Services	121,224		
Bushproof	Water/Sanitation Supplies, Water/Sanitation Services	231,218		
Cabinet D'Études Miary	Water/Sanitation Services	215,328		
China Geo-Engineering Corp	Water/Sanitation Services	636,389		
Design Tech	Business Admin. Services, IT/Office Supplies, Water/Sanitation Supplies, Water/Sanitation Services	455,607		
Ecoprim	Printing	628,519		
Electricité De Madagascar	Facility Maint./Repair Services	102,134		
Energie Technologie	Business Admin. Services, Facility Maint./Repair Services, IT/Office Supplies, Water/Sanitation Services	1,089,294		
Entreprise Andry H	Construction Services	113,710		
Entreprise ECOGC	Construction Services	116,113		
Entreprise ETSL	Construction Services, Water/Sanitation Services	264,785		
Entreprise Fahasoavana	Construction Services, Water/Sanitation Services	122,466		
Entreprise Rivo	Construction Services, Water/Sanitation Services	186,566		
First Immo	Real Estate Services	292,205		
Human Network International	Business Admin. Services, Comms./Design/Print. Services, Local Tech. Work. for Prog. Execution, Research/Surv./Mon./Eval. Services	181,988	245,572	
Industries de l'Océan Indien	Water/Sanitation Supplies	243,952		
Mega Print	Printing	139,351		
Menuiserie D'Art	IT/Office Supplies	492,257		
Mi Ti Consulting	Business Admin. Services, Water/Sanitation Services	153,165		
Муе	IT/Office Supplies, Printing	122,320		
NECMA	Construction Services, Water/Sanitation Services	122,366		
Niag Nouvelle Imprimerie Des Arts	Printing	100,115		
Plascom	Water/Sanitation Supplies	1,248,563		
Ravelomanana Justin, Transporteur	Business Admin. Services, In-country Log./Warehousing Services, Transport Supplies	110,583		
Société JB	Nutrition Supplies, Printing	1,563,526		6,681,054
Société Malgache de Transformation	Water/Sanitation Supplies	119,852		
Société Razafintsalama Et Fils	Water/Sanitation Services	103,899		
Total Madagasikara	Fuel/Lubricants	114,204		
Transporteur Razafindratsiety	In-country Log./Warehousing Services	164,338		
Triumph International Madagascar	Construction Supplies, Warehouse Supplies	117,763		
MALAWI				
Airtel Malawi Ltd	Info./Comms. Tech. Services	524,040		
Apex Rent a Car	In-country Log./Warehousing Services, Travel/Food/Lodging Services	466,169		
Avis Rent A Car	Business Admin. Services, Research/Surv./Mon./Eval. Services, Travel/Food/Lodging Services	137,280		
Capital Furniture Co Ltd	In-country Log./Warehousing Services, IT/Office Supplies	802,493		
Catholic Relief Services	Construction Services	442,210		
Country Wide Car Hire	Travel/Food/Lodging Services	119,548		
Crossroads Hotel	Travel/Food/Lodging Services	149,283		
Design Printers	Printing	330,753		
Fattani Offset Printers	Comms./Design/Print. Services, Printing	149,696		
Keiretsu Construction	Water/Sanitation Services	101,500		
Kris Offset & Screen Printers Ltd	Printing	112,529		
M&G Industries	Education Supplies, IT/Office Supplies, Other Goods	1,278,265		

			Value (S
Commodities/Services	Local	Country to country	International
Travel/Food/Lodging Services	103,487	71,973	
Water/Sanitation Services	1,104,757		
Transport Supplies	139,600		
Water/Sanitation Supplies	104,258		
Comms./Design/Print. Services, Identification/Signage, IT/Office Supplies, Printing, Transport Supplies	149,018		
Safety/Security Services	127,442		
Local Tech. Work. for Prog. Execution	3,689,040		
Real Estate Services	410,468		
Travel/Food/Lodging Services	103,842	21,385	
Local Tech. Work. for Prog. Execution		530,000	
Medical Supplies/Equip.	175,200		
Construction Services	2,092,192		
Construction Services	1,104,479		
Water/Sanitation Services	2,362,636		
Construction Services	2,533,807		
Water/Sanitation Services	607,315		
Medical Supplies/Equip.	2,229,202		
Facility Maint./Repair Services, Transport Supplies, Water/Sanitation Supplies	2,400	7,780	1,287,829
Research/Surv./Mon./Eval. Services		162,665	
Construction Services		222,045	
Construction Services, Water/Sanitation Services			
Construction Services	341.328		
Printing			
	, 00,000	268 800	
	320 075	200,000	
Clothing/Footwear, Communication Equip., Education Supplies,	758,935		
	106 369		
Business Admin. Services, Facility Maint./Repair Services,	100,477		
	188.416		
Construction Services			
Construction Services			
	220,414		
Construction Services	120 521		
	139,321	144.000	
	114.005	144,000	
CONSTRUCTION SERVICES			
Construction Services	203,779		
	Travel/Food/Lodging Services Water/Sanitation Services Transport Supplies Water/Sanitation Supplies Comms/Design/Print. Services, Identification/Signage, IT/Office Supplies, Printing, Transport Supplies Safety/Security Services Local Tech. Work. for Prog. Execution Real Estate Services Travel/Food/Lodging Services Local Tech. Work. for Prog. Execution Medical Supplies/Equip. Construction Services Construction Services Construction Services Construction Services Medical Supplies/Equip. Construction Services Construction Services	Travel/Foot/Lodging Services103.497Water/Sanitation Services1,104.757Transport Supplies104.258Comms./Design/Print. Services, Identification/Signage, IT/Office Supplies, Printing, Transport Supplies142.58Comms./Design/Print. Services, Identification/Signage, IT/Office Supplies, Printing, Transport Supplies143.018IT/Office Supplies, Printing, Transport Supplies3689.400Real Estate Services103.487Local Tech. Work, for Prog. Execution3.689.400Real Estate Services103.487Local Tech. Work, for Prog. Execution175.200Construction Services2.092.192Construction Services2.092.192Construction Services2.092.192Construction Services2.33.807Water/Sanitation Services2.633.807Water/Sanitation Services2.229.202Facility Maint./Repair Services, Transport Supplies, Water/Sanitation Supplies2.400Presearch/Surv./Mor./Eval. Services341.328Printing261.583In-country Log /Warehousing Services100.301Construction Services329.975Printing408.299Construction Services329.975Construction Services329.975Printing408.299Construction Services329.975Printing408.299Construction Services329.975Printing408.299Construction Services329.975Printing408.299Construction Services329.975Prin	Travel/Food/Lodging Services 103.487 71,973 Transport Supplies 110.4757 1 Transport Supplies 139.600 149.018 Comms /Design/Pint, Services, Identification/Signage, IT/70fec Supplies, Printing, Transport Supplies 149.018 1 Safety/Security Services 127.442 1 1 Local Tech. Work. for Prog. Execution 3.689.040 8 Travel/Food/Lodging Services 103.842 21.385 Local Tech. Work. for Prog. Execution 530.000 530.000 Medical Supplies/Equip. 7 530.000 Construction Services 2.082.192 500.000 Construction Services 2.032.071 500.000 Water/Sanitation Services 2.032.071 500.000 Water/Sanitation Services 2.032.071 500.000 Veator/Sanitation Services 100.479 77.80 Construction Services 100.301 7.780 Construction Services 722.005 500.003 Construction Services 741.328 500.003 Construction Services 723.80

ANNEX 2 77

78 ANNEX 2

UNICEF Supply Annual Report 2017

	D
UNICEF Supply Annual	Report 2017

				Value (S
Supplier	Commodities/Services	Local	Country to country	International
MEXICO				
Dap Latinoamerica Sa De Cv	PR/Fund Raising Services	162,420		
Ecco Servicios De Personal	Business Admin. Services, Local Tech. Work. for Prog. Execution, PR/Fund Raising Services	251,303		
Empacadora El,Fresno Sa,De CV	In-country Log./Warehousing Services	1,051,461		
Estrat. de Acomp. y Servicios Educ. Srl de Cv	Research/Surv./Mon./Eval. Services	133,135		
Grupo de Economistas y Asociado	Research/Surv./Mon./Eval. Services	149,550		
Internacional Farmaceutica Sa De Cv	Medical Supplies/Equip.			804,803
Multi Market Services Communication	PR/Fund Raising Services	119,878		
Print LSC Communications S De RI De Cv	PR/Fund Raising Services	123,245		
Tunas Y Nopales Comunicacion Sa De Cv	Communication Equip., Comms./Design/Print. Services, PR/Fund Raising Services	182,648		
MOZAMBIQUE				
Central Grafica	Printing	107,157		
Conseng Consult Services	Construction Services	578,024		
Consultec - Consultores Associados Lda	Construction Services	146,507		
Golo	Comms./Design/Print. Services	121,019		
Hummingbird Construction Engineering	Construction Services	155,100		
Indústria Moçambicana de Agendas Ltda	Clothing/Footwear	153,699		
Jiangsu Geology & Engineering Co	Construction Services	489,926		
Minerva Print Sociedade Unipessoal	Comms./Design/Print. Services, Printing	138,050		
Mozago Ltd	Construction Services	1,662,645		
Officemart Ltd	Education Supplies	167,241		
Pixel Comunicação E Imagem	Comms./Design/Print. Services, Printing	327,996		
Population Services International	Water/Sanitation Supplies	185,382		
Royal Haskoning DHV Lda	Construction Services	107,689		
Salomon Lda	Construction Services, Research/Surv./Mon./Eval. Services	11,771	449,806	
Spectrum Graphics Lda	Printing	108,676	110,000	
Unibasma Lda	Communication Equip., IT/Office Supplies, Shelter/Field Equip., Transport Supplies	680,779		
V&C Enterprises Ltd	Transport Supplies	403,775		
MYANMAB	nanopor ouppriou	100,770		
5 Pixels Co Ltd	Identification/Signage, Printing	241,391		
Advanced Diagnostic Products Trading	Medical Supplies/Equip.	143,951		
Asia Myanmar Dragon Co Ltd	Construction Services	355,152		
Aung Thukha Aye Co Ltd	Construction Services	393,026		
Basin International Ltd	Education Supplies, Shelter/Field Equip., Staff Supplies, Water/Sanitation Supplies	309,582		
Blue & Green Co Ltd	Construction Services	379,997		
Danya Waddy Ngwe Tinn Pyit Const.	Construction Services, Identification/Signage	242,567		
Eternal Victory	Identification/Signage, Other Goods, Shelter/Field Equip., Staff Supplies	373,603		
First Prime Co Ltd	Medical Supplies/Equip., Warehouse Supplies	179,877		
Green Mount Commercial Co Ltd	Real Estate Services	111,774		
Khin Aye Myat Phyu Construction Co	Construction Services	451,684		
Khin Myo Oo	Real Estate Services	917,505		
Khine Yan Naing Co Ltd	Construction Services	222,756		
Leo Exera Ltd	Safety/Security Services	298,528		
Mahar Swe Advertising Co Ltd	Business Admin. Services, Printing	488,285		
Mega United Brothers Logistics Co Ltd	In-country Log./Warehousing Services	285,758		
Min Bar Gyi Construction Co Ltd	Construction Services	304,468		
Myanmar Housing Development Co Ltd				
	Construction Services	455,608		
Myanmar Pipes & Accessories Co Ltd	Water/Sanitation Supplies	177,404		
Pwint Thit Kyal Construction Co Ltd	Construction Services	499,114		

				Value (\$
Supplier	Commodities/Services	Local	Country to country	International
Maikhanda Trust	Research/Surv./Mon./Eval. Services	997,208		
Mapanga Furniture Ltd	IT/Office Supplies	171,360		
Mozagua Malawi Ltd	Water/Sanitation Services	129,207		
Pabu Building Contractors	Construction Services	107,979		
PricewaterhouseCoopers	Research/Surv./Mon./Eval. Services	1,082,994		
Prime Health Consulting & Service	Research/Surv./Mon./Eval. Services	127,925		
Project Peanut Butter	Nutrition Supplies	1,089,755		
Puma Energy Malawi Ltd	Fuel/Lubricants	138,962		
SDV Malawi Ltd	In-country Log./Warehousing Services	666,615		
SKARD Construction	Construction Services	517,795		
Trinkon Construction Ltd	Construction Services	661,411		
Ursa Security International	Safety/Security Services	263,944		
Valid Nutrition	Nutrition Supplies	1,425,366		
MALAYSIA				
Adecco Staffing & Outsourcing Sdn Bhd	Local Tech. Work. for Prog. Execution	380,373		
Asian Support Direct Sdn Bhd	PR/Fund Raising Services	965,972		
Berjaya Registration Services Sdn Bhd	Business Admin. Services, PR/Fund Raising Services	124,002		
DM Analytics Sdn Bhd	Research/Surv./Mon./Eval. Services	108,472		
Fortitech Asia Pacific Sdn Bhd	Nutrition Supplies			915,000
SG Global Support Services Sdn Bhd	PR/Fund Raising Services	356,200	443,611	
SM Pharmaceuticals Sdn Bhd	Pharmaceuticals			791,947
Uts Marketing Solutions Sdn Bhd	PR/Fund Raising Services	457,314		
MALDIVES				
Firepro Maldives Pvt Ltd	Water/Sanitation Supplies	101,138		
MALI				
Agence Mali Management	Safety/Security Services	435,465		
Agence Malienne De Const. Bat. Trav. Publics	Construction Services	953,622		
Assist Sas	Business Admin. Services, Cold Chain Equip., IT/Office Supplies	216,454		
Bureau Sahelien d'Hydraulique	Construction Services	117,700		
Chic Afrique	Construction Services	672,886		
Damco Logistics Mali SA	In-country Log./Warehousing Services	156,315		
Djema Entreprise Sarl	IT/Office Supplies	132,055		
Entreprise Aigle Construction	Construction Services	155,107		
Entreprise De Construction Kidal	In-country Log./Warehousing Services	208,602		
Entreprise Terist	Construction Services	285,634		
Entreprise Toure Construction	Construction Services	236,122		
Geotechnologie Service Pour Le Dev.	Construction Services	719,667		
Groupement GI Conseils CIETRA	Construction Services	100,671		
Groupement SID/SERTAS	Construction Services	198,187		
Hydro Services Amenagement	Construction Services	700,194		
Julie Pudlowski Consulting	Comms./Design/Print. Services, Printing	23,750	200,350	
Le Gourma Sarl	Construction Services	410,119	200,000	
Linco Automobiles SA	Transport Supplies	115,627		
SDV Mali	In-country Log./Warehousing Services	302,384		
Societe Falaise Mali Sarl	Construction Services	386,994		
Somadia Sarl	In-country Log./Warehousing Services	122,753		
STB Mali	Construction Services	360,930		
Total Mali	Fuel/Lubricants	122,782		
MAURITANIA		122,782		
	Construction Services	571 100		
Groupement Elma Forage CDS		571,169		
Mauritano Suisse de Sécurité Star Oil Mauritania	Safety/Security Services	160,589		
Star Oil Mauritania	Fuel/Lubricants	136,119		

ANNEX 2 79

80 ANNEX 2

UNICEF Supply Annual Report 2017

UNICEF Supply Annual Report 2017

				Value (\$
Supplier	Commodities/Services	Local	Country to country	International
Global Copy Center	Comms./Design/Print. Services, Education Supplies, Printing	178,257		
Ibrahim Boubacar Sidi	Education Supplies, IT/Office Supplies, Transport Supplies, Water/Sanitation Supplies	126,777		
ldi Laouali	Education Supplies, Facility Maint./Repair Services	102,690		
Imprimerie Dep Fast	Comms./Design/Print. Services, Printing	185,610		
Kaocen Copy Service	Comms./Design/Print. Services, Construction Supplies, IT/Office Supplies, Printing	337,698		
Librairie Addax	Education Supplies, IT/Office Supplies, Water/Sanitation Supplies	328,450		
MIGAS Sa	Business Admin. Services, Education Supplies, Facility Maint./Repair Services	153,660		
Mondial Trading Services	In-country Log./Warehousing Services, Water/Sanitation Supplies	273,024		
Niger Telecoms	Info./Comms. Tech. Services	140,497		
Oriba Petroleum	Fuel/Lubricants	186,972		
Société De Transformation Alimentaire	Nutrition Supplies	9,433,306		
Total Niger	Fuel/Lubricants	155,527		
NIGERIA				
Abeysteph Globalink Ltd	IT/Office Supplies, Medical Supplies/Equip., Printing, Transport Supplies	2,343,528		
Airtel Networks Ltd	Info./Comms. Tech. Services, IT/Office Supplies	161,658		
Akintola Williams Deloitte	Local Tech. Work. for Prog. Execution, Research/Surv./Mon./Eval. Services	7,680,533		
Amizam Integrated Resources Ltd	Local Tech. Work. for Prog. Execution, In-country Log./Warehousing Services	163,282		
Bakems Nigeria Ltd	IT/Office Supplies, Medical Supplies/Equip., Other Goods, Shelter/Field Equip., Transport Supplies, Warehouse Supplies, Water/Sanitation Supplies	1,467,811		
Bolloré Africa Logistics Nigeria Ltd	In-country Log./Warehousing Services	1,392,196		
Centre for Communication Programs	Comms./Design/Print. Services	316,000		
Chi Pharmaceuticals Ltd	Pharmaceuticals			376,300
D@ech Nigeria Ltd	Communication Equip., Local Tech. Work. for Prog. Execution	254,743		
Damco Logistics Ltd	In-country Log./Warehousing Services	1,631,949		
De Lawmaco Co	Clothing/Footwear, Communication Equip., In-country Log./Warehousing Services, Shelter/Field Equip., Water/Sanitation Supplies	412,597		
Eaglenet Logistics Services Ltd	Business Admin. Services, Construction Services, Local Hum. Res. for Prog. Execution, In-country Log./Warehousing Services	475,658		
En Avance International Ltd	IT/Office Supplies	277,724		
Great Treasures Investment Ltd	Business Admin. Services, Education Supplies, IT/Office Supplies, Printing, Water/Sanitation Supplies	174,858		
Hippo Logistics Ltd	Business Admin. Services, Local Tech. Work. for Prog. Execution, In-country Log./Warehousing Services	158,226		
Imrad Projects Ltd	Water/Sanitation Services	231,754		
Kilme Metine Co Ltd	Construction Services	133,436		
Kings Guards Nigeria Ltd	Safety/Security Services	143,435		
LG World & Co Ltd	Business Admin. Services, In-country Log./Warehousing Services, Medical Supplies/Equip., Nutrition Supplies, Transport Supplies, Water/Sanitation Supplies	393,227		
Loriku Logistics & Procurement Ltd	Business Admin. Services, Local Tech. Work. for Prog. Execution, In-country Log./Warehousing Services	107,256		
Marvelous Mike Press Ltd	Business Admin. Services, Education Supplies, Local Hum. Res. for Prog. Execution, IT/Office Supplies, Printing	1,646,562		
Mediasavvy Communications Ltd	Comms./Design/Print. Services, Printing	136,594		
Perfect Printers Ltd	Comms./Design/Print. Services, Printing	466,604		
Petra Digital Press	Business Admin. Services, Comms./Design/Print. Services, Education Supplies, IT/Office Supplies, Printing	467,878		
PricewaterhouseCoopers	Local Tech. Work. for Prog. Execution, Research/Surv./Mon./Eval. Services	7,127,600		
Printway Ltd	Printing	146,360		
Pure Access It Ltd	Business Admin. Services, Communication Equip., Facility Maint./Repair Services, IT/Office Supplies	212,862		
Robilor Integrated Services Ltd	Construction Services	264,710		
Rockview Hotels Ltd	Travel/Food/Lodging Services	106,061		
Source Water Ltd	Construction Services	330,846		
Suitable Investment Nigeria Ltd	Clothing/Footwear	226,749		

				Value (\$)
Supplier	Commodities/Services	Local	Country to country	International
Pyay Nan San Construction	Construction Services	330,630		
STG Co Ltd	Construction Services	299,432		
The Worldwide Moving Services	In-country Log./Warehousing Services	139,881		
Thi Ri Shwe Eain Construction Co Ltd	Construction Services	180,595		
Thiha Yarzar Soe Co Ltd	Construction Services	259,900		
U Myat Aung Transport Co Ltd	In-country Log./Warehousing Services	123,869		
Wai Yan Min Khant Construction Co Ltd	Construction Services	162,841		
Win Thu Thu Aung Construction Co Ltd	Construction Services	306,700		
NEPAL				
Fixit Engineering Pvt Ltd	Construction Services	102,260		
Gauri Parbati Nirman Sewa Pvt Ltd	Construction Services	780,273		
Healthcare Technologies Pvt Ltd	Medical Supplies/Equip.	107,775		
Him Trade Link	Water/Sanitation Supplies	222,595		
Himal Tents Pvt Ltd	Shelter/Field Equip.	250,528		
Hulas Engineering & Construction	Construction Services	1,237,162		
Infratech Pvt Ltd	Construction Services	1,829,694		
Jal Binayak Engineering Workshop	Construction Services	715,441		
Jhankar Multiple Concern Pvt Ltd	Education Supplies, Medical Supplies/Equip., Water/Sanitation Supplies	293,713		
Mrb & Associates	Construction Services	102,786		
	QA/Lab./Insp. Services	141,084		
Multi Tech Engineering Consultancy New Era Pvt Ltd	•			
	Research/Surv./Mon./Eval. Services	296,487		
Novel International Pvt Ltd	IT/Office Supplies	147,821		
Poddar & Sons	Education Supplies	102,982		
Sipradi Trading Pvt Ltd	Facility Maint./Repair Services	588,007		
Sparklink Enterprises Pvt Ltd	Business Admin. Services, Travel/Food/Lodging Services	120,361		
NETHERLANDS (THE)				
Abbvie Logistics BV	Pharmaceuticals			15,103,105
ACT For Performance	Research/Surv./Mon./Eval. Services		202,375	
Beyond Borders Media	Comms./Design/Print. Services			150,163
Bilthoven Biologicals BV	Vaccines/Biologicals			18,211,530
Crossbow DRTV	Comms./Design/Print. Services			121,880
Dutch Health BV	Transport Supplies		232,741	
Ecorys	Research/Surv./Mon./Eval. Services		483,000	
Flexxolutions GFS BV	Water/Sanitation Supplies			105,285
IDA Foundation	Pharmaceuticals			4,468,530
Imres BV	Medical Supplies/Equip.			749,540
IRC Int. Water/Sanitation Supplies Centre	Research/Surv./Mon./Eval. Services		186,954	
Maastricht Graduate School of Governance	Research/Surv./Mon./Eval. Services		118,982	
Merck Sharp & Dohme BV	Pharmaceuticals			519,452
Royal Tropical Institute	Research/Surv./Mon./Eval. Services		1,391,737	
The Medical Export Group BV	IT/Office Supplies, Medical Supplies/Equip., Pharmaceuticals		509,131	13,253,672
Van Oostveen Medical	Medical Supplies/Equip.			391,493
NICARAGUA	and the second se			2017.00
El Nuevo Diario	Comms./Design/Print. Services	122,674		
Hilo Producciones Y Publicidad SA	Business Admin. Services, Comms./Design/Print. Services, Other Goods	40,373	94,010	
NIGER (THE)		10,070	51,010	
Assoc. Développement et Solidarité	Clothing/Footwear, IT/Office Supplies, Shelter/Field Equip., Water/Sanitation Supplies	311,273		
Cerises CSF	Research/Surv./Mon./Eval. Services	125,733		
EMY International	Clothing/Footwear, Medical Supplies/Equip., Nutrition Supplies, Shelter/Field Equip., Water/Sanitation Supplies	253,470		
Entreprise Group Djamila	Construction Services	366,049		
Ets Alio Assoumana	Construction Services	122,131		
Gadnet Sécurité	Safety/Security Services	435,860		

ANNEX 2 81

UNICEF Supply Annual Report 2017	
----------------------------------	--

Supplier	Commodities/Services	Local	Country to country	Interna
The Brand Partnership	Comms./Design/Print. Services	362,123	to country	
TSK Engineering International Pvt	Facility Maint./Repair Services	103,463		
United Human Resource Services Pvt	Facility Maint./Repair Services	173,000		
White Rice Communications	Research/Surv./Mon./Eval. Services	406,009		
Wrangler Instruments	Medical Supplies/Equip.			
Zeb Trading Corp	IT/Office Supplies	157,717		
Zia Masood Kiani & Co	Research/Sury./Mon./Eval. Services	1,494,929		
PANAMA		, , , , , ,		
Gadan Panama SA	Construction Supplies		454,660	
Grupo BM Inc	Water/Sanitation Supplies		444,893	
Grupo Kapan Internacional SA	Communication Equip., Comms./Design/Print. Services, Construction Supplies, IT/Office Supplies, Printing		197,840	
Suplidores Zona Libre	Water/Sanitation Supplies		1,225,341	
PAPUA NEW GUINEA				
Crowne Plaza	Travel/Food/Lodging Services	156,743		
National Superannuation Fund Ltd	Real Estate Services	304,151		
PARAGUAY				
Asociacion Global	Business Admin. Services, Research/Surv./Mon./Eval. Services	100,394		
PERU				
Asociacion Benefica Prisma	Research/Surv./Mon./Eval. Services	153,358	67,838	
Bienes Y Servicios Spondyllus Eirl	Construction Services	137,909		
The International Fundraising Peru Sac	PR/Fund Raising Services	784,682		
PHILIPPINES (THE)	U U			
Appco Direct International	PR/Fund Raising Services	685,291		
De La Salle University Social	Research/Surv./Mon./Eval. Services	144,523		
Drake Business Services Asia	In-country Log./Warehousing Services, PR/Fund Raising Services	110,532		
Gem Stationery Inc	In-country Log./Warehousing Services, Water/Sanitation Supplies	155,913		
Icon Interiors Inc	IT/Office Supplies	266,377		
Isla Lipana & Co	Research/Surv./Mon./Eval. Services	102,112		
Kalusugan Ng Mag-Ina Inc	Business Admin. Services	160,693		
Lane Moving & Storage Inc	In-country Log./Warehousing Services	140,000		
Philippine Ambulatory Pediatric	Business Admin. Services	136,405		
Philippine Postal Corp	In-country Log./Warehousing Services	166,346		
Physicians for Peace Philippines Inc	Business Admin. Services	122,922		
Pilipinas Teleserv Inc	Business Admin. Services, PR/Fund Raising Services	121,703		
SDW Realty & Development Inc	Construction Services	2,096,435		
Square Meter Trading	Construction Services	537,903		
POLAND				
Warsaw Pharma. Works Joint Stock	Pharmaceuticals			
PORTUGAL				
Blue Infinity Ltd	Info./Comms. Tech. Services			
Moinhos Agua & Ambiente Lda	Research/Surv./Mon./Eval. Services		181,741	
REPUBLIC OF KOREA (THE)				
Berna Biotech Korea Corp	Vaccines/Biologicals			9
Eubiologics Co Ltd	Vaccines/Biologicals			12
Green Cross Corp	Vaccines/Biologicals			
LG Life Sciences Ltd	Vaccines/Biologicals			27
Standard Diagnostics Inc	Medical Supplies/Equip.			8
ROMANIA				
AB4 Systems Srl	Info./Comms. Tech. Services	120,653		
Best Travel Solutions Srl	Travel/Food/Lodging Services	148,688		
Infomed Fluids Srl	Pharmaceuticals			2
Lugera Makler Srl	Local Tech. Work. for Prog. Execution	113,717		

				Value (
Supplier	Commodities/Services	Local	Country to country	International
ILS Excel Resources Ltd	Comms./Design/Print. Services, Education Supplies, Printing	561,800		
Nattccon Chemical & Equipment	Water/Sanitation Supplies	760,932		
/ellow Brick Road Ltd	Research/Surv./Mon./Eval. Services	233,270		
NORWAY				
GC Rieber Compact A/S	Nutrition Supplies			1,483,387
aerdal Medical A/S	Education Supplies, Medical Supplies/Equip.		43,217	432,547
Jniversity of Oslo	Info./Comms. Tech. Services			454,402
V Giertsen Energy Solutions A/S	Communication Equip.			205,298
PAKISTAN				
AN Associates	Research/Surv./Mon./Eval. Services	93,065	804,353	
Aga Khan University	Research/Surv./Mon./Eval. Services	8,927,203		
Agility Logistics Pvt Ltd	In-country Log./Warehousing Services	268,193		
li Brothers	Construction Services, Facility Maint./Repair Services	159,544		
Apex Consulting Pakistan	Research/Surv./Mon./Eval. Services	511,904		
ASB Associates SMC Pvt Ltd	Research/Surv./Mon./Eval. Services	154,184		
Ask Development Pvt Ltd	Local Tech. Work. for Prog. Execution	1,764,895		
Black Box Sound	Business Admin. Services, Research/Surv./Mon./Eval. Services	124,452		
luraq Surgical Corp	Medical Supplies/Equip.			322,858
Chip Training & Consulting	Local Tech. Work. for Prog. Execution	29,470,407		
mbassy of France Islamabad	Real Estate Services	220,751		
mpowerment Thru Creative Integration Pvt Ltd	Business Admin. Services, Local Tech. Work. for Prog. Execution, Research/Surv./Mon./Eval. Services	576,062		
rnst & Young Ford Rhodes	Research/Surv./Mon./Eval. Services	223,155		42,86
ycon Pvt Ltd	Research/Surv./Mon./Eval. Services	921,546		
reelance Business International	Communication Equip., Education Supplies, Medical Supplies/Equip.	141,357	6,969	
laris Enterprises Pvt Ltd	Safety/Security Services	1,033,162		
luman Design Studios	Comms./Design/Print. Services	129,570		
nsight Solutions	Comms./Design/Print. Services	600,968		
nstitute of Rural Management	Local Tech. Work. for Prog. Execution	272,230		
nterflow Communications Pvt Ltd	Comms./Design/Print. Services	2,323,367		
ers Engineering Consultants	Local Tech. Work. for Prog. Execution, Research/Surv./Mon./Eval. Services	318,038		
(ing Faisal Multi Sign Service	Communication Equip., Identification/Signage, Medical Supplies/Equip., Printing, Water/Sanitation Supplies	100,681		
A&C Saatchi World Services	Research/Surv./Mon./Eval. Services	270,277		
Aargalla Travels	Travel/Food/Lodging Services	322,384		
Jaryah Printers	Clothing/Footwear, Comms./Design/Print. Services, Education Supplies, Printing	242,767		
Aicromerger Pvt Ltd	Business Admin. Services, Local Tech. Work. for Prog. Execution, Research/Surv./Mon./Eval. Services	2,321,286		
Aidas Communications Pvt Ltd	Business Admin. Services, Comms./Design/Print. Services	1,584,431		
Aunir Brothers	Communication Equip., IT/Office Supplies	139,069		
Dxford Policy Management Ltd	Research/Surv./Mon./Eval. Services	179,938		
aramount Tarpaulin Industries	Shelter/Field Equip.			423,19
rime Services	Comms./Design/Print. Services	914,080		
Quality Medical Services	Business Admin. Services, Medical Supplies/Equip., Nutrition Supplies	121,929		
uick Process	Comms./Design/Print. Services, Identification/Signage, Printing	351,182		
lesearch & Development Solutions	Research/Surv./Mon./Eval. Services	197,346		
chool of Leadership Foundation	Business Admin. Services, Research/Surv./Mon./Eval. Services	232,788		
colar Tech Pvt Ltd	Facility Maint./Repair Services	313,471		
Spectrum Communications	Comms./Design/Print. Services	626,495		
Spirit Solutions	Comms./Design/Print. Services, Education Supplies	130,325		
Strengths Innovations	Comms./Design/Print. Services, Printing	580,839		
	control booght mite controls, miteling	000,000		
Tameer-E-Khalag Foundation	Research/Surv./Mon./Eval. Services	1,036,738		

Va	lue	(\$)

UNICEF Supply Annual Report 2017
UNICEI Supply Annual Report 2017

				Value (\$
Supplier	Commodities/Services	Local	Country to country	International
Bay Regional Education Committee	Construction Services	308,418		
Beder Printing House	Business Admin. Services, Printing	146,310		
Blue Engineering & Transport	Construction Services	146,593		
Centre for Cons. Research & Dev. Ent.	Research/Surv./Mon./Eval. Services	302,729		
Descon Engineers & Architects	Construction Services	657,632		
DOCOL Construction Rehabilitation	Construction Services, IT/Office Supplies	137,846		
Eagle Advertisement & Media Agency	Comms./Design/Print. Services	251,125		
Forcier Consulting	Research/Surv./Mon./Eval. Services	406,426		
Hilaal Construction General Trading	Construction Services	240,982		
Himilo Relief & Development	In-country Log./Warehousing Services	677,171		
International Maritime Shipping Services	In-country Log./Warehousing Services	188,297		
Jama Ibrahim Haji Dool	Real Estate Services	180,000		
Kafarow General Trading Co	Construction Services	110,536		
La Femme Engineering Services Ltd	Construction Services	176,085		
Mandher Relief & Development	In-country Log./Warehousing Services	115,680		
North Eastern Transporters Co	In-country Log./Warehousing Services	790,805		
Physical Risk Solutions	Safety/Security Services	689,387		
Rainbow Security Co	Safety/Security Services	161,528		
Besearchcare Africa I td	Research/Surv./Mon./Eval. Services	373,417		
Sahfo Construction & Contracting	Construction Services	264,727		
Shamsa Yassin Nasra Weheliye	Facility Maint./Repair Services, Real Estate Services	421,500		
Shaqodoon Organization	Info./Comms. Tech. Services, Research/Surv./Mon./Eval. Services	254,612		
Tayo Construction General Engineering	Construction Services	214,740		
Terre Solidali Onlus	Business Admin. Services, In-country Log./Warehousing Services, Water/Sanitation Supplies	492,819		
Waafi Construction & Consulting	Construction Services	253,930		
Wardi Relief & Development Initiatives	In-country Log./Warehousing Services	692,369		
SOUTH AFRICA	in-country Log./ wateriousing Services	032,303		
Accelerate Performance Cc	Business Admin. Services, Local Tech. Work. for Prog. Execution, Research/Surv./Mon./Eval. Services, Travel/Food/Lodging Services		103,672	
Aspen Pharmacare Ltd	Nutrition Supplies			720,590
Beyond Wireless Technology Pty Ltd	Cold Chain Equip., Research/Surv./Mon./Eval. Services			145,544
Bramhope Group Pty Ltd	Water/Sanitation Supplies		132,052	110,011
Cambridge University Press SA Pty Ltd	Printing		102,510	
Control Chemicals Pty Ltd	In-country Log./Warehousing Services, Water/Sanitation Supplies		896,977	2.029.823
Cornerstone Economic Research	Business Admin. Services. Research/Surv./Mon./Eval. Services		132,214	2,020,020
Diva Nutritional Products Pty Ltd	Nutrition Supplies		152,214	19,142,155
DSM Nutritional Products SA Pty Ltd	Nutrition Supplies			902,844
Economic Policy Research Institute	Business Admin. Services, Research/Surv./Mon./Eval. Services		1,113,296	35,000
Fundraising That Works Pty Ltd	PR/Fund Raising Services	369,091	1,113,230	55,000
GC Rieber Compact South Africa	, and the second se	309,091		1 521 012
	Nutrition Supplies		887,315	4,524,842
Gildenhuys Earthmoving Cc	Transport Supplies	40.050		
Handmade Communications	Comms./Design/Print. Services, Travel/Food/Lodging Services	19,259	105,671	407 500
Hogan Lovells South Africa	Local Tech. Work. for Prog. Execution	01 017	450.004	197,523
Institute for Child Witness Res. & Train.	Local Tech. Work. for Prog. Execution, Research/Surv./Mon./Eval. Services	21,317	159,881	
Lasec Diagnostics Pty Ltd	Medical Supplies/Equip.			401,730
National Education Collaboration Trust	Research/Surv./Mon./Eval. Services	147,851		
Oxford University Press ORBIS	Printing		313,696	
OZMIK Property Investments	Real Estate Services	278,561		
PAX Resources	Water/Sanitation Supplies		259,765	
Praekelt Foundation	Info./Comms. Tech. Services		496,200	120,420
PricewaterhouseCoopers	Research/Surv./Mon./Eval. Services	61,480	50,987	
Reboni Furniture Group	Business Admin. Services, IT/Office Supplies		115,197	
Rooftop Video Productions CC	Business Admin. Services, Comms./Design/Print. Services		110,372	111,952

				Value (\$
Supplier	Commodities/Services	Local	Country to country	International
We Are Basca Srl	Comms./Design/Print. Services	155,976		
RUSSIAN FEDERATION (THE)				
Fed. State Unitary Ent. of Chumakov IPVE	Vaccines/Biologicals			26,731,452
RWANDA				
Agespro Security	IT/Office Supplies, Safety/Security Services	148,336		
Best Associated Consultants	Research/Surv./Mon./Eval. Services	120,352		
Crown Healthcare Ltd	Medical Supplies/Equip.	109,493		
ESRI Rwanda Ltd	Research/Surv./Mon./Eval. Services	108,497		
Magasin Faruki	IT/Office Supplies	222,740		
Mashirika Performing Arts & Media Co Ltd	Comms./Design/Print. Services	136,393		
University of Rwanda, Coll. of Med. & Health Sci.	Research/Surv./Mon./Eval. Services	215,998		
SAUDI ARABIA				
Sparkle Media	Travel/Food/Lodging Services	106,052		
SENEGAL				
Ibou Fall	Real Estate Services	329,866		
Institut Pasteur de Dakar	Vaccines/Biologicals			674,876
King Fahd Palace Hotel	Travel/Food/Lodging Services	246,399	5,194	
Radisson Blu Hotel	Travel/Food/Lodging Services	119,288		
SERBIA				
BBC Promet Doo	Clothing/Footwear, Education Supplies, Medical Supplies/Equip., Water/Sanitation Supplies	105,269		
Direct Media Doo	Comms./Design/Print. Services	115,158		
SIERRA LEONE				
AFCOM SL Ltd	Info./Comms. Tech. Services	115,881		
Altitude Logistics Co	Business Admin. Services, In-country Log./Warehousing Services	334,587		
C2B Print & Publishing	Comms./Design/Print. Services, Printing	227,098		
Doctors with Africa CUAMM	Research/Surv./Mon./Eval. Services	101,759		
Emmans Transport & General Services	Business Admin. Services, In-country Log./Warehousing Services	944,039		
Excellent Government Printing Department	Comms./Design/Print. Services, Printing	377,982		
Hayat Autotech Auto Center	Business Admin. Services, Transport	228,072		
Jam Cast Production	Comms./Design/Print. Services	541,666		
Milla Group (SL) Ltd	Shelter/Field Equipment, Water/Sanitation Supplies	269,860		
Musa Sharaffdeen & Sons	Education Supplies	108,859		
NABS Tech	Comms./Design/Print. Services, Printing	593,174		
National Petroleum (SL) Ltd	Fuel & Lubricants	137,724		
Pee Cee & Sons	IT/Office Supplies, Medical Supplies & Equipment, Water/Sanitation Supplies	105,823		
Project Peanut Butter	Nutrition	430,022		
Salfaida Construction & Trading Ent.	Facility Maint./Repair Services	116,271		
Sea & Land Services Ltd	In-country Log./Warehousing Services	390,575		
Security Support Group Int	Safety/Security Services	254,419		
SINGAPORE				
BE Vaccines Pte Ltd	Vaccines/Biologicals			13,929,742
Redington Distribution Pte Ltd	Communication Equip., IT/Office Supplies		362,166	
Strides Pharma Global Pte Ltd	Pharmaceuticals			146,448
SLOVAKIA				
PKP Bardejov Sro	Nutrition Supplies			1,339,251
SLOVENIA				
Sandoz Pharmaceuticals Dd	Pharmaceuticals			204,878
SOMALIA				
Aflax Construction Co	Construction Services	262,916		
Afrah Construction Co Ltd	Construction Services	503,009		
Al Manal Carpet & Furniture	Education Supplies, In-country Log./Warehousing Services, IT/Office Supplies	147,176		

ANNEX 2 85

Supplier	Commodities/Services	Local	Country	Internationa
eappner		Looui	to country	internationa
Saubatech Pty Ltd	Business Admin. Services		148,271	
Sole Technologies	Business Admin. Services, Communication Equip., Education Supplies, IT/Office Supplies	7,688	119,302	
outhern Hemisphere	Research/Surv./Mon./Eval. Services		103,178	
patial Intelligence Pty Ltd	Research/Surv./Mon./Eval. Services		1,744,465	
sakisi Supplies Cc	Staff Supplies	280,873		
Iniversity of Cape Town GSB	Business Admin. Services		152,489	
Zero Appliances Pty Ltd	Cold Chain Equip.			340,44
SOUTH SUDAN				
Action Africa Help International	Business Admin. Services	563,123		
Afri Ventures Ltd	Communication Equip., Education Supplies, Info./Comms. Tech. Services, IT/Office Supplies, Medical Supplies/Equip., Printing	233,315		
Ammars Co Ltd	Water/Sanitation Services	178,002		
Ap-Tech Contractors	Shelter/Field Equip., Water/Sanitation Supplies	423,529		
Astroid Building Consultancy	Construction Services		190,825	
Canaction Enterprise Ltd	Construction Services, IT/Office Supplies, Warehouse Supplies		560,651	
Classique Homes Int Ltd	Facility Maint./Repair Services, Real Estate Services	1,044,280		
Creative Enterprice Ltd	Facility Maint./Repair Services	213,123		
Dalbit International Ltd	Fuel/Lubricants, Water/Sanitation Supplies	352,482		
Dishnet Africa Ltd	Info./Comms. Tech. Services	127,060		
Don Bosco Vocational Training Centre	IT/Office Supplies	469,704		
Ezentus Co Ltd	Facility Maint./Repair Services, Local Tech. Work. for Prog. Execution, Transport Supplies, Water/Sanitation Supplies	143,025		
aruza General Trading Co	Facility Maint./Repair Services	324,000		
reight In Time South Sudan Ltd	In-country Log./Warehousing Services	106,479		
Ganesh Printer Co Ltd	Clothing/Footwear, Construction Supplies, Education Supplies, Identification/Signage, IT/Office Supplies, Printing	3,968,729		
GT Trading & Investment Co Ltd	Clothing/Footwear, Education Supplies, Printing	767,790		
Jambo Construction & Trading Ltd	Construction Services		164,619	
Juba Catering Services Ltd	Facility Maint./Repair Services	868,509		
Juba Grand Hotel Ltd	Travel/Food/Lodging Services	100,922		
Juba Supplies & Maintenance Ltd	Facility Maint./Repair Services	648,981		
alibela Construction & Logistics Co Ltd	Water/Sanitation Services		1,164,201	
Logistics Link Ltd	In-country Log./Warehousing Services	247,517	6,059	
MBF Construction Co Ltd	Construction Services	346,991		
Nountain Top Publishers Ltd	Comms./Design/Print. Services	722,680		
MTN South Sudan	Info./Comms. Tech. Services	197,708		
Northeast Mechatronic Equipment Ss Co Ltd	Water/Sanitation Supplies	224,477		
Pan-China Construction Group	Construction Services	389,934		
PG3 Logistics & Graphics	In-country Log./Warehousing Services		200,713	
Redco Co Ltd	Construction Services, Warehouse Supplies	279,226		
Reliefline Africa Ltd	Communication Equip., IT/Office Supplies, Medical Supplies/Equip., Water/Sanitation Supplies	709,653		
Silverstone Logistics Ltd	Medical Supplies/Equip., Water/Sanitation Supplies	754,582		
Sun Shine Te Co Ltd	Facility Maint./Repair Services	299,528		
Superior Enterprises	Water/Sanitation Services	925,336		
ianyuan Construction Group	Construction Services		183,966	
Frojan Enterprises Ss Ltd	Business Admin. Services, In-country Log./Warehousing Services		3,491,367	
Jniversal Printers Co Ltd	Identification/Signage, Medical Supplies/Equip., Printing	445,990		
Narehousing & Logistics Co Ltd	In-country Log./Warehousing Services	531,004		
Warrior Security Services	Safety/Security Services	816,822		
Yabsera Co Ltd	Water/Sanitation Services		605,989	
Zeregaber General Trading Ltd	Business Admin. Services, Clothing/Footwear, IT/Office Supplies,	307,905		

UNICEF Supply Annual Report 2017

Supplier	Commodities/Services	Local	Country to country	Internationa
SPAIN				
arna Import Medica SA	Medical Supplies/Equip., Water/Sanitation Supplies			1,432,94
artay Productos De Acogida SL	Water/Sanitation Supplies			685,62
aryl Upsall Consulting Int. SL	Business Admin. Services, Local Tech. Work. for Prog. Execution		282	106,63
ioizper S Coop Ltda	Water/Sanitation Supplies			303,36
ncatema Consulting & Engineering	Construction Services			360,82
omipsa	Education Supplies, Medical Supplies/Equip., Water/Sanitation Supplies			1,115,36
p Impresores	Clothing/Footwear, Comms./Design/Print. Services, Construction Supplies, Education Supplies, IT/Office Supplies, Shelter/Field Equip.		126,492	
aboratorio Aldo-Union SA	Pharmaceuticals			457,94
rama TecnoAmbiental SL	QA/Lab./Insp. Services		138,990	18,04
SRI LANKA				
nalytical Instruments Pvt Ltd	Business Admin. Services, Water/Sanitation Supplies	3,241		116,16
lestwood Interiors Pvt Ltd	In-country Log./Warehousing Services, IT/Office Supplies	91,596	23,452	
anka Ashok Leyland Pic	Water/Sanitation Supplies	114,770		
ierra Engineering & Construction	Water/Sanitation Supplies	132,464		
inger (Sri Lanka) Plc	Water/Sanitation Supplies	187,219		
isara Engineering Services Pvt Ltd	Water/Sanitation Supplies	143,577		
	water oantation ouppres	140,077		
bu Fulan Co for General Contracting	Construction Services	CC0 470		
Ŭ		668,478		
A Farra Brothers Co for Eng. & Cont.	Construction Services	390,906		
J-Abnia Al Haditha Co	Water/Sanitation Services	150,622	405.005	
lirzeit University Center for Continuing Education	Research/Surv./Mon./Eval. Services	454550	105,395	
smael Alawa & Sons Co	Water/Sanitation Supplies	154,552		
Aasoud & Ali & Partners Contracting Co	Construction Services	307,503		
alSolar Co for Mech. & Energy Solutions	Construction Services	792,284		
aid Abu Remeileh	Real Estate Services	184,955		
AQA Skills & Quality Construction Co	Construction Services	2,647,246		
Iniversal Group for Eng. & Cons.	Construction Services	177,149		
ant Co for Medical Supplies & Labs	Medical Supplies/Equip.	369,884		
SUDAN (THE)				
hmed Salih for Culture & Industry Inputs	Education Supplies, Printing	492,586		
I Canar Development Co Ltd	Education Supplies	509,137		
I Hadaf Services Co	Facility Maint./Repair Services	362,163		
Iwaha for Supplies Co Ltd	Education Supplies, Water/Sanitation Supplies	329,320		
abel Contracting	Construction Services	680,379		
arhamra for Engineering & Contracting	Construction Services	1,244,000		
10 for Integrated Solutions Co	Clothing/Footwear, Identification/Signage, IT/Office Supplies, Printing, Water/Sanitation Supplies	137,850		
I Tigani Omer El Karib	Real Estate Services	528,000		
aith Organics Import & Export	Education Supplies, Shelter/Field Equip., Water/Sanitation Supplies	394,983		
orcier Consulting Llc	Research/Surv./Mon./Eval. Services		305,063	
olden Arrow Co Ltd	Transport Supplies	561,811		
IACCP Co for Chemicals & Equipment	Water/Sanitation Supplies	195,529		
layder & Farid Transport Co	In-country Log./Warehousing Services	238,590		
Iurria Printing Press	Education Supplies, Printing	273,789		
enana Eng. & Tech. Services Co Ltd	Construction Services	368,307		
enana Sugar Co Ltd	Construction Services	538,630		
Negatrade Co Ltd	Construction Services	187,582		
lew Life Printing Press	Printing	444,217		
Imaski Sai Infra Co Ltd	Water/Sanitation Services	137,545		
lawaa for Printing & Packing	Printing	186,779		
	5			

UNICEF Supply Annual Report 2017

				Value (\$)
Supplier	Commodities/Services	Local	Country to country	International
Future Technologies Co Ltd	Info./Comms. Tech. Services, IT/Office Supplies	1,121,214		
George & Samer Ghossen Trading Co	Education Supplies, Water/Sanitation Supplies	158,185	72,000	
Global Surveys LLC	In-country Log./Warehousing Services, Research/Surv./Mon./Eval. Services	1,258,305		
Go Green Syria	Clothing/Footwear	571,282		
Jairoudieh Engineering LLC	In-country Log./Warehousing Services	421,375		
KARDISI Co	Construction Services	291,107		
Khaldoun Awad & Partner Co	Construction Supplies	1,032,600		
Khaled Zeeb Al Jammal	Construction Services	990,577		
Khamis & Al-Lail-Sedanah Trading	IT/Office Supplies, Water/Sanitation Supplies	85	320,000	
Land Transport International	In-country Log./Warehousing Services	496,441		
Maher Mazhar Kahwaji	Clothing/Footwear, Education Supplies	785,708		
Mahmud Ahmed & Mhd Younes	Construction Services	129,380		
Majed & Mohamed Al-Zayed Co	Clothing/Footwear, Identification/Signage, Printing, Shelter/Field Equip., Water/Sanitation Supplies	6,627,738	30,110	
Memac Ogilvy Droubi Co Ltd	Comms./Design/Print. Services, Research/Surv./Mon./Eval. Services	599,600		
Mikano International Ltd	IT/Office Supplies, Water/Sanitation Supplies	441,768		
Mohamad Hussain Obaidi	Printing	580,380		
Mohamad Jaafar Khattab	Water/Sanitation Services	1,973,288		
Mohammad Khier Diab	Real Estate Services	149,800		
Moon House for Printing	Printing	757,382		
Mouhamad Fakher Masri	Construction Services, Water/Sanitation Services	366,600		
Nader Hamida	Comms./Design/Print. Services, IT/Office Supplies, Printing, Water/Sanitation Supplies	229,527		
Safir Homs Hotel	Travel/Food/Lodging Services	139,231		
Saker Alsahraa LLC	Clothing/Footwear	525,065		
Sakkal & Tabbaa Co	Printing	129,331		
Salhani Printing Est	Business Admin. Services, IT/Office Supplies, Printing	496,649		
Sanaya Est	Shelter/Field Equip.	109,080		
Sara Co	Construction Services	409,213		
Seen Co	In-country Log./Warehousing Services	496,038		
Sharikat Mhd Said Al Emad Wa Hassan	Communication Equip., IT/Office Supplies, Water/Sanitation Supplies	198,017	50,500	
Sharikat Omar Sahrij & Abdulrazza	Clothing/Footwear	150,393		
Shema Co	Construction Services	159,140		
Specialized Syrian Transportation	In-country Log./Warehousing Services	977,292		
Tadreeb	Facility Maint./Repair Services, Research/Surv./Mon./Eval. Services	944,210		
World Food Programme Syria	In-country Log./Warehousing Services	454,120		
THAILAND	······································			
Appco Ltd	PR/Fund Raising Services	522,828		
E Digital Co Ltd	Facility Maint./Repair Services		121,680	
Education Services & Training Agency	Local Tech. Work. for Prog. Execution	192,211	,	
Jones Lang LaSalle Management Ltd	Business Admin. Services, Facility Maint./Repair Services	157,019		
Pimolchai Suksakorn Co Ltd	Nutrition Supplies	.07,010		1,360,970
Quality Houses Public Co Ltd	Real Estate Services	393,491		.,555,570
Siam Integrated Technology Co Ltd	Communication Equip., IT/Office Supplies	107,804		
Social Media Master Co Ltd	Comms./Design/Print. Services	117,483		
Thantawan Industry Pic	Education Supplies, Medical Supplies/Equip.	////00		266,798
The Pixel One Production Co Ltd	PR/Fund Raising Services	183,548		200,700
Vizdom Resources Co Ltd	PR/Fund Raising Services	123,602		
VSV Asia Co Ltd	Water/Sanitation Supplies	120,002	482,854	
TIMOR-LESTE			402,004	
Jape Department Store	Printing, Water/Sanitation Supplies	141,751		
Silk Grafica Unipessoal Lda	Comms./Design/Print. Services, Printing, Water/Sanitation Supplies	207,476		
Sylvia Dili	Business Admin. Services, Communication Equip., Printing	145,540		
of the Dill	zasinoss Aanin. oo noos, ooninanidaaan Equip., Ethiang	140,040		

				Value (\$)
Supplier	Commodities/Services	Local	Country to country	International
Sudan Shipping Line Co Ltd	In-country Log./Warehousing Services	447,319		
Sudanese Telecommunication Co	Info./Comms. Tech. Services	160,600		
Sudapost	In-country Log./Warehousing Services	135,405		
Tagran for Engineering & Contracting	Construction Services	596,434		
Tawfig Soap Factory	Water/Sanitation Supplies	267,393		
Techno Emergency Co Ltd	Shelter/Field Equip., Water/Sanitation Supplies	597,744		
Technology of Submersible Pumps	Water/Sanitation Supplies	201,440		
Tomak Engineering Co Ltd	Construction Services	288,653		
Top Care for Cleaning	Facility Maint./Repair Services	138,022		
United Integrated Solutions	Education Supplies	1,357,296		
Yarmouk Industrial Services Co Ltd	Water/Sanitation Supplies	106,143		
SWEDEN				
BIAB International AB	Education Supplies, Identification/Signage, IT/Office Supplies, Medical Supplies/Equip., Printing		441,689	3,724,399
Hemocue AB	Medical Supplies/Equip.			1,422,175
Malmö University	Local Tech. Work. for Prog. Execution, Research/Surv./Mon./Eval. Services		4,500	177,437
Smurfit Kappa Lagamill AB	Medical Supplies/Equip.		,	1,030,105
Victoria Scandinavian Soap AB	Water/Sanitation Supplies			119,582
Xmoms Foretagsprofilering AB	Shelter/Field Equip., Staff Supplies			101,261
SWITZERLAND				101,201
Architectural Pioneering Consultants Ltd	Construction Services		1,252,215	
Berlinger & Co AG	Cold Chain Equip.		1,202,210	1,942,308
Class Orga Bureau SA	Facility Maint./Repair Services			209,111
Cross Systems SA	Info./Comms. Tech. Services			180,144
DSM Nutritional Products Europe Ltd	Nutrition Supplies			14,472,197
Global Alliance for Improved Nutrition	Nutrition Supplies			237,600
GroundWork LLC	QA/Lab./Insp. Services, Research/Surv./Mon./Eval. Services		2,248,042	237,000
Ipsos Suisse SA	Research/Surv./Mon./Eval. Services		2,240,042	143,944
KPMG AG	Research/Surv./Mon./Eval. Services		141,518	436,461
Medela AG	Medical Supplies/Equip.		141,510	393,781
Multisearch Ag	Research/Surv./Mon./Eval. Services			144,293
Novartis Pharma Services AG	Pharmaceuticals			3,165,912
Open Systems AG	Info./Comms. Tech. Services			3,209,144
Sharp Electronics Schweiz AG	Business Admin. Services, Comms./Design/Print. Services			156,559
TOPNET SA (Ge)	Facility Maint./Repair Services			161,143
Vestergaard Frandsen Group SA	Bednets/Insecticides			20,879,134
Wincasa	Real Estate Services			2,115,063
SYRIAN ARAB REPUBLIC (THE)	neai estate services			2,110,000
Ahel Alsham Initiative	Clothing/Footwear	192,233		
Ahmed & Mohammed Rami Zeido co	IT/Office Supplies	3,249,000		
Ajwa'A Trading Co LLC Al Fardose Co	Business Admin. Services	163,629 122,268		
Alamir Co for Food Products	Education Supplies IT/Office Supplies	122,208		
		470,281		
Al-Dabbousi Trading & Contracting Alkusty for Trading Co	Medical Supplies/Equip., Water/Sanitation Supplies Clothing/Footwear, In-country Log./Warehousing Services	278,000	140,896	
, 0	Clothing/Footwear, In-country Log./warehousing Services		140,890	
Almattar Co Al-mounakkel Monkel Mohamad-Bassem Mahmoud		892,926	1 100	
	Communication Equip., Education Supplies, IT/Office Supplies	117,517 E 202.0E2	1,165	
Al-Naal Lic	Clothing/Footwear, Education Supplies, Water/Sanitation Supplies	5,293,052	32,250	
Andalusia for Trading Co	Real Estate Services	137,200		
Awtar Group	Comms./Design/Print. Services	251,363		
Baalbaki for Industry & Trade LLC	Education Supplies, Medical Supplies/Equip.	5,065,883		
Bashar Talat AlJabi	Education Supplies	465,275		
Center of International Trade	Medical Supplies/Equip., Water/Sanitation Supplies	372,238	1,321,915	

ANNEX 2 89

UNICEF	vlaauZ	Annual	Report	2017
0.100	eapp.,	/		

				Value (\$)
Supplier	Commodities/Services	Local	Country to country	International
New Vision Printing & Publishing	Comms./Design/Print. Services, Local Tech. Work. for Prog. Execution, Identification/Signage, In-country Log./Warehousing Services, Printing	457,268	829,581	
Ntake Bakery Co Ltd	Real Estate Services	657,504		
Research World International Ltd	Research/Surv./Mon./Eval. Services		110,634	
Royal Techno Industries Ltd	Construction Services	133,663		
Shell Uganda	Fuel/Lubricants	513,604		
Universal for General Construction & Trading	Construction Services		1,143,619	
Yo! Uganda Ltd	Info./Comms. Tech. Services	125,082		
UKRAINE				
Aimbulance	Comms./Design/Print. Services	106,603		
AK ART-BUD	Construction Services	668,940		
Arena	Travel/Food/Lodging Services	403,305		
BioLine Ukraine	Medical Supplies/Equip.	227,000		
BK Donmegastroy	Construction Services	223,743		
Construction Machinery Ltd	Transport Supplies	158,950		
Dynasty	Construction Services	1,607,219		
Ekol Logistics	Education Supplies, In-country Log./Warehousing Services, Water/Sanitation Supplies	235,737		
Grand Engineering Llc	Construction Services	163,211		
IT Solutions	IT/Office Supplies	141,474		
Kraina Mriy LLC	Comms./Design/Print. Services	114,672		
Neruhomist Stolitsi Jsc	Real Estate Services	241,259		
Obnova Co	Clothing/Footwear, Construction Supplies, Education Supplies, Identification/ Signage, In-country Log./Warehousing Services, IT/Office Supplies, Printing	164,126	5,604	
Priority Group Co Ltd	Water/Sanitation Supplies	1,670,427		
PRP	Comms./Design/Print. Services	120,004		
Rozkom LLC	Education Supplies	219,878		
Sky Trade Ukraine LLC	Education Supplies, Nutrition Supplies, Water/Sanitation Supplies	721,663		
Skykillers	Comms./Design/Print. Services	403,482		
TK-Domashniy tekstyl LLC	Shelter/Field Equip., Water/Sanitation Supplies	259,913		
TOV Kompaniya Gamayun Ltd	Education Supplies	777,198		
Ukrainian Conference Service Center	Comms./Design/Print. Services, Travel/Food/Lodging Services	797,490		
Ukrainian Institute for Social Research	Local Tech. Work. for Prog. Execution, Research/Surv./Mon./Eval. Services	220,473		
Ukrvaktsyna	Local Tech. Work. for Prog. Execution, In-country Log./Warehousing Services	211,008		
Unique Trading Co Ltd	Medical Supplies/Equip., Water/Sanitation Supplies	690,187		
Upravlinnya Personalom Llc	Local Tech. Work. for Prog. Execution	222,442		
Uzbudmontazh Llc	Water/Sanitation Services	302,335		
UNITED ARAB EMIRATES (THE)				
Abu Dhabi Medical Devices Co LLC	Medical Supplies/Equip.			4,441,406
Alefy Fze	Water/Sanitation Supplies		295,779	
CTG Global Managed Services	Business Admin. Services, Comms./Design/Print. Services, Local Tech. Work. for Prog. Execution		107,679	
Gulf Pharmaceutical Industries	Pharmaceuticals			151,604
Magenta FZC	Comms./Design/Print. Services		114,118	
Milserve International DMCC	In-country Log./Warehousing Services, Water/Sanitation Supplies		109,281	
Mogadishu Stars General Trading LLC	In-country Log./Warehousing Services		1,792,969	
NRS International FZCO	Shelter/Field Equip.			1,640,723
NRS Relief Fze	Shelter/Field Equip., Warehouse Supplies			2,710,158
Ska International Group Ltd	Travel/Food/Lodging Services		797,079	
Tahpi Pty Ltd	Construction Services		201,560	
Tana Netting FZ LLC	Bednets/Insecticides			10,980,937
The Total Office Furniture LLC	IT/Office Supplies		202,668	
Truebell Marketing & Trading LLC	Water/Sanitation Supplies		761,436	
Umar Md Fze	IT/Office Supplies, Printing		107,015	

				Value (\$)
Supplier	Commodities/Services	Local	Country to country	International
TOGO			to country	
Energie Stable	Water/Sanitation Services	163,135		
Entreprise Moderne De Technologie	Water/Sanitation Supplies, Water/Sanitation Services	160,642		
Genie Batisseur ETS	Construction Services	111,801		
TUNISIA		,		
Alice Events	Comms./Design/Print. Services, Local Tech. Work. for Prog. Execution, Printing, Travel/Food/Lodging Services	145,517	1,579	
One-to-One Research & Polling	Research/Surv./Mon./Eval. Services	110,647		
Regency Tunis Hotel	Comms./Design/Print. Services, Travel/Food/Lodging Services		154,783	
Snapshot Production	Comms./Design/Print. Services	106,188		
TURKEY				
2AA TIP Tek. ve Bilgi Sistemleri Ltd Sti	Clothing/Footwear, Water/Sanitation Supplies	508,763		
Adana Ekspres Umumi Nakliyat Ve Tic	Education Supplies	107,759		
Adim Ankara Ltd	Business Admin. Services, Education Supplies, Printing	262,776		
Altan Ozyurt Matbaacilik	Printing	182,875		
Armasis Bilgi Teknolojileri	Communication Equip., IT/Office Supplies	285,671		
Ata Kardesler Insaat Mutea Tur	Business Admin. Services, Facility Maint./Repair Services, IT/Office Supplies	146,580		
Atabay Pharmaceuticals Factory AS	Pharmaceuticals			303,251
Atapoltrans	Clothing/Footwear, Communication Equip., Water/Sanitation Supplies	223,241	5,685,592	
Bilgi Egitim Teknolojileri Ltd	IT/Office Supplies, Other Goods	1,215,291		
Ciftcioglu Canta Bekir Ciftci	Education Supplies	4,192,498		
Eduser Danismanlik Consultancy	Business Admin. Services	148,250		
Erciyes University	Research/Surv./Mon./Eval. Services	250,845		
Escudo Group AS	Clothing/Footwear		352,280	
GAUSS Statistical Solutions	Business Admin. Services	106,931		
Genc Taahhut Giyim Tekstil Insaat S	Clothing/Footwear		470,295	
ID Bilkent Universitesi	Research/Surv./Mon./Eval. Services	209,825		
Ikada Ik Gelisim Danismanlik Ltd Sti	Local Tech. Work. for Prog. Execution	106,220		
KL Yapi Celik Imalat ve Ticaret AS	In-country Log./Warehousing Services, Shelter/Field Equip.	1,784,750		
Koc University	Business Admin. Services	112,789		
Men Anorak Tekstil San Tic Ltd Sti	In-country Log./Warehousing Services		187,600	
Petek Konut Muteahhitlik YIS. Ltd Sti	Real Estate Services	285,589		
Ricoh Turkiye Baski Cozumleri	IT/Office Supplies	171,329		
Securitas Guvenlik Hizmetleri AS	Other Goods, Safety/Security Services	155,612		
Serenas Uluslararasi Turizm Kongre Org. AS	Business Admin. Services, Travel/Food/Lodging Services	1,647,923	18,141	
Simetri Egitim Araclari Harun Bagci	Business Admin. Services, Education Supplies	463,075		
Sreo Danismanlik Ltd Sirketi	Research/Surv./Mon./Eval. Services		415,160	
Standart Pompa & Makina Sanayi Tic	Water/Sanitation Supplies			161,274
Tandans Teknoloji Analiz Danismanlik	Research/Surv./Mon./Eval. Services	114,885		
TCA Oyun Ticaret AS	Comms./Design/Print. Services	222,213		
Temel Kirtasiye	Business Admin. Services, Education Supplies, IT/Office Supplies	411,862		
TNR Prefabrik	Shelter/Field Equip.	6,668,268		
Tugba Canta San & Tic Ltd Sti	Education Supplies		2,514,651	
Ultra Turizm Ticaret AS	Travel/Food/Lodging Services	202,360	,. ,	
Yunus Emre Vakfı İktisadi İsletmesi	Printing	2,550,442		
UGANDA	·			
All In Trade Ltd	Shelter/Field Equip., Water/Sanitation Supplies	106,965		
Capital Radio (2015) Ltd	Comms./Design/Print. Services	113,364		
Computer Vision Ltd	IT/Office Supplies	237,284	6,318	
Crestanks	Water/Sanitation Supplies	165,267	0,010	
Davis & Shirtliff Ltd	Water/Sanitation Supplies	323,111		
Gentex Enterprises Ltd	Water/Sanitation Supplies	133,955		
IBB International Ltd	Construction Services	100,000	100,818	
			100,010	

ANNEX 2 91

UNICEF Supply Annual Report 2017	
----------------------------------	--

Supplier	Commodities/Services	Local	Country to country	Internationa
Mott McDonald Ltd	Business Admin. Services, Local Tech. Work. for Prog. Execution, Research/Surv./Mon./Eval. Services		585,482	895,452
Muso Net Ltd	PR/Fund Raising Services			338,305
Nutritionworks	Local Tech. Work. for Prog. Execution		351,219	
Overseas Development Institute	Business Admin. Services, Local Tech. Work. for Prog. Execution, Research/Surv./Mon./Eval. Services		348,145	128,449
Oxford Policy Management Ltd	Research/Surv./Mon./Eval. Services		4,638,541	393,020
Palintest Ltd	Water/Sanitation Supplies			654,699
Palladium International Ltd	Research/Surv./Mon./Eval. Services		372,676	
Redzebra Integrated Insights UK	PR/Fund Raising Services			157,003
Sahan Research Ltd	Research/Surv./Mon./Eval. Services		127,614	
Salesforce.org Emea Ltd	PR/Fund Raising Services			201,325
Save the Children Fund	Research/Surv./Mon./Eval. Services		1,291,011	
SOAS University of London	Local Tech. Work. for Prog. Execution			171,150
Social Development Direct Ltd	Research/Surv./Mon./Eval. Services			223,242
Strategic Agenda LLP	Comms./Design/Print. Services		31,129	539,412
Synermetric	Local Tech. Work. for Prog. Execution			318,005
Toyota Gibraltar Stockholdings Ltd	Communication Equip., Transport Supplies		67,038	9,529,366
Tropical Health & Education Trust	Business Admin. Services		110,015	
True Energy Ltd	Cold Chain Equip.			2,827,822
Vn Films Ltd	Comms./Design/Print. Services			101,88
Willis Ltd	Finance/Insur. Services			3,173,92
UNITED REPUBLIC OF TANZANIA (THE)				
Bright Technical System	Business Admin. Services, Facility Maint./Repair Services, IT/Office Supplies	142,049		
Desktop Production Ltd	Business Admin. Services, Comms./Design/Print. Services, Identification/Signage, IT/Office Supplies, Printing	146,929		
EDI Ltd	Research/Surv./Mon./Eval. Services	289,567		
lkemesa Goods Movers Co Ltd	Business Admin. Services, In-country Log./Warehousing Services, IT/Office Supplies, Transport Supplies	128,207		
Jamana Printers Ltd	Communication Equip., Education Supplies, Printing	210,764	503,358	
Kenya Kazi Security Tanzania	Safety/Security Services	113,324		
Kuehne & Nagel Ltd	In-country Log./Warehousing Services	127,334		
Navtej Bains & Harmail Singh Bains	Real Estate Services	138,000		
Net Health Ltd	Bednets/Insecticides			225,770
Tanzania Printers Ltd	IT/Office Supplies, Printing	297,362		
Tanzania Printing Services	Education Supplies	304,769		
Travel Partner Ltd	IT/Office Supplies, Transport Supplies, Travel/Food/Lodging Services	116,890		
True Vision Production (T) Ltd	Comms./Design/Print. Services	166,614		
UNITED STATES				
10Power	Communication Equip., Facility Maint./Repair Services, Transport Supplies		641,235	
111-115 Castle Road, Llc	Real Estate Services			277,850
Accenture LLP	Business Admin. Services			450,00
Access Bio Inc	Medical Supplies/Equip.			785,57
Acquia Inc	Business Admin. Services, IT/Office Supplies			325,560
Ad-boutique Inc	Comms./Design/Print. Services			161,51
Alexander Wolf & Son	Construction Services			139,24
Alliance Sourcing Inc	Info./Comms. Tech. Services			240,983
American Institutes for Research	Research/Surv./Mon./Eval. Services		540,749	274,56
AT&T Corp	Info./Comms. Tech. Services			198,000
Atlantic Business Systems Inc	IT/Office Supplies		165,117	570,53
Ayala Consulting Corp	Research/Surv./Mon./Eval. Services		988,166	
Big Yellow Taxi	Comms./Design/Print. Services		13,500	157,032
Blue State Digital Inc	PR/Fund Raising Services			408,762
Boston Consulting Group Inc	Business Admin. Services			144,00

			Value (\$)
Supplier	Commodities/Services	Local Country to country	International
UNITED KINGDOM			
Addfield Environmental Systems Ltd	Local Tech. Work. for Prog. Execution, Medical Supplies/Equip.	47,522	690,792
Aegis Engineering Ltd	Staff Supplies		201,444
Agile Collective Ltd	Comms./Design/Print. Services		111,634
AJ Cope & Son Ltd	Water/Sanitation Supplies		131,127
Albany Associates International Ltd	Comms./Design/Print. Services, Local Tech. Work. for Prog. Execution	41,055	89,850
Avery Weigh-Tronix Ltd	Business Admin. Services, Nutrition Supplies		767,184
BBC Media Action	Comms./Design/Print. Services	1,972,497	
Butyl Products Ltd	Water/Sanitation Supplies		727,995
Caribou Digital (UK) Ltd	Research/Surv./Mon./Eval. Services		184,000
Catalyst IT Europe Ltd	Local Tech. Work. for Prog. Execution		148,560
CCB Fastmap Ltd	Research/Surv./Mon./Eval. Services		182,111
Centre for Int. Development & Training	Research/Surv./Mon./Eval. Services	307,686	
Communications for Development Ltd	Business Admin. Services, Local Tech. Work. for Prog. Execution	140,000	447,539
Consider Solutions Ltd	Info./Comms. Tech. Services		986,089
Content & Code Ltd	Info./Comms. Tech. Services		206,798
Coram Children's Legal Centre Ltd	Research/Surv./Mon./Eval. Services	1,159,837	
Corporate Learning Solutions Plc	Business Admin. Services, Local Tech. Work. for Prog. Execution		895,845
Cromwell Tools Ltd	Business Admin. Services, Clothing/Footwear, Education Supplies, IT/Office Supplies, Staff Supplies, Water/Sanitation Supplies	50,649	137,515
DAI Europe Ltd	Research/Surv./Mon./Eval. Services	335,308	
Delagua Water Testing Ltd	Water/Sanitation Supplies		244,805
Development Pathways Ltd	Comms./Design/Print. Services, Local Tech. Work. for Prog. Execution, Research/Surv./Mon./Eval. Services	1,225,991	
Diagnostics for the Real World (Europe) Ltd	Medical Supplies/Equip.		319,097
Dulas Ltd	Cold Chain Equip.		1,285,376
Durbin Plc	Medical Supplies/Equip., Pharmaceuticals		3,014,985
Evenproducts Ltd	Water/Sanitation Supplies		691,417
Fairey Industrial Ceramics Ltd	Water/Sanitation Supplies		271,378
Foster Refrigerator	Business Admin. Services, Cold Chain Equip.		480,988
Guy's & St Thomas' NHS Foundation	Local Tech. Work. for Prog. Execution		272,000
Harris Interactive Ltd	Research/Surv./Mon./Eval. Services		233,887
Hattersley Aladdin Ltd	Cold Chain Equip.		222,822
Hydrachem Ltd	Water/Sanitation Supplies		1,790,713
ICON4ED LTD	Business Admin. Services, Research/Surv./Mon./Eval. Services	113,100	
Imp2 Ltd	Business Admin. Services, Research/Surv./Mon./Eval. Services	200,300	
ImpactReady LIp	Research/Surv./Mon./Eval. Services		147,000
IOD PARC	Research/Surv./Mon./Eval. Services	161,157	
Itad Ltd	Research/Surv./Mon./Eval. Services	135,089	199,040
J&D Wilkie Ltd T/A Jack Ellis Body Prot.	Shelter/Field Equip., Staff Supplies		185,093
Jankel Armouring Ltd	Safety/Security Services, Transport Supplies	55,456	644,437
Liverpool School of Tropical Medicine	Research/Surv./Mon./Eval. Services	137,490	
Malaria Consortium	Research/Surv./Mon./Eval. Services		346,189
Marketing Data Consulting Ltd	PR/Fund Raising Services		140,644
Matter Solutions Ltd	Business Admin. Services, Local Tech. Work. for Prog. Execution		380,237
Media Measurement Ltd	Research/Surv./Mon./Eval. Services		517,190
Medreich Plc	Pharmaceuticals		1,392,344
Mike Colling & Co Ltd	Comms./Design/Print. Services		244,233
Mokoro Ltd	Business Admin. Services, Research/Surv./Mon./Eval. Services	407,032	
Montrose International LIp	Local Tech. Work. for Prog. Execution, Research/Surv./Mon./Eval. Services	1,139,842	
Moore Stephens Llp	Research/Surv./Mon./Eval. Services	883,290	1,664,659
Morningside Pharmaceuticals Ltd	Medical Supplies/Equip., Pharmaceuticals	000,200	2,297,957
Motherlode Media Ltd	Comms./Design/Print. Services		209,060

Supplier	Commodities/Services	Local Country to country	International
Boston University	Research/Surv./Mon./Eval. Services	422,847	
Caktus Consulting Group LLC	Business Admin. Services, Info./Comms. Tech. Services	12,000	314,150
Cisco Systems Inc	Info./Comms. Tech. Services		416,518
Citibank NA	Finance/Insur. Services		160,000
Collins Building Services Inc	Facility Maint./Repair Services		271,484
Community Systems Foundation	Business Admin. Services, Local Tech. Work. for Prog. Execution, Info./Comms. Tech. Services, Research/Surv./Mon./Eval. Services	155,798	899,397
Compunnel Software Group Inc	Info./Comms. Tech. Services		336,940
Corporation Service Co	Comms./Design/Print. Services		169,946
Dalberg Consulting US LLC	Local Tech. Work. for Prog. Execution		770,800
Development Gateway	Research/Surv./Mon./Eval. Services		467,955
Disease Control Technologies Llc	Bednets/Insecticides		2,687,180
Edesia	Nutrition Supplies		7,858,895
EEC USA	Water/Sanitation Services	257,044	
eKitabu II C	Business Admin. Services	47,500	90,000
Emerging Markets Communications LLC	Info./Comms. Tech. Services	1,943,745	832,782
Enterging Warkets communications LLC	Info./Comms. Tech. Services	1,040,740	326,310
	Research/Surv./Mon./Eval. Services	194,391	320,310
Family Health International			
Field Intelligence LLC	Info./Comms. Tech. Services	1,047,300	
Fitch Consulting LLC Forrest Solutions	Business Admin. Services, Local Tech. Work. for Prog. Execution Business Admin. Services, Local Tech. Work. for Prog. Execution, Info./Comms. Tech. Services	130,911	971,493
Commo W/solin star University		100.000	
George Washington University Gimmal LLC	Business Admin. Services Local Tech. Work. for Prog. Execution, Info./Comms. Tech. Services, IT/Office Supplies	100,000	276,92
Gizra Internet Solutions Ltd	Info./Comms. Tech. Services		157,04
Global Emergency Group LLC	Research/Surv/Mon/Eval. Services	196,860	137,04
		130,000	218,36
Global Health Media Project Ltd	Comms./Design/Print. Services		
Graphics Service Bureau Inc	Comms./Design/Print. Services		363,57
Harvard Business Publishing	Local Tech. Work. for Prog. Execution		193,13
Hewlett Packard	Business Admin. Services, Info./Comms. Tech. Services, IT/Office Supplies	400.000	4,530,926
IDEO.org	Research/Surv./Mon./Eval. Services	126,000	
iMMAP Inc	Research/Surv./Mon./Eval. Services	699,097	
immixTechnology Inc	Business Admin. Services, IT/Office Supplies		509,73
Innovapptive Inc	Info./Comms. Tech. Services		1,749,460
Integration Partners Corp	Business Admin. Services, Communication Equip., Info./Comms. Tech. Services, IT/Office Supplies	27,218	108,20
International Business Machines	IT/Office Supplies		189,676
International Food Policy Research Institute	Business Admin. Services, Research/Surv./Mon./Eval. Services	702,890	
International Solutions Group	Business Admin. Services, Research/Surv./Mon./Eval. Services	258,542	84,082
John Snow Inc	Research/Surv./Mon./Eval. Services	594,218	372,556
Johns Hopkins University	Research/Surv./Mon./Eval. Services		277,559
Kimetrica Llc	Business Admin. Services, Research/Surv./Mon./Eval. Services	612,966	89,700
Kind Inc	Research/Surv./Mon./Eval. Services	120,360	
Lexis Nexis	Research/Surv./Mon./Eval. Services		140,823
Lincoln Loop	Info./Comms. Tech. Services		114,480
Maestral International LLC	Comms./Design/Print. Services, Research/Surv./Mon./Eval. Services	1,041,176	
Mana Nutritive Aid Products Inc	Nutrition Supplies		7,465,583
Management & Dev. Consult. Inc	Research/Surv./Mon./Eval. Services	132,205	384,798
Management Sciences For Health	Business Admin. Services, Research/Surv./Mon./Eval. Services	114,223	
Manhattan Information Systems Inc	Communication Equip., IT/Office Supplies	,220	102,96
McCann Global Health	Research/Surv./Mon./Eval. Services		549,96
Merck & Co Inc	Vaccines/Biologicals		38,907,32
MetricStream Inc	Business Admin. Services		143,93

UNICEF Supply Annual Report 2017

Supplier	Commodities/Services
Microsoft Corp	Info./Comms. Tech. Services
Mirum Inc	Info./Comms. Tech. Services
Northern Lights Direct Ltd	PR/Fund Raising Services
Nyaruka	Info./Comms. Tech. Services
Ohio University	Research/Surv./Mon./Eval. Services
Omega World Travel	Travel/Food/Lodging Services
Oracle America Inc	Business Admin. Services, IT/Office Supplies
PCI Media Impact	Comms./Design/Print. Services, Info./Comms. Te Research/Surv./Mon./Eval. Services, Travel/Food
Pfizer Inc	Vaccines/Biologicals
Planson International Corp	Communication Equip., IT/Office Supplies, Printin
Population Media Center Inc	Comms./Design/Print. Services
Prime for Results International	Business Admin. Services
Procter & Gamble Co	Water/Sanitation Supplies
Promundo US	Business Admin. Services, Research/Surv./Mon./
Purpose Campaigns LLC	Comms./Design/Print. Services
Quark Software Inc	Business Admin. Services, Info./Comms. Tech. Se
Quoin Inc	Info./Comms. Tech. Services
Rain Barrel Communication LLC	Comms./Design/Print. Services
Regents of the University of California	Research/Surv./Mon./Eval. Services
Retractable Technologies Inc	Medical Supplies/Equip.
Robert Half International Inc	Local Tech. Work. for Prog. Execution
RTI International	Research/Surv./Mon./Eval. Services
SAP America Inc	Info./Comms. Tech. Services
Sei Holding Group Inc	Info./Comms. Tech. Services
ServiceNow Inc	Info./Comms. Tech. Services
SHI International Corp	Business Admin. Services, IT/Office Supplies
Silverman Facilitation & Learning Int.	Local Tech. Work. for Prog. Execution, Info./Comr
SKC Communication Products LLC	Communication Equip., IT/Office Supplies
Softerware Inc	PR/Fund Raising Services
Stratman LLC	Business Admin. Services
Sungard Availability Services LP	Info./Comms. Tech. Services
Sword Group	Info./Comms. Tech. Services
Symantec Corp	IT/Office Supplies
Synergy International Systems Inc	Info./Comms. Tech. Services
Techchange Inc	Business Admin. Services, Local Tech. Work. for
The DevSmart Group LLC	Business Admin. Services, Comms./Design/Print.
The Education & Diversity Foundation	Education Supplies, IT/Office Supplies
The University of N Carolina at Chapel Hill	Research/Surv./Mon./Eval. Services
Thoughtworks Inc	Business Admin. Services
Time Equities Inc	Facility Maint./Repair Services, Real Estate Serv
Tivix Inc	Info./Comms. Tech. Services
Trigyn Technologies Inc	Info./Comms. Tech. Services
Tulane University	Research/Surv./Mon./Eval. Services
United Nations Development Corp	Facility Maint./Repair Services, Real Estate Serv
United Nations Development Programme	Safety/Security Services
United Nations Global Service Centre	Transport Supplies
VillageReach	Research/Surv./Mon./Eval. Services
Water Missions International	Construction Services
Weber Shandwick	Comms./Design/Print. Services
Wisconsin Aluminum Foundry Co Inc	Medical Supplies/Equip.
URUGUAY	
	PR/Fund Paising Services
Sociedad Responsabilidad Ltda	PR/Fund Raising Services

			Value (\$
	Local	Country to country	International
			4,077,766
			1,583,863
			1,050,000
	15,611	897,521	37,250
			241,163
			397,057
			322,006
Fech. Services, od/Lodging Services		228,860	627,312
			235,456,048
ing, Transport Supplies		98,629	2,056,199
		107,000	
		135,593	
			979,346
n./Eval. Services		460,144	
			1,358,260
Services			173,568
		20,000	377,878
		200,552	291,504
		115,230	201,004
		110,200	5,846,144
		140 700	226,503
		143,720	140,610
			11,426,764
			250,050
			1,229,707
			293,860
nms. Tech. Services			106,175
			123,073
		423,890	20,000
		388,780	407,722
			1,237,427
			1,717,828
			194,023
		233,144	
r Prog. Execution			160,000
t. Services		106,673	
		1,030,000	
			154,163
			134,840
vices			2,657,982
			1,428,721
			261,992
		1,499,341	
vices			9,321,945
		266,344	
			1,142,688
		463,116	
		719,796	
		,,,,,,,,,,,,,,,,,,,,,,,,,,,,,,,,,,,	245,690
			1,120,933
			1,120,000

96 ANNEX 2

Yemen Supplying & Dist. of Medicines

UNICEF Supply Annual Report 2017

109,920

Supplier	Commodities/Services	Local	Country to country	International
Synapsis SA	PR/Fund Raising Services	182,802	to country	
Teomac SA	PR/Fund Raising Services	375,240		
UES SA	PR/Fund Raising Services	110,585		
UZBEKISTAN		110,000		
DGP Research & Consulting Co Ltd	Travel/Food/Lodging Services	101,010		
Megamax Travel LLC	Travel/Food/Lodging Services	164,410		
Mercury Service Events & Travel	Travel/Food/Lodging Services	143,187		
Omega Alfa Shans Ltd	Travel/Food/Lodging Services	275,744		
Technical Diesel Motors LLC	Transport Supplies	114,400		
YEMEN		,		
AI Etehad for Advertising & Market	Clothing/Footwear, Education Supplies, IT/Office Supplies, Printing	197,767		
Al-Adel for General Trading	Education Supplies, Other Goods, Water/Sanitation Supplies	6,569,253		
Al-Amal Microfinance Bank	Finance/Insur. Services	-,,	191,822,407	
Al-Ameen Office for Real Estate	Construction Services	386,978		
Al-Athwari Contracting Center	Construction Services	446,674		
Al-Awadhi Furniture & General Service	Education Supplies, Other Goods, Shelter/Field Equip.,	8,527,365		
	Water/Sanitation Supplies	0,027,000		
AI-Fakhry for General Trading & Agencies	Education Supplies, Water/Sanitation Supplies	1,129,328		
Ali Ali Shaea Ziad Corp	Construction Services	128,010		
Alnada Center for General Service	Fuel/Lubricants, In-country Log./Warehousing Services	719,181		
Alnebras Printing Press	Printing	117,340		
Al-Sayaghi Printing Press	Clothing/Footwear, Printing	149,174		
Apex Consulting	Finance/Insur. Services	4,071,347		
Asharq Masaood International	Business Admin. Services, Communication Equip., IT/Office Supplies, Other Goods	224,153		
Automotive & Machinery Trading Center	Transport Supplies	124,000		
Awlad Abuhassan Co	In-country Log./Warehousing Services	543,739		
Bilal Al-Hubaishi for Trading & Agencies	Education Supplies, Other Goods, Shelter/Field Equip., Water/Sanitation Supplies	7,848,202		
Dotnotion	Research/Surv./Mon./Eval. Services	200,000		
Eco Systems	In-country Log./Warehousing Services, Water/Sanitation Supplies	232,718		
Five Star Logistics Co Ltd	In-country Log./Warehousing Services	275,142		
Gamal Transportation Services	In-country Log./Warehousing Services	192,788		
Masters for Health & Safety Service	Local Tech. Work. for Prog. Execution	485,980		
Nohammad Ali Zeyad Office	Construction Services	160,366		
Mohammed Ahmed Saad Amran Co	Construction Services	152,333		
Moore Stephens Yemen	Research/Surv./Mon./Eval. Services	1,226,323		
Multaka Al-Karat for Marketing	Clothing/Footwear, Medical Supplies/Equip., Water/Sanitation Supplies	1,877,569		
Nabil Alarami Contracting Corp	Construction Services	109,678		
PC Sana'a Co	IT/Office Supplies	350,815		
Print Art	Clothing/Footwear, Identification/Signage, Printing	293,903		
Prodigy Systems	Finance/Insur. Services, Local Tech. Work. for Prog. Execution, Research/Surv/Mon/Eval. Services	2,293,832		
Right Media for Trading	Printing	152,922		
Roto Tank	In-country Log./Warehousing Services, Water/Sanitation Supplies	492,720		
Saba'a Gas One Corp	In-country Log./Warehousing Services	424,704		
Sharaf Aldeen for Contracting Office	Construction Services	106,232		
Stallion Security & Safety Services	Safety/Security Services	1,038,846		
Tarsheed For General Services	IT/Office Supplies	323,670		
Teleyemen	Communication Equip., Info./Comms. Tech. Services	679,648		
Universal Yemen for Log. Support & Const. Ltd	Construction Services	110,713		
Worldlink International	Fuel/Lubricants, In-country Log./Warehousing Services	1,977,449		
Yemen Armored Security & Safety	Communication Equip., Safety/Security Services	1,839,825		
		.,000,020		

Identification/Signage, Medical Supplies/Equip., Shelter/Field Equip.

UNICEF Supply Annual Report 2017

				Value (\$)
Supplier	Commodities/Services	Local	Country to country	International
Yempac Cargo Co	In-country Log./Warehousing Services	100,000		
ZAMBIA				
A+ Urban Technics Ltd	Construction Services	547,551		
Africonnect Zambia Ltd	Info./Comms. Tech. Services	225,681		
Bebrin Investments Ltd	Construction Services	389,556		
Camland Construction Ltd	Construction Services	107,930		
China Gansu Engineering Corp Ltd	Construction Services, Water/Sanitation Services	185,871		
Genius Construction Services Ltd	Construction Services	399,250		
Geotech Drilling Ltd	Water/Sanitation Services	125,124		
Kampe Investments Ltd	Construction Services	185,018		
Melcome Marketing & Distributors	Clothing/Footwear, Education Supplies, IT/Office Supplies, Water/Sanitation Supplies	150,650		
PKF Zambia	Research/Surv./Mon./Eval. Services	100,589		
Priluc Industrial Supplier Ltd	Construction Services	396,075		
Proprint Ltd	Business Admin. Services, Comms./Design/Print. Services, Printing	280,181		
Zambezi Drilling & Exploration Ltd	Water/Sanitation Services	105,572		
ZIMBABWE				
Blue Gold Drilling	Water/Sanitation Services	345,476		
China JX International Engineering	Water/Sanitation Services	182,006		
Chisipite Drilling	Water/Sanitation Services	207,535		
Colleage Press Publishers	Printing	806,050		
Conduit Investments Pvt Ltd	Water/Sanitation Services	478,074		
Crown Agents Zimbabwe	Finance/Insur. Services	4,833,174		
DDNS Security Operations Pvt Ltd	Finance/Insur. Services	9,140,886		
Deloitte Advisory Services Pvt Ltd	Research/Surv./Mon./Eval. Services	281,016		
Directory Publishers	Printing	654,788		
Econet Wireless	Finance/Insur. Services	998,833		
Ernst & Young	Research/Surv./Mon./Eval. Services	233,642		
First Pack Marketing Pvt Ltd	Communication Equip., IT/Office Supplies	225,250		
Groundwater Development Consultants	Research/Surv./Mon./Eval. Services	257,060		
Kingsport Investments Pvt Ltd	Clothing/Footwear, Education Supplies, Identification/Signage, Printing	277,886		
Ort Enterprises Pvt Ltd	Printing	187,698		
Priority Projects Consultancy	Printing	501,154		
Roll Out Ads Pvt Ltd	Research/Surv./Mon./Eval. Services	198,204		
United Refineries Ltd	Water/Sanitation Supplies	107,410		
V&W Engineering	Water/Sanitation Supplies	798,539		
Van Der Berg Facilities Management	Construction Services, In-country Log./Warehousing Services	309,267		
Waverley Plastics Pvt Ltd	Water/Sanitation Supplies	254,197		
Willowvale Motor Industries	Real Estate Services	136,548		
Zuva Petroleum Pvt Ltd	Fuel/Lubricants	195,734		

ANNEX 2 97

Annex 3a

Destination countries/areas for UNICEF procured commodities, aggregating local, country to country and international procurement

Country/area	Value (\$)	Country/area	Value (\$)
Afghanistan	73,622,079	Equatorial Guinea	734,301
Albania	2,833,073	Eritrea	3,853,980
Algeria	538,764	Ethiopia	139,312,917
Angola	34,503,765	Fiji	1,380,604
Antigua and Barbuda	12,914	Gabon	614,798
Argentina	951,311	Gambia (the)	3,617,585
Armenia	3,116,700	Georgia	2,682,690
Azerbaijan	3,824,835	Ghana	28,377,655
Bangladesh	94,585,019	Greece	122,705
Barbados (Area Office Location)	301,131	Guatemala	149,995
Belarus	148,873	Guinea	7,435,800
Belize	68,175	Guinea-Bissau	4,356,122
Benin	9,816,038	Guyana	274,545
Bhutan	605,070	Haiti	6,323,042
Bolivia (Plurinational State of)	2,795,412	Honduras	2,247,675
Bosnia and Herzegovina	163,961	India	27,124,056
Botswana	144,467	Indonesia	735,246
Brazil	5,244,539	Iran (Islamic Republic of)	1,449,996
Bulgaria	19,740	Iraq	35,767,309
Burkina Faso	28,273,660	Italy (HQ Location)	956,241
Burundi	17,755,636	Jamaica	94,243
Cabo Verde	212,090	Jordan	15,150,753
Cambodia	15,716,800	Kazakhstan	1,601,750
Cameroon	21,929,292	Kenya	52,193,423
Central African Republic (the)	8,471,468	Kiribati	215,168
Chad	22,522,814	Kosovo	471,114
Chile	415,999	Kyrgyzstan	4,841,478
China	1,048,730	Lao People's Democratic Republic (the)	3,981,903
Colombia	567,353	Lebanon	24,009,977
Comoros (the)	481,500	Lesotho	1,452,977
Congo (the)	2,678,634	Liberia	7,475,565
Costa Rica	46,553	Libya	2,554,730
Côte d'Ivoire	38,112,953	Madagascar	29,403,433
Croatia	350,636	Malawi	24,767,833
Cuba	5,326,981	Malaysia	65,816
Democratic People's Republic of Korea (the)	23,356,869	Maldives	251,581
Democratic Republic of the Congo (the)	108,764,017	Mali	35,715,315
Denmark (HQ Location)	371,377	Marshall Islands (the)	94,834
Djibouti	5,906,635	Mauritania	5,805,311
Dominica	370,056	Mauritius	20,160
Dominican Republic (the)	67,138	Mexico	643,924
Ecuador	368,780	Micronesia (Federated States of)	5,516
Egypt	8,985,468	Mongolia	1,324,352
El Salvador	300,390	Montenegro	43,096

Country/area	Value (\$)	Country/area	Value (
Могоссо	7,129,260	Turkey	19,295,11
Mozambique	37,371,747	Turkmenistan	6,516,3
Myanmar	31,405,861	Uganda	40,515,1
Vamibia	1,137,844	Ukraine	40,144,5
Nepal	13,547,824	United Republic of Tanzania (the)	50,592,5
New Caledonia	4,200	United States (HQ Location)	6,122,2
Nicaragua	1,606,703	Uruguay	110,7
Niger (the)	45,351,502	Uzbekistan	17,689,5
Nigeria	278,007,083	Vanuatu	355,4
Oman (Area Office Location)	154,423	Venezuela (Bolivarian Republic of)	1,171,2
Pakistan	180,212,052	Viet Nam	5,478,9
Panama	323,669	Yemen	117,348,7
Panama (HQ Location)	31,079	Zambia	19,910,7
Papua New Guinea	5,392,117	Zimbabwe	43,259,1
Paraguay	394,723		
Peru	9,605,941		
Philippines (the)	25,492,227		
Republic of Moldova (the)	1,584,178		
Romania	225,114		
Rwanda	16,370,634		
Saint Kitts and Nevis	1,663		
Samoa	40,665		
Sao Tome and Principe	994,644		
Senegal	21,908,251		
Serbia	516,430		
Seychelles	5,610		
Sierra Leone	22,296,336		
Solomon Islands	511,765		
Somalia	39,880,953		
South Africa	428,505		
South Sudan	39,096,339		
Sri Lanka	5,026,808		
State of Palestine	7,965,488		
Sudan (the)	56,152,069		
Suriname	223,598		
Swaziland	90,898		
Switzerland (HQ Location)	163,881		
Syrian Arab Republic (the)	60,122,000		
Tajikistan	6,904,866		
Thailand	557,009		
The former Yugoslav Republic of Macedonia	63,804		
Timor-Leste	1,894,009		
Togo	10,260,977		
Tunisia	315,364		

Annex 3b

UNICEF countries/areas where services were used, aggregating local, country to country and international procurement

Country/area	Value (\$)	Country/area	Value (\$)
Afghanistan	29,568,741	El Salvador	337,533
Albania	458,250	Equatorial Guinea	378,930
Algeria	1,054,906	Eritrea	993,083
Angola	5,062,001	Ethiopia	38,381,758
Antigua and Barbuda	106,089	Fiji	2,279,624
Argentina	9,895,000	Gabon	207,929
Armenia	354,537	Gambia (the)	389,107
Azerbaijan	228,416	Georgia	527,064
Bangladesh	9,410,447	Ghana	3,123,393
Barbados (Area Office Location)	352,580	Guatemala	781,009
Belarus	294,635	Guinea	4,847,832
Belgium (HQ Location)	49,937	Guinea-Bissau	2,796,745
Belize	187,329	Guyana	206,382
Benin	1,655,742	Haiti	3,907,108
Bhutan	143,207	Honduras	726,418
Bolivia (Plurinational State of)	1,220,503	Hungary (HQ Location)	1,478,020
Bosnia and Herzegovina	621,255	India	38,411,346
Botswana	478,022	Indonesia	3,530,285
Brazil	4,568,864	Iran (Islamic Republic of)	466,230
Bulgaria	453,356	Iraq	22,570,102
Burkina Faso	5,436,339	Italy (HQ Location)	663,374
Burundi	5,071,740	Jamaica	239,392
Cabo Verde	20,095	Japan (HQ Location)	77,338
Cambodia	1,496,200	Jordan	63,334,056
Cameroon	5,214,921	Kazakhstan	758,157
Central African Republic (the)	3,468,142	Кепуа	7,833,109
Chad	12,810,474	Kiribati	20,183
Chile	1,575,716	Козоvо	13,161
China	4,993,760	Kyrgyzstan	714,177
Colombia	4,944,330	Lao People's Democratic Republic (the)	1,628,445
Comoros (the)	631,898	Lebanon	46,112,617
Congo (the)	592,206	Lesotho	2,682,463
Costa Rica	464,796	Liberia	7,467,236
Côte d'Ivoire	10,682,036	Libya	1,203,741
Croatia	595,442	Madagascar	9,857,337
Cuba	1,020,112	Malawi	10,651,810
Democratic People's Republic of Korea (the)	914,093	Malaysia	3,792,497
Democratic Republic of the Congo (the)	31,351,043	Maldives	165,431
Denmark (HQ Location)	13,402,036	Mali	9,269,980
Djibouti	755,285	Marshall Islands (the)	9,184
Dominica	418,305	Mauritania	2,045,507
Dominican Republic (the)	296,847	Mexico	4,338,945
Ecuador	1,856,843	Micronesia (Federated States of)	9,777
Egypt	1,838,528	Mongolia	427,755

Country/area	Value (\$)	Country/area	Value (
Montenegro	319,806	Ukraine	8,294,08
Могоссо	745,975	United Republic of Tanzania (the)	4,902,9
Mozambique	6,460,905	United States (HQ Location)	70,987,7
Myanmar	9,819,666	Uruguay	1,491,2
Namibia	528,795	Uzbekistan	2,368,6
Vepal	9,715,184	Vanuatu	59,0
Nicaragua	533,631	Venezuela (Bolivarian Republic of)	333,5
Niger (the)	6,584,525	Viet Nam	816,9
Nigeria	35,273,264	Yemen	219,964,7
Oman (Area Office Location)	712,378	Zambia	5,626,2
Pakistan	82,413,925	Zimbabwe	20,995,9
Panama	1,548,962		
Papua New Guinea	1,509,654		
Paraguay	389,134		
Peru	2,484,682		
Philippines (the)	7,016,622		
Republic of Moldova (the)	515,143		
Romania	829,934		
Rwanda	3,103,646		
Sao Tome and Principe	262,609		
Saudi Arabia	210,722		
Senegal	3,211,436		
Serbia	775,175		
Sierra Leone	6,537,545		
Solomon Islands	89,421		
Somalia	29,620,795		
South Africa	1,525,408		
South Sudan	27,098,564		
Sri Lanka	627,101		
State of Palestine	6,024,898		
Sudan (the)	10,551,504		
Suriname	14,392		
Swaziland	472,178		
Switzerland (HQ Location)	13,044,455		
Syrian Arab Republic (the)	16,654,591		
Tajikistan	1,449,250		
Thailand	3,916,313		
The former Yugoslav Republic of Macedonia	236,526		
Timor-Leste	325,485		
Годо	1,541,210		
Tunisia	945,690		
Turkey	5,274,236		
Turkmenistan	258,642		
Uganda	5,339,578		

ANNEX 3b 101

Annex 4

Number of companies invited to bid by Supply Division for international procurement and responses received, by country/area

Argentina 4 3 Australia 11 22 Austria 16 11 Bangladesh 19 9 Belgium 45 19 Brazil 8 55 Bulgaria 1 1 Burndi 1 10 Cameroon 1 1 Canada 17 7 China 175 124 Colombia 1 0 Corpo (the) 1 0 Cyrus 16 11 Colombia 1 0 Cyrus 16 11 Caneta 5 5 Denmark 131 53 Egypt 1 0 Friance 59 32 Germany 128 44 Greece 8 5 India 36 17 India 38 1 Iraq 1	Country/area	Number of Invitees	Number of Responses
Austria1611Bangladesh199Belgium4519Brazil85Bulgaria11Burundi10Cameroon11Canada1777China175224Colombia11Cong (the)100Cypus1611Crechia555Denmark13153Egypt100Ethiopia10Finand1166France5932Germany128444Greece855India336175Indonesia208Iraq10Iraq10Iraq10Japan96Jordan31Kazakhstan10Latvia210Latvia211Lebanon14100Malagascar100Malaysia94Mexico211	Argentina	4	
Bangladesh199Belgium4519Brazil85Bulgaria11Burundi10Cameroon111Canada1777China175124Colombia11Congo (the)10Cyprus1611Czechia55Denmark13153Egypt10Ethiopia16France5932Germany12844Greece85India336175India336175India336175India336175India336175India336175India336175India336175India336175India336175India336175India336175India336175Israel228Jamica10Japan96Jordan31Karya2410Latvia21Latvia21Madagascar10Malaysia94Mexico21	Australia	11	2
Home Home	Austria	16	11
Barail85Bulgaria11Burundi10Cameroon11Canada177China175124Colombia11Congo (the)100Cyrus16111Czechia555Denmark13153Egypt100Finland116France5932Germany12844Greece85Hungary300India336175Indonesia208Iraq11Iraq10Japan96Jordan31Kazakhstan11Latvia21Latvia21Latvia21Madagascar10Malaysia94Mexico21Mexico21Mexico21Mexico21	Bangladesh	19	9
Bulgaria11Burundi10Cameroon11Canada177China175124Colombia11Congo (the)10Cyprus1611Czechia55Denmark13153Egypt10Edypt10Enland116France5932Germany12844Greece85Hungary30India336175Indonesia208Iraq11Iraq10Japan96Jordan31Kazakhstan11Latvia21Latvia21Madagascar10Malaysia94Mexico21Mexico21	Belgium	45	19
Burundi10Cameroon11Canada1777China175124Colombia11Congo (the)10Cyprus16111Czechia555Denmark13153Egypt10Ethiopia10France5932Germany12844Greece85Hungary30India336175Indonesia208Iraq11Italy6228Jamaica10Japan96Jordan31Kazakhstan11Italy2410Latvia2410Latvia2410Latvia10Madagascar10Malaysia94Mexico21Mexico21	Brazil	8	5
Cameroon11Canada177China175124Colombia11Congo (the)10Cyprus1611Czechia55Denmark13153Egypt10Ethiopia10France5932Germany12844Greece85Hungary30India336175Indonesia208Iraq11Iraq11Iraq10Japan96Jordan31Kazakhstan11Italy221Lebanon1410Latvia21Lebanon1400Madagascar10Malaysia94Mexico21Mexico21	Bulgaria	1	1
Canada177China175124Colombia11Congo (the)10Cypus1611Czechia55Denmark13153Egypt10Ethiopia10Finland116France5932Germany12844Greece85Hungary30India336175Indonesia208Iraq11Ireland103Japan96Jordan31Kazakhstan11Latvia21Latvia21Madagascar10Malaysia94Mexico21Malaysia94Mexico21	Burundi	1	0
China175124Colombia11Congo (the)10Cyprus1611Czechia55Denmark13153Egypt10Ethiopia10Finland116France5932Germany12844Greece85Hungary30India336175Indonesia208Iraq11Ireland103Japan96Jordan31Kazakhstan11Latvia21Latvia11Ludangascar10Madagascar94Mexico21Matayaia94Mexico21	Cameroon	1	1
Colombia11Congo (the)10Cypus1611Czechia55Denmark13153Egypt10Ethiopia10Finland116France5932Germany12844Greece85Hungary30India336175Indonesia208Iraq11Ireland103Israel22Italy6228Jamaica10Japan96Jordan31Kazakhstan11Latvia21Luxembourg1716Madagascar94Mexico21Mataysia94	Canada	17	7
Corpo (the)10Cyprus1611Czechia55Denmark13153Egypt10Ethiopia10Finland116France5932Germany12844Greece85Hungary30India336175Indonesia208Iran (Islamic Republic of)10Iraq11Iteland103Israel228Jamaica10Japan96Jordan31Kazakhstan11Lebanon1410Luxembourg1716Madagascar94Mexico21	China	175	124
Cyprus1611Czechia55Denmark13153Egypt10Ethiopia10Finland116France5932Germany12844Greece85Hungary30India336175Indonesia208Iraq11Ireland103Israel222Italy6228Jamaica11Izaktstan11Karakhstan11Latvia21Lebanon1410Luxembourg1716Madagascar94Mexico21Mexico21	Colombia	1	1
Czechia 5 Czechia 5 Denmark 131 Egypt 1 0 Edypta 1 0 Edypta 1 0 Edypta 1 0 France 59 32 Germany 128 444 Greece 8 5 Hungary 3 0 India 336 175 Indonesia 20 8 Iraq (Islamic Republic of) 1 0 Iraq 1 1 Ireland 10 3 Israel 2 2 Italy 62 28 Jamaica 1 0 Japan 9 6 Jordan 3 1 Kazakhstan 1 1 Lebanon 14 10 Luxembourg 17 16 Madagascar 1 0 <t< td=""><td>Congo (the)</td><td>1</td><td>0</td></t<>	Congo (the)	1	0
Denmark13153Egypt10Edypt10Ethiopia10Finland116France5932Germany12844Greece85Hungary30India336175Indonesia208Iran (Islamic Republic of)10Iraq11Ireland103Japan96Jordan31Kazakhstan11Italya221Lebanon1410Luxembourg1716Madagascar94Mexico21	Cyprus	16	11
Egypt 1 0 Ethiopia 1 0 Finland 11 6 France 59 32 Germany 128 44 Greece 8 5 Hungary 3 0 India 336 175 Indonesia 20 8 Iran (Islamic Republic of) 1 0 Iraq 1 1 Iral (Islamic Republic of) 1 0 Iraq 1 1 1 Iraq 1 0 3 Jamaica 10 3 1 Japan 9 6 2 Jordan 3 1 1 Kazakhstan 1 1 1 Lebanon 14 10 1 Luxembourg 17 16 1 Madagascar 1 0 3 Malaysia 9 4	Czechia	5	5
Ethiopia 1 0 Finland 11 6 France 59 32 Germany 128 44 Greece 8 5 Hungary 3 0 India 336 175 Indonesia 20 8 Iran (Islamic Republic of) 1 0 Iraq 1 1 Ireland 10 3 Israel 2 28 Jamaica 1 0 Japan 9 6 Jordan 3 1 Kazakhstan 1 1 Lebanon 14 10 Luxembourg 17 16 Madagascar 1 0 Malaysia 9 4	Denmark	131	53
Finland 11 6 France 59 32 Germany 128 44 Greece 8 5 Hungary 3 0 India 336 175 Indonesia 20 8 Iran (Islamic Republic of) 1 0 Iraq 1 1 Ireland 10 3 Israel 2 2 Italy 62 28 Jamaica 1 0 Japan 9 6 Jordan 3 1 Kazakhstan 1 1 Lebanon 14 10 Luxembourg 17 16 Madagascar 1 0 Malaysia 9 4	Egypt	1	0
France 59 32 Germany 128 44 Greece 8 5 Hungary 3 0 India 336 175 Indonesia 20 8 Iran (Islamic Republic of) 1 0 Iraq 1 1 Ireland 10 3 Israel 2 2 Italy 62 28 Jamaica 1 0 Japan 9 6 Jordan 3 1 Kazakhstan 1 1 Lebanon 14 10 Luxembourg 17 16 Madagascar 1 0 Malaysia 9 4	Ethiopia	1	0
Germany12844Greece85Hungary30India336175Indonesia208Iran (Islamic Republic of)10Iraq11Ireland103Israel228Jamaica10Jordan31Kazakhstan11Latvia21Lebanon1410Luxembourg1716Madagascar94Mexico21Mexico21	Finland	11	6
Greece 8 5 Hungary 3 0 India 336 175 Indonesia 20 8 Iran (Islamic Republic of) 1 0 Iraq 1 1 Ireland 10 3 Israel 2 28 Jamaica 1 0 Japan 9 6 Jordan 3 1 Kazakhstan 1 1 Lebanon 14 10 Luxembourg 17 16 Madagascar 1 0 Malaysia 9 4	France	59	32
Hungary30India336175Indonesia208Iran (Islamic Republic of)10Iraq11Ireland103Israel228Jamaica10Japan96Jordan31Kazakhstan11Lebanon1410Luxembourg1716Madagascar94Mexico21Mexico21	Germany	128	44
India 336 175 Indonesia 20 8 Iran (Islamic Republic of) 1 0 Iraq 1 1 Ireland 10 3 Israel 2 2 Italy 62 28 Jamaica 1 0 Japan 9 6 Jordan 3 1 Kazakhstan 1 1 Lebanon 14 10 Luxembourg 17 16 Madagascar 1 0 Malaysia 9 4	Greece	8	5
Indonesia 20 8 Iran (Islamic Republic of) 1 0 Iraq 1 1 Iraq 1 1 Ireland 10 3 Israel 2 2 Italy 62 28 Jamaica 1 0 Japan 9 6 Jordan 3 1 Kazakhstan 1 1 Latvia 2 1 Lebanon 14 10 Luxembourg 17 16 Madagascar 1 0 Malaysia 9 4	Hungary	3	0
Iran (Islamic Republic of) 1 0 Iraq 1 1 Ireland 10 3 Israel 2 2 Ialy 62 28 Jamaica 1 0 Japan 9 6 Jordan 3 1 Kazakhstan 1 1 Lebanon 14 10 Luxembourg 17 16 Madagascar 1 0 Malaysia 9 4 Mexico 2 1	India	336	175
raq 1 1 reland 10 3 srael 2 2 taly 62 28 Jamaica 1 0 Japan 9 6 Jordan 3 1 Kenya 24 10 Lebanon 14 10 Luxembourg 17 16 Madagascar 1 0 Malysia 9 4	ndonesia	20	8
neland 10 3 srael 2 2 taly 62 28 Jamaica 1 0 Japan 9 6 Jordan 3 1 Kazakhstan 1 1 Lebanon 24 10 Luxembourg 17 16 Madagascar 1 0 Malaysia 9 4	ran (Islamic Republic of)	1	0
Israel 2 2 Italy 62 28 Jamaica 1 0 Japan 9 6 Jordan 3 1 Kazakhstan 1 1 Latvia 2 1 Lebanon 14 10 Luxembourg 17 16 Madagascar 1 0 Mexico 2 1	Iraq	1	1
Italy6228Jamaica10Japan96Jordan31Kazakhstan11Kaya2410Latvia21Lebanon1410Luxembourg1716Madagascar10Malaysia94	Ireland	10	3
Jamaica 1 0 Japan 9 6 Jordan 3 1 Kazakhstan 1 1 Karya 24 10 Latvia 2 1 Lebanon 14 10 Luxembourg 17 16 Madagascar 1 0 Malaysia 9 4	Israel	2	2
Japan96Jordan31Kazakhstan11Kenya2410Latvia21Lebanon1410Luxembourg1716Madagascar10Malaysia94Mexico21	Italy	62	28
Jordan 3 1 Kazakhstan 1 1 Kenya 24 10 Latvia 2 1 Lebanon 14 10 Luxembourg 17 16 Madagascar 1 0 Malaysia 9 4	Jamaica	1	0
Kazakhstan 1 1 Karya 24 10 Latvia 2 1 Lebanon 14 10 Luxembourg 17 16 Madagascar 1 0 Malaysia 9 4 Mexico 2 1	Japan	9	6
Kenya 24 10 Latvia 2 1 Lebanon 14 10 Luxembourg 17 16 Madagascar 1 0 Malaysia 9 4	Jordan	3	1
Latvia 2 1 Lebanon 14 10 Luxembourg 17 16 Madagascar 1 0 Malaysia 9 4 Mexico 2 1	Kazakhstan	1	1
Lebanon 14 10 Luxembourg 17 16 Madagascar 1 0 Malaysia 9 4 Mexico 2 1	Kenya	24	10
Luxembourg1716Madagascar10Malaysia94Mexico21	Latvia	2	1
Madagascar10Malaysia94Mexico21	Lebanon	14	10
Malaysia94Mexico21	Luxembourg	17	16
Mexico 2 1	Madagascar	1	0
	Malaysia	9	4
Monaco 1 1	Mexico	2	1
	Monaco	1	1

Nepal 2 2 Netherlands (the) 66 24 Nigeria 5 3 Norway 10 55 Oman 1 00 Pakistan 46 28 Peru 1 00 Philippines (the) 3 33 Poland 2 1 Portugal 5 00 Qatar 1 00 Republic of Korea (the) 16 10 Romania 2 00 Russian Federation (the) 6 22 Saudi Arabia 1 00 Serbia 1 0 Serbia 1 0 Serbia 1 0 Souti Arabia 2 0 Shorakia 2 0 Souti Arabia 1 0 Serbia 1 0 Souti Africa 8 4 South Africa 8 9 <	Country/area	Number of Invitees	Number of Responses																																																																																																																																												
Netherlands (the) 66 24 Nigeria 5 3 Norway 10 5 Oman 1 0 Pakistan 46 28 Peru 1 0 Philippines (the) 3 3 Poland 2 1 Portugal 5 0 Qatar 1 0 Republic of Korea (the) 16 10 Romania 2 0 Russian Federation (the) 6 22 Saudi Arabia 1 0 Serbia 1 0 Serbia 1 1 Singapore 3 2 Slovakia 2 0 Shitzerland 16 9 Spain 27 20 Svitzerland 16 9 Thailand 5 3 Urane 1 10 Urane 1 10 <tr <="" td=""><td>Myanmar</td><td>2</td><td>2</td></tr> <tr><td>Nigeria 5 3 Norway 10 55 Oman 1 00 Pakistan 46 28 Peru 1 00 Philippines (the) 3 33 Poland 2 1 Portugal 5 00 Qatar 1 00 Republic of Korea (the) 16 10 Romania 2 00 Russian Federation (the) 6 22 Saudi Arabia 1 00 Serbia 1 01 Serbia 1 01 Singapore 3 22 Slovakia 2 00 Slovakia 2 00</td><td>Nepal</td><td>2</td><td>2</td></tr> <tr><td>Norway 10 5 Oman 1 00 Pakistan 46 28 Peru 1 00 Philippines (the) 3 33 Poland 2 1 Portugal 5 00 Qatar 1 00 Republic of Korea (the) 16 100 Romania 2 00 Russian Federation (the) 6 22 Saudi Arabia 1 00 Senegal 1 1 0 Senegal 1 1 0 Senegal 1 1 0 Senegal 1 1 0 Senegal 1 1 1 Singapore 3 2 0 Slovakia 2 0 0 South Africa 18 9 9 Spain 27 20 2 Switzerland 16 9 <td< td=""><td>Netherlands (the)</td><td>66</td><td>24</td></td<></td></tr> <tr><td>Oman 1 0 Pakistan 46 28 Peru 1 0 Philippines (the) 3 3 Poland 2 1 Portugal 5 00 Otatar 1 00 Republic of Korea (the) 16 100 Romania 2 0 Russian Federation (the) 6 2 Saudi Arabia 1 0 Seregal 1 1 Seregal 1 1 Singapore 3 2 Slovakia 2 0 South Africa 18 9 Spain 27 20 Sri Lanka 2 2 Sweden 34 17 Switzerland 16 9 Thailand 5 3 Turkey 21 10 Uganda 2 1 United Kingdom 167 89</td><td>Nigeria</td><td>5</td><td>3</td></tr> <tr><td>Pakistan 46 28 Peru 1 0 Philippines (the) 3 3 Poland 2 1 Portugal 5 0 Qatar 1 0 Republic of Korea (the) 16 10 Romania 2 0 Russian Federation (the) 6 2 Saudi Arabia 1 0 Seregal 1 1 Serbia 1 0 Seychelles 1 1 Singapore 3 2 Slovenia 8 4 South Africa 18 9 Spain 27 20 Sri Lanka 2 2 Sweden 34 17 Switzerland 16 9 Thailand 5 3 Turkey 21 10 Uganda 2 1 United Arab Emirates (the) 28 19<td>Norway</td><td>10</td><td>5</td></td></tr> <tr><td>Peru 1 0 Peru 1 0 Philippines (the) 3 3 Poland 2 1 Portugal 5 0 Qatar 1 0 Republic of Korea (the) 16 10 Romania 2 0 Russian Federation (the) 6 2 Saudi Arabia 1 0 Senegal 1 1 Senegal 1 1 Senegal 1 1 Singapore 3 2 Slovakia 2 0 South Africa 18 9 Spain 27 20 Sri Lanka 2 2 Sweden 34 17 Switzerland 16 9 Thailand 5 3 Turkey 21 10 Uganda 2 1 United Kingdom 167 89 <t< td=""><td>Oman</td><td>1</td><td>0</td></t<></td></tr> <tr><td>Philippines (the) 3 3 Philippines (the) 3 3 Poland 2 1 Portugal 5 0 Qatar 1 0 Republic of Korea (the) 16 10 Romania 2 0 Russian Federation (the) 6 2 Saudi Arabia 1 0 Senegal 1 1 Senegal 1 1 Senegal 1 1 Storkia 2 0 Sevehelles 1 1 Singapore 3 2 Slovenia 8 4 South Africa 18 9 Spain 27 20 Sri Lanka 2 2 Sweden 34 17 Switzerland 16 9 Thailand 5 3 Turkey 21 10 Uganda 2 1 United Kingdom 167 89 United Kingdom</td><td>Pakistan</td><td>46</td><td>28</td></tr> <tr><td>Poland 2 1 Portugal 5 0 Qatar 1 0 Republic of Korea (the) 16 10 Romania 2 0 Russian Federation (the) 6 2 Saudi Arabia 1 0 Senegal 1 1 Serbia 1 0 Seychelles 1 1 Singapore 3 2 Slovenia 8 4 South Africa 18 9 Spain 27 20 Sri Lanka 2 2 Sweden 34 17 Switzerland 16 9 Thailand 5 3 Ukraine 1 1 United Kingdom 167 89 United States 72 44</td><td>Peru</td><td>1</td><td>0</td></tr> <tr><td>Portugal50Qatar10Republic of Korea (the)1610Romania20Russian Federation (the)62Saudi Arabia10Senegal11Serbia10Seychelles11Singapore32Slovakia20South Africa189Spain2720Sri Lanka22Switzerland169Thailand53Turkey2110Uganda21United Kingdom16789United States7244Viet Nam20</td><td>Philippines (the)</td><td>3</td><td>3</td></tr> <tr><td>Qatar 1 0 Republic of Korea (the) 16 10 Romania 2 0 Russian Federation (the) 6 2 Saudi Arabia 1 0 Senegal 1 1 Serbia 1 0 Seychelles 1 1 Singapore 3 2 Slovakia 2 0 South Africa 18 9 Spain 27 20 Sri Lanka 2 2 Sweden 34 17 Switzerland 16 9 Thailand 5 3 Turkey 21 10 Uganda 2 1 United Kingdom 167 89 United Kingdom 167 89 United States 72 44</td><td>Poland</td><td>2</td><td>1</td></tr> <tr><td>Republic of Korea (the) 16 10 Romania 2 0 Russian Federation (the) 6 2 Saudi Arabia 1 0 Senegal 1 1 Serbia 1 0 Seychelles 1 1 Singapore 3 2 Slovakia 2 0 South Africa 8 4 South Africa 18 9 Spain 27 20 Sri Lanka 2 2 Sweden 34 17 Switzerland 16 9 Thailand 5 3 Turkey 21 10 Uganda 2 1 United Kingdom 167 89 United Kingdom 167 89 United States 72 44</td><td>Portugal</td><td>5</td><td>0</td></tr> <tr><td>Romania 2 0 Russian Federation (the) 6 2 Saudi Arabia 1 0 Senegal 1 1 Serbia 1 0 Seychelles 1 1 Singapore 3 2 Slovakia 2 0 Slovakia 2 0 Slovenia 8 4 South Africa 18 9 Spain 27 20 Sri Lanka 2 2 Sweden 34 17 Switzerland 16 9 Thailand 5 3 Turkey 21 10 Uganda 2 1 United Kingdom 167 89 United Kingdom 167 89 United States 72 44</td><td>Qatar</td><td>1</td><td>0</td></tr> <tr><td>Russian Federation (the) 6 2 Saudi Arabia 1 0 Senegal 1 1 Serbia 1 0 Serbia 1 0 Serbia 1 1 Singapore 3 2 Slovakia 2 0 Slovenia 8 4 South Africa 18 9 Spain 27 20 Sri Lanka 2 2 Sweden 34 17 Switzerland 16 9 Thailand 5 3 Urkey 21 10 Uganda 2 1 United Kingdom 167 89 United Kingdom 167 89 United States 72 44 Viet Nam 2 0</td><td>Republic of Korea (the)</td><td>16</td><td>10</td></tr> <tr><td>Saudi Arabia 1 0 Senegal 1 1 Serbia 1 0 Seychelles 1 1 Singapore 3 2 Slovakia 2 0 Slovenia 8 4 South Africa 18 9 Spain 27 20 Sri Lanka 2 2 Sweden 34 17 Switzerland 16 9 Thailand 5 3 Uganda 2 1 United Kingdom 167 89 United States 72 44 Viet Nam 2 0</td><td>Romania</td><td>2</td><td>0</td></tr> <tr><td>Senegal 1 1 Serbia 1 0 Serbia 1 1 Singapore 3 2 Slovakia 2 0 Slovenia 8 4 South Africa 18 9 Spain 27 20 Sri Lanka 2 2 Sweden 34 17 Switzerland 16 9 Thailand 5 3 Turkey 21 10 Uganda 2 1 United Arab Emirates (the) 28 19 United Kingdom 167 89 United States 72 44 Viet Nam 2 0</td><td>Russian Federation (the)</td><td>6</td><td>2</td></tr> <tr><td>Serbia 1 0 Seychelles 1 1 Singapore 3 2 Slovakia 2 0 Slovakia 2 0 Slovenia 8 4 South Africa 18 9 Spain 27 20 Sri Lanka 2 2 Sweden 34 17 Switzerland 16 9 Thailand 5 3 Turkey 21 100 Uganda 2 1 United Arab Emirates (the) 28 19 United Kingdom 167 89 United States 72 44 Viet Nam 2 0</td><td>Saudi Arabia</td><td>1</td><td>0</td></tr> <tr><td>Seychelles 1 1 Singapore 3 2 Slovakia 2 0 Slovenia 8 4 South Africa 18 9 Spain 27 20 Sri Lanka 2 2 Sweden 34 17 Switzerland 16 9 Thailand 5 3 Turkey 21 10 Uganda 2 1 Ukraine 1 1 United Arab Emirates (the) 28 19 United Kingdom 167 89 United States 72 44 Viet Nam 2 0</td><td>Senegal</td><td>1</td><td>1</td></tr> <tr><td>Singapore 3 2 Slovakia 2 0 Slovenia 8 4 South Africa 18 9 Spain 27 20 Sri Lanka 2 2 Sweden 34 17 Switzerland 16 9 Thailand 5 3 Turkey 21 10 Uganda 2 1 United Arab Emirates (the) 28 19 United States 72 44 Viet Nam 2 0</td><td>Serbia</td><td>1</td><td>0</td></tr> <tr><td>Slovakia 2 0 Slovakia 8 4 South Africa 18 9 Spain 27 20 Sri Lanka 2 2 Sweden 34 17 Switzerland 16 9 Thailand 5 3 Turkey 21 10 Uganda 2 1 Ukraine 1 1 United Arab Emirates (the) 28 19 United States 72 44 Viet Nam 2 0</td><td>Seychelles</td><td>1</td><td>1</td></tr> <tr><td>Solution Solution Solution</td><td>Singapore</td><td>3</td><td>2</td></tr> <tr><td>South Africa 18 9 Spain 27 20 Sri Lanka 2 2 Sweden 34 17 Switzerland 16 9 Thailand 5 3 Turkey 21 100 Uganda 2 1 Ukraine 1 1 United Arab Emirates (the) 28 19 United States 72 44 Viet Nam 2 0</td><td>Slovakia</td><td>2</td><td>0</td></tr> <tr><td>Spain 27 20 Sri Lanka 2 2 Sweden 34 17 Switzerland 16 9 Thailand 5 3 Turkey 21 10 Uganda 2 1 Ukraine 1 1 United Arab Emirates (the) 28 19 United States 72 44 Viet Nam 2 0</td><td>Slovenia</td><td>8</td><td>4</td></tr> <tr><td>Sri Lanka 2 2 Svi Lanka 2 2 Sweden 34 17 Switzerland 16 9 Thailand 5 3 Turkey 21 10 Uganda 2 1 Ukraine 1 1 United Arab Emirates (the) 28 19 United States 72 44 Viet Nam 2 0</td><td>South Africa</td><td>18</td><td>9</td></tr> <tr><td>Sweden 34 17 Switzerland 16 9 Thailand 5 3 Turkey 21 10 Uganda 2 1 Ukraine 1 1 United Arab Emirates (the) 28 19 United Kingdom 167 89 United States 72 44 Viet Nam 2 0</td><td>Spain</td><td>27</td><td>20</td></tr> <tr><td>Switzerland169Thailand53Turkey2110Uganda21Ukraine11United Arab Emirates (the)2819United Kingdom16789United States7244Viet Nam20</td><td>Sri Lanka</td><td>2</td><td>2</td></tr> <tr><td>Thailand1313Thailand53Turkey2110Uganda21Ukraine11United Arab Emirates (the)2819United Kingdom16789United States7244Viet Nam20</td><td>Sweden</td><td>34</td><td>17</td></tr> <tr><td>Turkey 21 10 Uganda 2 1 Ukraine 1 1 United Arab Emirates (the) 28 19 United Kingdom 167 89 United States 72 44 Viet Nam 2 0</td><td>Switzerland</td><td>16</td><td>9</td></tr> <tr><td>Uganda 2 1 Ukraine 1 1 United Arab Emirates (the) 28 19 United Kingdom 167 89 United States 72 44 Viet Nam 2 0</td><td>Thailand</td><td>5</td><td>3</td></tr> <tr><td>Ukraine 1 1 United Arab Emirates (the) 28 19 United Kingdom 167 89 United States 72 44 Viet Nam 2 0</td><td>Turkey</td><td>21</td><td>10</td></tr> <tr><td>United Arab Emirates (the)2819United Kingdom16789United States7244Viet Nam20</td><td>Uganda</td><td>2</td><td>1</td></tr> <tr><td>United Kingdom 167 89 United States 72 44 Viet Nam 2 0</td><td>Ukraine</td><td>1</td><td>1</td></tr> <tr><td>United States 72 44 Viet Nam 2 0</td><td>United Arab Emirates (the)</td><td>28</td><td>19</td></tr> <tr><td>Viet Nam 2 0</td><td>United Kingdom</td><td>167</td><td>89</td></tr> <tr><td></td><td>United States</td><td>72</td><td>44</td></tr> <tr><td>Zimbabwe 1 0</td><td>Viet Nam</td><td>2</td><td>0</td></tr> <tr><td></td><td>Zimbabwe</td><td>1</td><td>0</td></tr>	Myanmar	2	2	Nigeria 5 3 Norway 10 55 Oman 1 00 Pakistan 46 28 Peru 1 00 Philippines (the) 3 33 Poland 2 1 Portugal 5 00 Qatar 1 00 Republic of Korea (the) 16 10 Romania 2 00 Russian Federation (the) 6 22 Saudi Arabia 1 00 Serbia 1 01 Serbia 1 01 Singapore 3 22 Slovakia 2 00 Slovakia 2 00	Nepal	2	2	Norway 10 5 Oman 1 00 Pakistan 46 28 Peru 1 00 Philippines (the) 3 33 Poland 2 1 Portugal 5 00 Qatar 1 00 Republic of Korea (the) 16 100 Romania 2 00 Russian Federation (the) 6 22 Saudi Arabia 1 00 Senegal 1 1 0 Senegal 1 1 0 Senegal 1 1 0 Senegal 1 1 0 Senegal 1 1 1 Singapore 3 2 0 Slovakia 2 0 0 South Africa 18 9 9 Spain 27 20 2 Switzerland 16 9 <td< td=""><td>Netherlands (the)</td><td>66</td><td>24</td></td<>	Netherlands (the)	66	24	Oman 1 0 Pakistan 46 28 Peru 1 0 Philippines (the) 3 3 Poland 2 1 Portugal 5 00 Otatar 1 00 Republic of Korea (the) 16 100 Romania 2 0 Russian Federation (the) 6 2 Saudi Arabia 1 0 Seregal 1 1 Seregal 1 1 Singapore 3 2 Slovakia 2 0 South Africa 18 9 Spain 27 20 Sri Lanka 2 2 Sweden 34 17 Switzerland 16 9 Thailand 5 3 Turkey 21 10 Uganda 2 1 United Kingdom 167 89	Nigeria	5	3	Pakistan 46 28 Peru 1 0 Philippines (the) 3 3 Poland 2 1 Portugal 5 0 Qatar 1 0 Republic of Korea (the) 16 10 Romania 2 0 Russian Federation (the) 6 2 Saudi Arabia 1 0 Seregal 1 1 Serbia 1 0 Seychelles 1 1 Singapore 3 2 Slovenia 8 4 South Africa 18 9 Spain 27 20 Sri Lanka 2 2 Sweden 34 17 Switzerland 16 9 Thailand 5 3 Turkey 21 10 Uganda 2 1 United Arab Emirates (the) 28 19 <td>Norway</td> <td>10</td> <td>5</td>	Norway	10	5	Peru 1 0 Peru 1 0 Philippines (the) 3 3 Poland 2 1 Portugal 5 0 Qatar 1 0 Republic of Korea (the) 16 10 Romania 2 0 Russian Federation (the) 6 2 Saudi Arabia 1 0 Senegal 1 1 Senegal 1 1 Senegal 1 1 Singapore 3 2 Slovakia 2 0 South Africa 18 9 Spain 27 20 Sri Lanka 2 2 Sweden 34 17 Switzerland 16 9 Thailand 5 3 Turkey 21 10 Uganda 2 1 United Kingdom 167 89 <t< td=""><td>Oman</td><td>1</td><td>0</td></t<>	Oman	1	0	Philippines (the) 3 3 Philippines (the) 3 3 Poland 2 1 Portugal 5 0 Qatar 1 0 Republic of Korea (the) 16 10 Romania 2 0 Russian Federation (the) 6 2 Saudi Arabia 1 0 Senegal 1 1 Senegal 1 1 Senegal 1 1 Storkia 2 0 Sevehelles 1 1 Singapore 3 2 Slovenia 8 4 South Africa 18 9 Spain 27 20 Sri Lanka 2 2 Sweden 34 17 Switzerland 16 9 Thailand 5 3 Turkey 21 10 Uganda 2 1 United Kingdom 167 89 United Kingdom	Pakistan	46	28	Poland 2 1 Portugal 5 0 Qatar 1 0 Republic of Korea (the) 16 10 Romania 2 0 Russian Federation (the) 6 2 Saudi Arabia 1 0 Senegal 1 1 Serbia 1 0 Seychelles 1 1 Singapore 3 2 Slovenia 8 4 South Africa 18 9 Spain 27 20 Sri Lanka 2 2 Sweden 34 17 Switzerland 16 9 Thailand 5 3 Ukraine 1 1 United Kingdom 167 89 United States 72 44	Peru	1	0	Portugal50Qatar10Republic of Korea (the)1610Romania20Russian Federation (the)62Saudi Arabia10Senegal11Serbia10Seychelles11Singapore32Slovakia20South Africa189Spain2720Sri Lanka22Switzerland169Thailand53Turkey2110Uganda21United Kingdom16789United States7244Viet Nam20	Philippines (the)	3	3	Qatar 1 0 Republic of Korea (the) 16 10 Romania 2 0 Russian Federation (the) 6 2 Saudi Arabia 1 0 Senegal 1 1 Serbia 1 0 Seychelles 1 1 Singapore 3 2 Slovakia 2 0 South Africa 18 9 Spain 27 20 Sri Lanka 2 2 Sweden 34 17 Switzerland 16 9 Thailand 5 3 Turkey 21 10 Uganda 2 1 United Kingdom 167 89 United Kingdom 167 89 United States 72 44	Poland	2	1	Republic of Korea (the) 16 10 Romania 2 0 Russian Federation (the) 6 2 Saudi Arabia 1 0 Senegal 1 1 Serbia 1 0 Seychelles 1 1 Singapore 3 2 Slovakia 2 0 South Africa 8 4 South Africa 18 9 Spain 27 20 Sri Lanka 2 2 Sweden 34 17 Switzerland 16 9 Thailand 5 3 Turkey 21 10 Uganda 2 1 United Kingdom 167 89 United Kingdom 167 89 United States 72 44	Portugal	5	0	Romania 2 0 Russian Federation (the) 6 2 Saudi Arabia 1 0 Senegal 1 1 Serbia 1 0 Seychelles 1 1 Singapore 3 2 Slovakia 2 0 Slovakia 2 0 Slovenia 8 4 South Africa 18 9 Spain 27 20 Sri Lanka 2 2 Sweden 34 17 Switzerland 16 9 Thailand 5 3 Turkey 21 10 Uganda 2 1 United Kingdom 167 89 United Kingdom 167 89 United States 72 44	Qatar	1	0	Russian Federation (the) 6 2 Saudi Arabia 1 0 Senegal 1 1 Serbia 1 0 Serbia 1 0 Serbia 1 1 Singapore 3 2 Slovakia 2 0 Slovenia 8 4 South Africa 18 9 Spain 27 20 Sri Lanka 2 2 Sweden 34 17 Switzerland 16 9 Thailand 5 3 Urkey 21 10 Uganda 2 1 United Kingdom 167 89 United Kingdom 167 89 United States 72 44 Viet Nam 2 0	Republic of Korea (the)	16	10	Saudi Arabia 1 0 Senegal 1 1 Serbia 1 0 Seychelles 1 1 Singapore 3 2 Slovakia 2 0 Slovenia 8 4 South Africa 18 9 Spain 27 20 Sri Lanka 2 2 Sweden 34 17 Switzerland 16 9 Thailand 5 3 Uganda 2 1 United Kingdom 167 89 United States 72 44 Viet Nam 2 0	Romania	2	0	Senegal 1 1 Serbia 1 0 Serbia 1 1 Singapore 3 2 Slovakia 2 0 Slovenia 8 4 South Africa 18 9 Spain 27 20 Sri Lanka 2 2 Sweden 34 17 Switzerland 16 9 Thailand 5 3 Turkey 21 10 Uganda 2 1 United Arab Emirates (the) 28 19 United Kingdom 167 89 United States 72 44 Viet Nam 2 0	Russian Federation (the)	6	2	Serbia 1 0 Seychelles 1 1 Singapore 3 2 Slovakia 2 0 Slovakia 2 0 Slovenia 8 4 South Africa 18 9 Spain 27 20 Sri Lanka 2 2 Sweden 34 17 Switzerland 16 9 Thailand 5 3 Turkey 21 100 Uganda 2 1 United Arab Emirates (the) 28 19 United Kingdom 167 89 United States 72 44 Viet Nam 2 0	Saudi Arabia	1	0	Seychelles 1 1 Singapore 3 2 Slovakia 2 0 Slovenia 8 4 South Africa 18 9 Spain 27 20 Sri Lanka 2 2 Sweden 34 17 Switzerland 16 9 Thailand 5 3 Turkey 21 10 Uganda 2 1 Ukraine 1 1 United Arab Emirates (the) 28 19 United Kingdom 167 89 United States 72 44 Viet Nam 2 0	Senegal	1	1	Singapore 3 2 Slovakia 2 0 Slovenia 8 4 South Africa 18 9 Spain 27 20 Sri Lanka 2 2 Sweden 34 17 Switzerland 16 9 Thailand 5 3 Turkey 21 10 Uganda 2 1 United Arab Emirates (the) 28 19 United States 72 44 Viet Nam 2 0	Serbia	1	0	Slovakia 2 0 Slovakia 8 4 South Africa 18 9 Spain 27 20 Sri Lanka 2 2 Sweden 34 17 Switzerland 16 9 Thailand 5 3 Turkey 21 10 Uganda 2 1 Ukraine 1 1 United Arab Emirates (the) 28 19 United States 72 44 Viet Nam 2 0	Seychelles	1	1	Solution Solution	Singapore	3	2	South Africa 18 9 Spain 27 20 Sri Lanka 2 2 Sweden 34 17 Switzerland 16 9 Thailand 5 3 Turkey 21 100 Uganda 2 1 Ukraine 1 1 United Arab Emirates (the) 28 19 United States 72 44 Viet Nam 2 0	Slovakia	2	0	Spain 27 20 Sri Lanka 2 2 Sweden 34 17 Switzerland 16 9 Thailand 5 3 Turkey 21 10 Uganda 2 1 Ukraine 1 1 United Arab Emirates (the) 28 19 United States 72 44 Viet Nam 2 0	Slovenia	8	4	Sri Lanka 2 2 Svi Lanka 2 2 Sweden 34 17 Switzerland 16 9 Thailand 5 3 Turkey 21 10 Uganda 2 1 Ukraine 1 1 United Arab Emirates (the) 28 19 United States 72 44 Viet Nam 2 0	South Africa	18	9	Sweden 34 17 Switzerland 16 9 Thailand 5 3 Turkey 21 10 Uganda 2 1 Ukraine 1 1 United Arab Emirates (the) 28 19 United Kingdom 167 89 United States 72 44 Viet Nam 2 0	Spain	27	20	Switzerland169Thailand53Turkey2110Uganda21Ukraine11United Arab Emirates (the)2819United Kingdom16789United States7244Viet Nam20	Sri Lanka	2	2	Thailand1313Thailand53Turkey2110Uganda21Ukraine11United Arab Emirates (the)2819United Kingdom16789United States7244Viet Nam20	Sweden	34	17	Turkey 21 10 Uganda 2 1 Ukraine 1 1 United Arab Emirates (the) 28 19 United Kingdom 167 89 United States 72 44 Viet Nam 2 0	Switzerland	16	9	Uganda 2 1 Ukraine 1 1 United Arab Emirates (the) 28 19 United Kingdom 167 89 United States 72 44 Viet Nam 2 0	Thailand	5	3	Ukraine 1 1 United Arab Emirates (the) 28 19 United Kingdom 167 89 United States 72 44 Viet Nam 2 0	Turkey	21	10	United Arab Emirates (the)2819United Kingdom16789United States7244Viet Nam20	Uganda	2	1	United Kingdom 167 89 United States 72 44 Viet Nam 2 0	Ukraine	1	1	United States 72 44 Viet Nam 2 0	United Arab Emirates (the)	28	19	Viet Nam 2 0	United Kingdom	167	89		United States	72	44	Zimbabwe 1 0	Viet Nam	2	0		Zimbabwe	1	0
Myanmar	2	2																																																																																																																																													
Nigeria 5 3 Norway 10 55 Oman 1 00 Pakistan 46 28 Peru 1 00 Philippines (the) 3 33 Poland 2 1 Portugal 5 00 Qatar 1 00 Republic of Korea (the) 16 10 Romania 2 00 Russian Federation (the) 6 22 Saudi Arabia 1 00 Serbia 1 01 Serbia 1 01 Singapore 3 22 Slovakia 2 00	Nepal	2	2																																																																																																																																												
Norway 10 5 Oman 1 00 Pakistan 46 28 Peru 1 00 Philippines (the) 3 33 Poland 2 1 Portugal 5 00 Qatar 1 00 Republic of Korea (the) 16 100 Romania 2 00 Russian Federation (the) 6 22 Saudi Arabia 1 00 Senegal 1 1 0 Senegal 1 1 0 Senegal 1 1 0 Senegal 1 1 0 Senegal 1 1 1 Singapore 3 2 0 Slovakia 2 0 0 South Africa 18 9 9 Spain 27 20 2 Switzerland 16 9 <td< td=""><td>Netherlands (the)</td><td>66</td><td>24</td></td<>	Netherlands (the)	66	24																																																																																																																																												
Oman 1 0 Pakistan 46 28 Peru 1 0 Philippines (the) 3 3 Poland 2 1 Portugal 5 00 Otatar 1 00 Republic of Korea (the) 16 100 Romania 2 0 Russian Federation (the) 6 2 Saudi Arabia 1 0 Seregal 1 1 Seregal 1 1 Singapore 3 2 Slovakia 2 0 South Africa 18 9 Spain 27 20 Sri Lanka 2 2 Sweden 34 17 Switzerland 16 9 Thailand 5 3 Turkey 21 10 Uganda 2 1 United Kingdom 167 89	Nigeria	5	3																																																																																																																																												
Pakistan 46 28 Peru 1 0 Philippines (the) 3 3 Poland 2 1 Portugal 5 0 Qatar 1 0 Republic of Korea (the) 16 10 Romania 2 0 Russian Federation (the) 6 2 Saudi Arabia 1 0 Seregal 1 1 Serbia 1 0 Seychelles 1 1 Singapore 3 2 Slovenia 8 4 South Africa 18 9 Spain 27 20 Sri Lanka 2 2 Sweden 34 17 Switzerland 16 9 Thailand 5 3 Turkey 21 10 Uganda 2 1 United Arab Emirates (the) 28 19 <td>Norway</td> <td>10</td> <td>5</td>	Norway	10	5																																																																																																																																												
Peru 1 0 Peru 1 0 Philippines (the) 3 3 Poland 2 1 Portugal 5 0 Qatar 1 0 Republic of Korea (the) 16 10 Romania 2 0 Russian Federation (the) 6 2 Saudi Arabia 1 0 Senegal 1 1 Senegal 1 1 Senegal 1 1 Singapore 3 2 Slovakia 2 0 South Africa 18 9 Spain 27 20 Sri Lanka 2 2 Sweden 34 17 Switzerland 16 9 Thailand 5 3 Turkey 21 10 Uganda 2 1 United Kingdom 167 89 <t< td=""><td>Oman</td><td>1</td><td>0</td></t<>	Oman	1	0																																																																																																																																												
Philippines (the) 3 3 Philippines (the) 3 3 Poland 2 1 Portugal 5 0 Qatar 1 0 Republic of Korea (the) 16 10 Romania 2 0 Russian Federation (the) 6 2 Saudi Arabia 1 0 Senegal 1 1 Senegal 1 1 Senegal 1 1 Storkia 2 0 Sevehelles 1 1 Singapore 3 2 Slovenia 8 4 South Africa 18 9 Spain 27 20 Sri Lanka 2 2 Sweden 34 17 Switzerland 16 9 Thailand 5 3 Turkey 21 10 Uganda 2 1 United Kingdom 167 89 United Kingdom	Pakistan	46	28																																																																																																																																												
Poland 2 1 Portugal 5 0 Qatar 1 0 Republic of Korea (the) 16 10 Romania 2 0 Russian Federation (the) 6 2 Saudi Arabia 1 0 Senegal 1 1 Serbia 1 0 Seychelles 1 1 Singapore 3 2 Slovenia 8 4 South Africa 18 9 Spain 27 20 Sri Lanka 2 2 Sweden 34 17 Switzerland 16 9 Thailand 5 3 Ukraine 1 1 United Kingdom 167 89 United States 72 44	Peru	1	0																																																																																																																																												
Portugal50Qatar10Republic of Korea (the)1610Romania20Russian Federation (the)62Saudi Arabia10Senegal11Serbia10Seychelles11Singapore32Slovakia20South Africa189Spain2720Sri Lanka22Switzerland169Thailand53Turkey2110Uganda21United Kingdom16789United States7244Viet Nam20	Philippines (the)	3	3																																																																																																																																												
Qatar 1 0 Republic of Korea (the) 16 10 Romania 2 0 Russian Federation (the) 6 2 Saudi Arabia 1 0 Senegal 1 1 Serbia 1 0 Seychelles 1 1 Singapore 3 2 Slovakia 2 0 South Africa 18 9 Spain 27 20 Sri Lanka 2 2 Sweden 34 17 Switzerland 16 9 Thailand 5 3 Turkey 21 10 Uganda 2 1 United Kingdom 167 89 United Kingdom 167 89 United States 72 44	Poland	2	1																																																																																																																																												
Republic of Korea (the) 16 10 Romania 2 0 Russian Federation (the) 6 2 Saudi Arabia 1 0 Senegal 1 1 Serbia 1 0 Seychelles 1 1 Singapore 3 2 Slovakia 2 0 South Africa 8 4 South Africa 18 9 Spain 27 20 Sri Lanka 2 2 Sweden 34 17 Switzerland 16 9 Thailand 5 3 Turkey 21 10 Uganda 2 1 United Kingdom 167 89 United Kingdom 167 89 United States 72 44	Portugal	5	0																																																																																																																																												
Romania 2 0 Russian Federation (the) 6 2 Saudi Arabia 1 0 Senegal 1 1 Serbia 1 0 Seychelles 1 1 Singapore 3 2 Slovakia 2 0 Slovakia 2 0 Slovenia 8 4 South Africa 18 9 Spain 27 20 Sri Lanka 2 2 Sweden 34 17 Switzerland 16 9 Thailand 5 3 Turkey 21 10 Uganda 2 1 United Kingdom 167 89 United Kingdom 167 89 United States 72 44	Qatar	1	0																																																																																																																																												
Russian Federation (the) 6 2 Saudi Arabia 1 0 Senegal 1 1 Serbia 1 0 Serbia 1 0 Serbia 1 1 Singapore 3 2 Slovakia 2 0 Slovenia 8 4 South Africa 18 9 Spain 27 20 Sri Lanka 2 2 Sweden 34 17 Switzerland 16 9 Thailand 5 3 Urkey 21 10 Uganda 2 1 United Kingdom 167 89 United Kingdom 167 89 United States 72 44 Viet Nam 2 0	Republic of Korea (the)	16	10																																																																																																																																												
Saudi Arabia 1 0 Senegal 1 1 Serbia 1 0 Seychelles 1 1 Singapore 3 2 Slovakia 2 0 Slovenia 8 4 South Africa 18 9 Spain 27 20 Sri Lanka 2 2 Sweden 34 17 Switzerland 16 9 Thailand 5 3 Uganda 2 1 United Kingdom 167 89 United States 72 44 Viet Nam 2 0	Romania	2	0																																																																																																																																												
Senegal 1 1 Serbia 1 0 Serbia 1 1 Singapore 3 2 Slovakia 2 0 Slovenia 8 4 South Africa 18 9 Spain 27 20 Sri Lanka 2 2 Sweden 34 17 Switzerland 16 9 Thailand 5 3 Turkey 21 10 Uganda 2 1 United Arab Emirates (the) 28 19 United Kingdom 167 89 United States 72 44 Viet Nam 2 0	Russian Federation (the)	6	2																																																																																																																																												
Serbia 1 0 Seychelles 1 1 Singapore 3 2 Slovakia 2 0 Slovakia 2 0 Slovenia 8 4 South Africa 18 9 Spain 27 20 Sri Lanka 2 2 Sweden 34 17 Switzerland 16 9 Thailand 5 3 Turkey 21 100 Uganda 2 1 United Arab Emirates (the) 28 19 United Kingdom 167 89 United States 72 44 Viet Nam 2 0	Saudi Arabia	1	0																																																																																																																																												
Seychelles 1 1 Singapore 3 2 Slovakia 2 0 Slovenia 8 4 South Africa 18 9 Spain 27 20 Sri Lanka 2 2 Sweden 34 17 Switzerland 16 9 Thailand 5 3 Turkey 21 10 Uganda 2 1 Ukraine 1 1 United Arab Emirates (the) 28 19 United Kingdom 167 89 United States 72 44 Viet Nam 2 0	Senegal	1	1																																																																																																																																												
Singapore 3 2 Slovakia 2 0 Slovenia 8 4 South Africa 18 9 Spain 27 20 Sri Lanka 2 2 Sweden 34 17 Switzerland 16 9 Thailand 5 3 Turkey 21 10 Uganda 2 1 United Arab Emirates (the) 28 19 United States 72 44 Viet Nam 2 0	Serbia	1	0																																																																																																																																												
Slovakia 2 0 Slovakia 8 4 South Africa 18 9 Spain 27 20 Sri Lanka 2 2 Sweden 34 17 Switzerland 16 9 Thailand 5 3 Turkey 21 10 Uganda 2 1 Ukraine 1 1 United Arab Emirates (the) 28 19 United States 72 44 Viet Nam 2 0	Seychelles	1	1																																																																																																																																												
Solution Solution	Singapore	3	2																																																																																																																																												
South Africa 18 9 Spain 27 20 Sri Lanka 2 2 Sweden 34 17 Switzerland 16 9 Thailand 5 3 Turkey 21 100 Uganda 2 1 Ukraine 1 1 United Arab Emirates (the) 28 19 United States 72 44 Viet Nam 2 0	Slovakia	2	0																																																																																																																																												
Spain 27 20 Sri Lanka 2 2 Sweden 34 17 Switzerland 16 9 Thailand 5 3 Turkey 21 10 Uganda 2 1 Ukraine 1 1 United Arab Emirates (the) 28 19 United States 72 44 Viet Nam 2 0	Slovenia	8	4																																																																																																																																												
Sri Lanka 2 2 Svi Lanka 2 2 Sweden 34 17 Switzerland 16 9 Thailand 5 3 Turkey 21 10 Uganda 2 1 Ukraine 1 1 United Arab Emirates (the) 28 19 United States 72 44 Viet Nam 2 0	South Africa	18	9																																																																																																																																												
Sweden 34 17 Switzerland 16 9 Thailand 5 3 Turkey 21 10 Uganda 2 1 Ukraine 1 1 United Arab Emirates (the) 28 19 United Kingdom 167 89 United States 72 44 Viet Nam 2 0	Spain	27	20																																																																																																																																												
Switzerland169Thailand53Turkey2110Uganda21Ukraine11United Arab Emirates (the)2819United Kingdom16789United States7244Viet Nam20	Sri Lanka	2	2																																																																																																																																												
Thailand1313Thailand53Turkey2110Uganda21Ukraine11United Arab Emirates (the)2819United Kingdom16789United States7244Viet Nam20	Sweden	34	17																																																																																																																																												
Turkey 21 10 Uganda 2 1 Ukraine 1 1 United Arab Emirates (the) 28 19 United Kingdom 167 89 United States 72 44 Viet Nam 2 0	Switzerland	16	9																																																																																																																																												
Uganda 2 1 Ukraine 1 1 United Arab Emirates (the) 28 19 United Kingdom 167 89 United States 72 44 Viet Nam 2 0	Thailand	5	3																																																																																																																																												
Ukraine 1 1 United Arab Emirates (the) 28 19 United Kingdom 167 89 United States 72 44 Viet Nam 2 0	Turkey	21	10																																																																																																																																												
United Arab Emirates (the)2819United Kingdom16789United States7244Viet Nam20	Uganda	2	1																																																																																																																																												
United Kingdom 167 89 United States 72 44 Viet Nam 2 0	Ukraine	1	1																																																																																																																																												
United States 72 44 Viet Nam 2 0	United Arab Emirates (the)	28	19																																																																																																																																												
Viet Nam 2 0	United Kingdom	167	89																																																																																																																																												
	United States	72	44																																																																																																																																												
Zimbabwe 1 0	Viet Nam	2	0																																																																																																																																												
	Zimbabwe	1	0																																																																																																																																												



Photo credits

Front cover: © UNICEF/UN0199393/Noorani Front inside cover: © UNICEF/UN0180293/Ward Pg 4: © UNICEF/UN0125865/Sharma Pg 5: © UNICEF/UN056317/Gilbertson VII Photo, © UNICEF/UN075716/Jacome Pg 6: © UNICEF/UN055929/Gilbertson VII Photo Pg 10: © UNICEF/UN0150919/Gilbertson VII Photo Pg 12: © UNICEF/UN058462/Kozalov Pg 13: © UNICEF/UN068344/Hatcher-Moore Pg 14: © UNICEF/UN077882/Llaurado Pg 15: © UNICEF/UN070241/Hatcher-Moore Pg 16: © UNICEF/UN0200239/Singh Pg 17: © UNICEF/Sorensen Pg 18: © UNICEF/UN048441/Pirozzi Pg 19: © UNICEF/UN1164611/Noorani Pg 20: © UNICEF/UN068825/Karimi Pg 21: © UNICEF/UN060193/Nybo Pg 23: © UNICEF/UN0146626/Schernbrucke, © UNICEF Burundi/2017/J.Haro Pg 24: © UNICEF/UN0143092/LeMoyne Pg 26: © UNICEF/UN038572/Naftalin Pg 27: © UNICEF/UN0127069/Moreno Gonzales Pg 29:© UNICEF/UN065753/AI-Issa Pg 31: © UNICEF/UN0141389/Sewunet Pg 32: © UNICEF/UN0127069/Moreno Gonzales Pg 23: © UNICEF/UN085753/AI-Issa Pg 31: © UNICEF/UN014389/Sewunet Pg 32: © UNICEF/UN065887/AIzekri Pg 33: © UNICEF/UN08247/Khuzaie Pg 38: © UNICEF/UN0127073/Moreno Gonzales, © UNICEF/UN069082/Noorani Pg 37: © UNICEF/IN08247/Khuzaie Pg 38: © UNICEF/IN0127073/Moreno Gonzales, © UNICEF/IN01074/Terdjman Pg 44: © UNICEF/Mistycki, © UNICEF/Alymbekova, © UNICEF/Asamoah Pg 43: © UNICEF/UN0174/Terdjman Pg 44: © UNICEF/UN0202717/Sanoubane Pg 53: © UNICEF/UN1198154/Sonoda Inside back cover: © UNICEF/UN0161145/Estey

Children pose for a photo outside a community based care centre in rural Blantyre, Malawi. The children receive a morning meal and learn to recite songs and poems in classes held by UNICEF-trained care givers

UNICEF Supply Division Oceanvej 10-12 2150 Nordhavn Copenhagen Denmark

Telephone: +(45) 45 33 55 00 Email: supply@unicef.org www.unicef.org/supply www.unicef.org/innovation

unicef 🚱 | for every child